

The Lesson of Trafalgar:

Superior strategy, innovative tactics, and bold leadership can prevail even over larger numbers and greater resources.

Nationwide Issues Survey

November 2021

info@trf-grp.com thetrafalgargroup.org f The Trafalgar Group

y @trafalgar_group

Partnered with:



Nationwide Survey





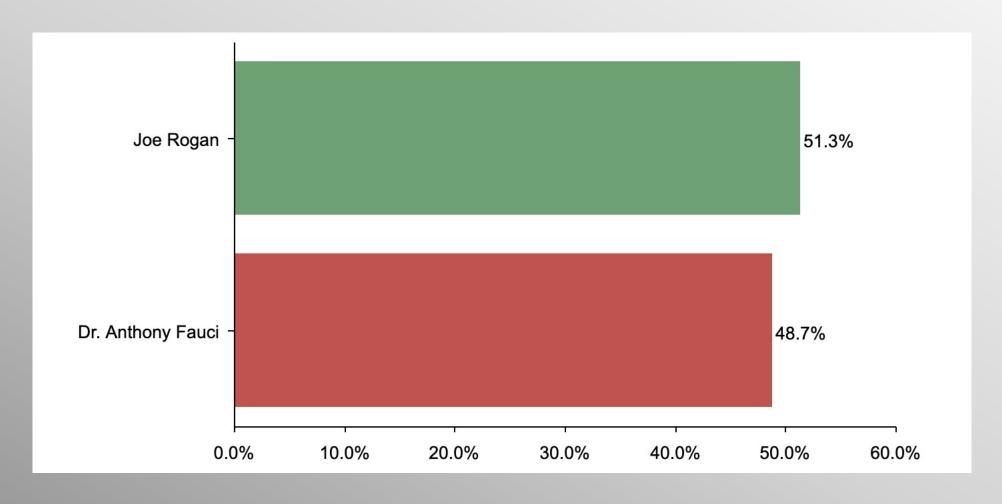
- Conducted 11/13/21 11/16/21
- 1092 Respondents
- Likely General Election Voters
- Response Rate: 1.46%
- Margin of Error: 2.97%
- Confidence: 95%
- Response Distribution: 50%
- Methodology: TheTrafalgarGroup.org/Polling-Methodology



Rogan/Fauci Thanksgiving



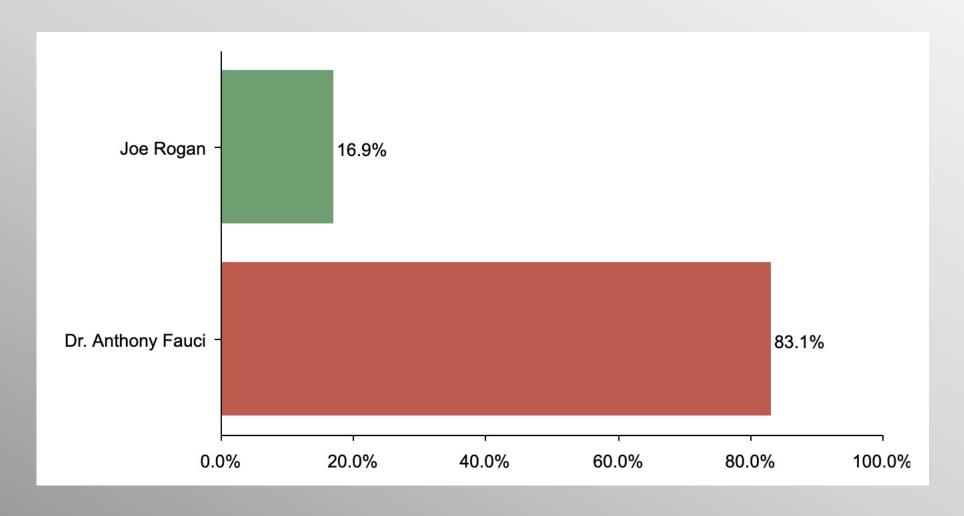




Rogan/Fauci Thanksgiving (Democrats)



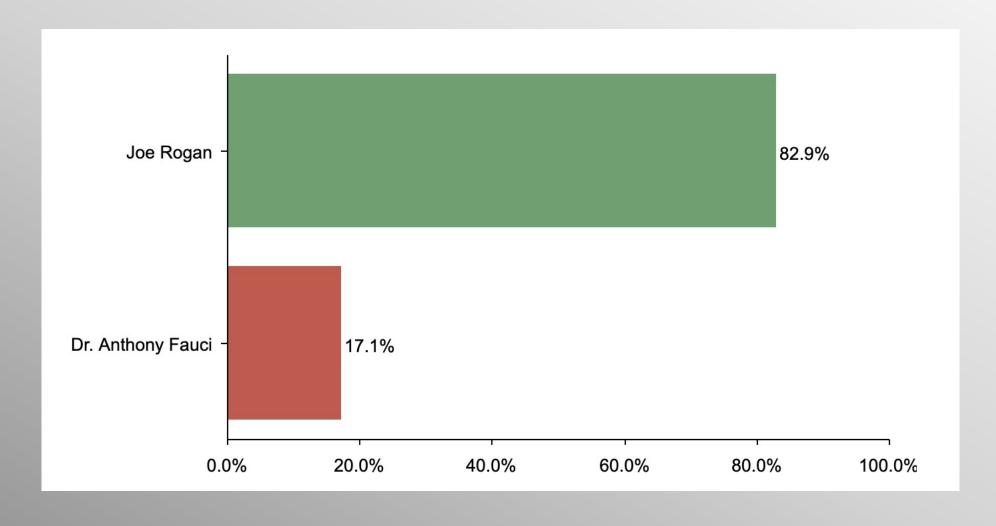




Rogan/Fauci Thanksgiving (GOP)



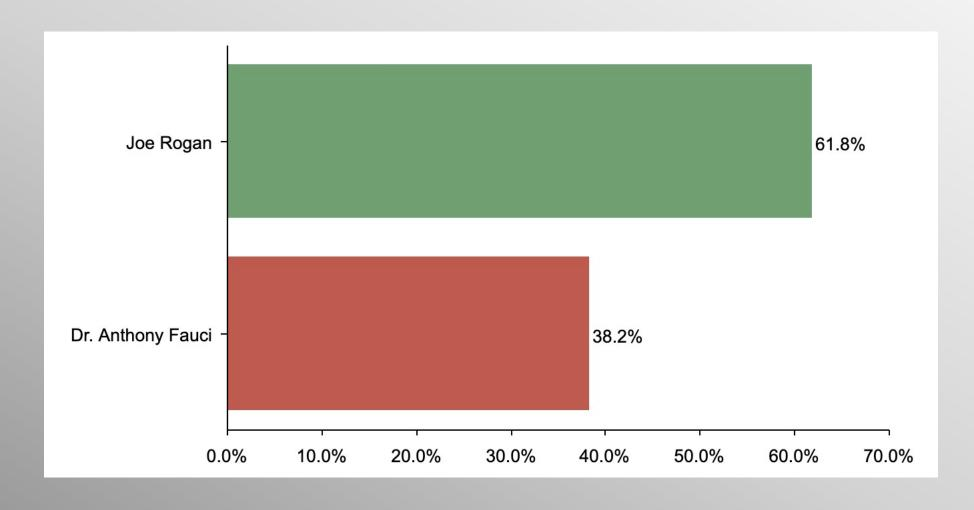




Rogan/Fauci Thanksgiving (No Party/Other)



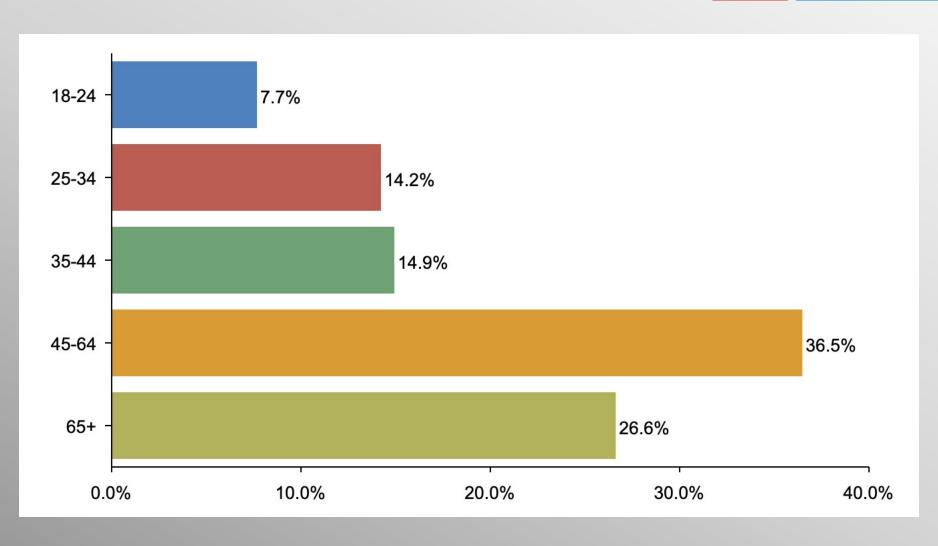




Age Participation



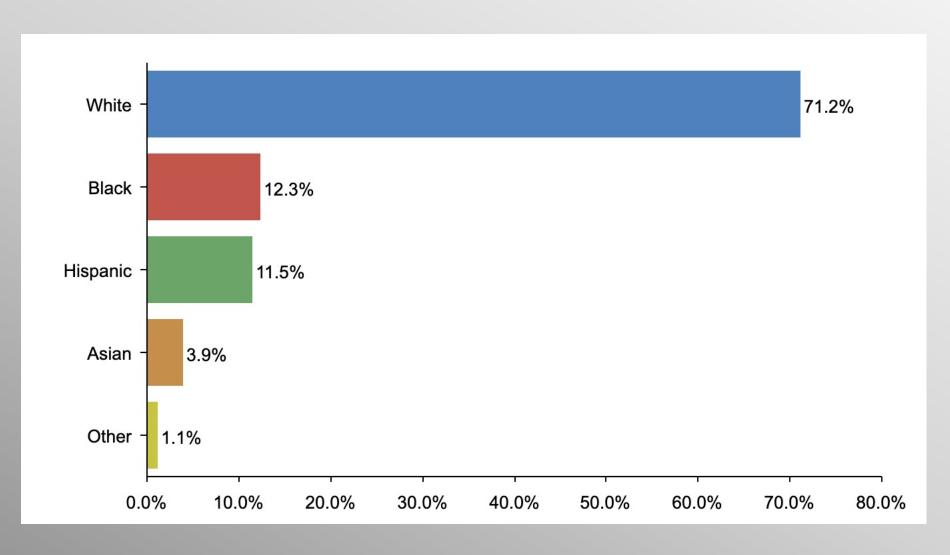




Ethnicity Participation



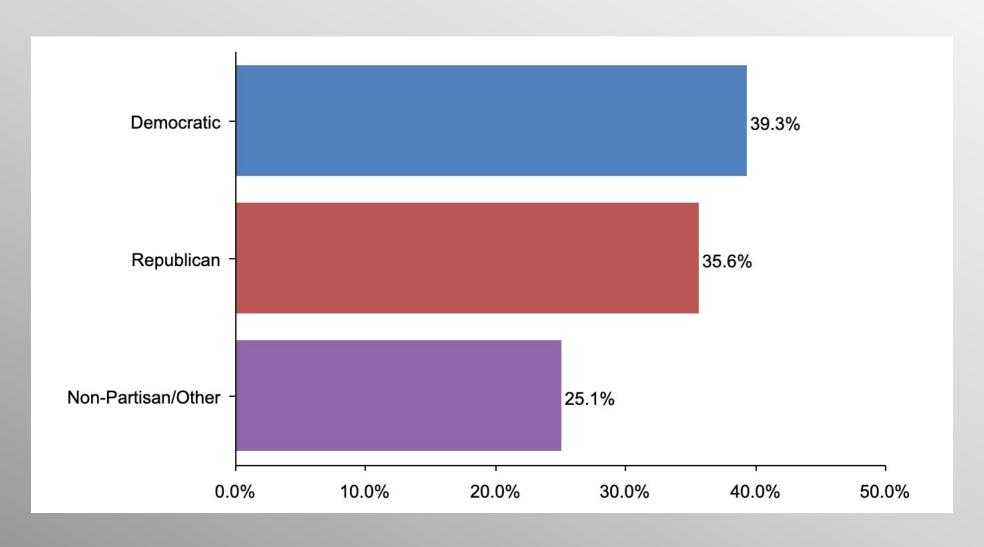




Party Participation



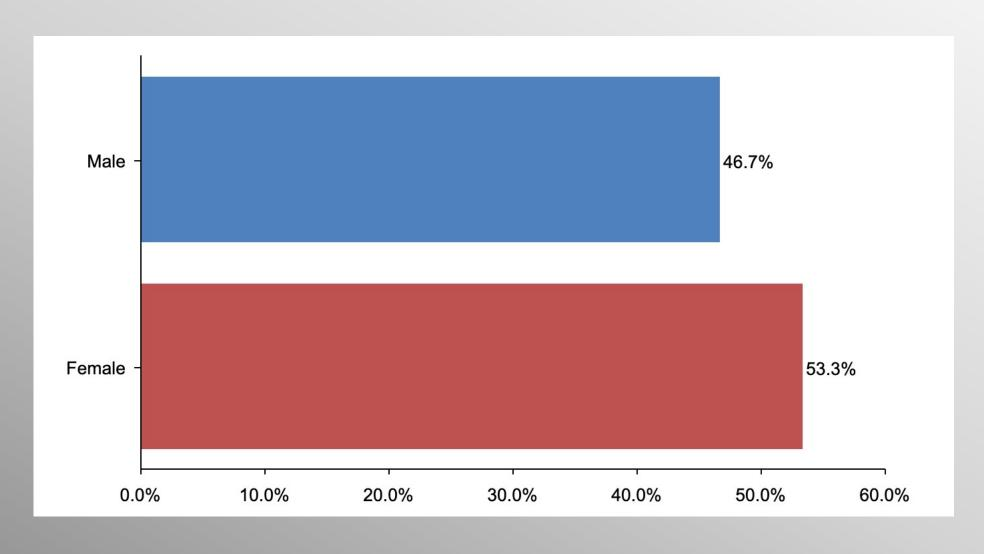




Gender Participation







RoganFauci Party Crosstab

	Party			
	Democratic	No Party/Other	Republican	
Dr. Anthony Fauci Column %	83.1%	38.2%	17.1%	
Joe Rogan Column %	16.9%	61.8%	82.9%	

RoganFauci AgeGender Crosstab

	Age Range				Gender		
	18-24	25-34	35-44	45-64	65+	Female	Male
Dr. Anthony Fauci							
Column %	24.1%	51.9%	40.4%	53.0%	56.3%	55.2%	41.4%
Joe Rogan							
Column %	75.9%	48.1%	59.6%	47.0%	43.7%	44.8%	58.6%

RoganFauci Ethnicity Crosstab

	Ethnicity					
	Asian	Black	Hispanic	White	Other	
Dr. Anthony Fauci						
Column %	88.7%	70.2%	63.1%	39.4%	51.9%	
Joe Rogan						
Column %	11.3%	29.8%	36.9%	60.6%	48.1%	