

The Lesson of Trafalgar:

Superior strategy, innovative tactics, and bold leadership can prevail even over larger numbers and greater resources.

Nationwide Issues Survey

December 2021

info@trf-grp.com thetrafalgargroup.org f The Trafalgar Group

y @trafalgar_group

Partnered with:



Nationwide Survey





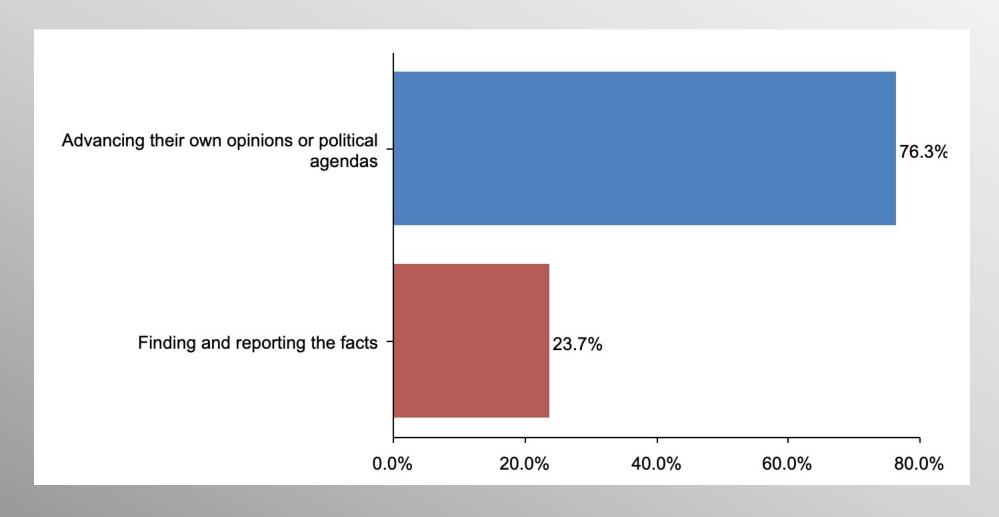
- Conducted 12/04/21 12/07/21
- 1084 Respondents
- Likely General Election Voters
- Response Rate: 1.45%
- Margin of Error: 2.98%
- Confidence: 95%
- Response Distribution: 50%
- Methodology: TheTrafalgarGroup.org/Polling-Methodology



Mainstream Media Focus



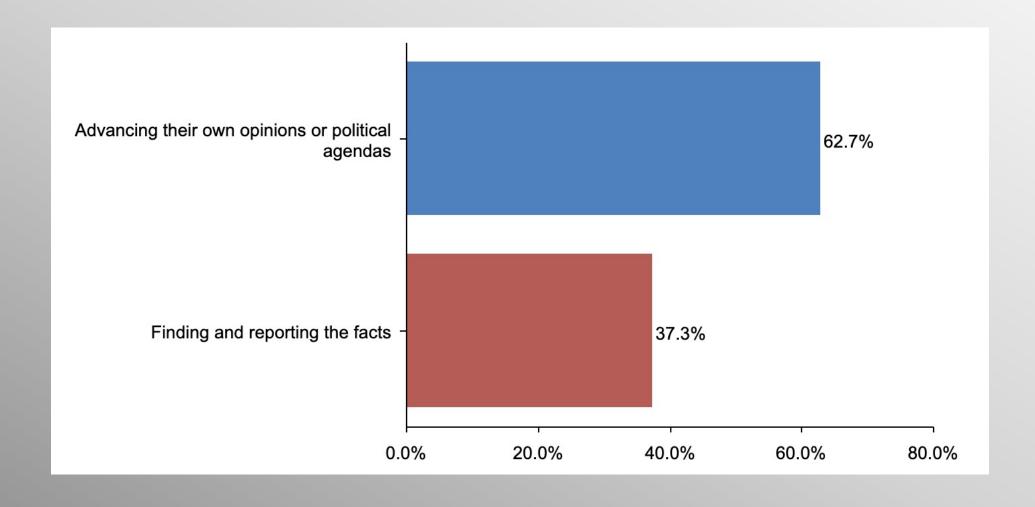




Mainstream Media Focus (Democrats)



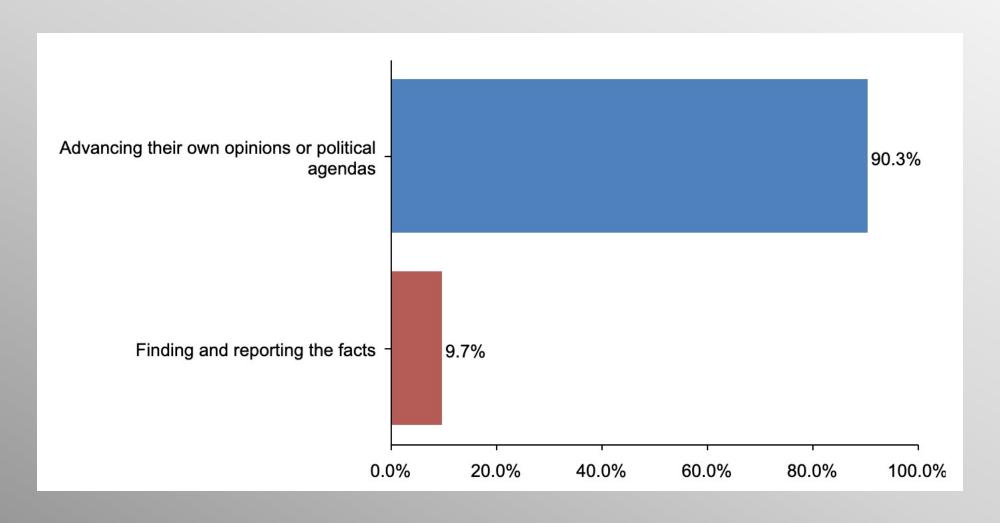




Mainstream Media Focus (GOP)



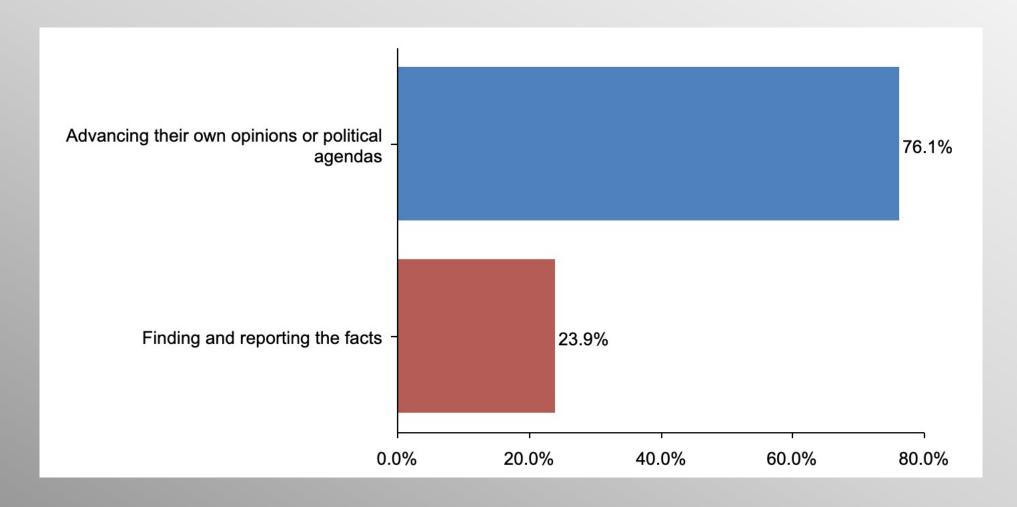




Mainstream Media Focus (No Party/Other)



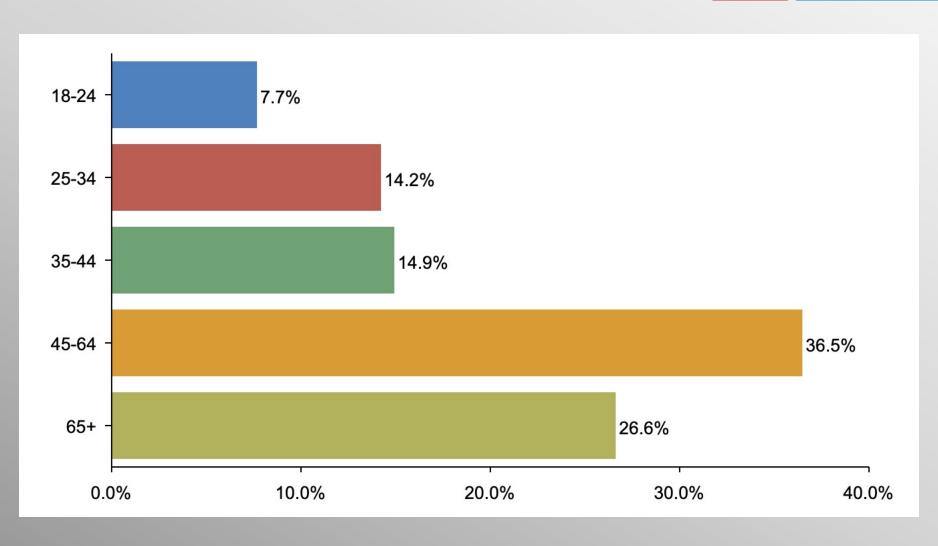




Age Participation



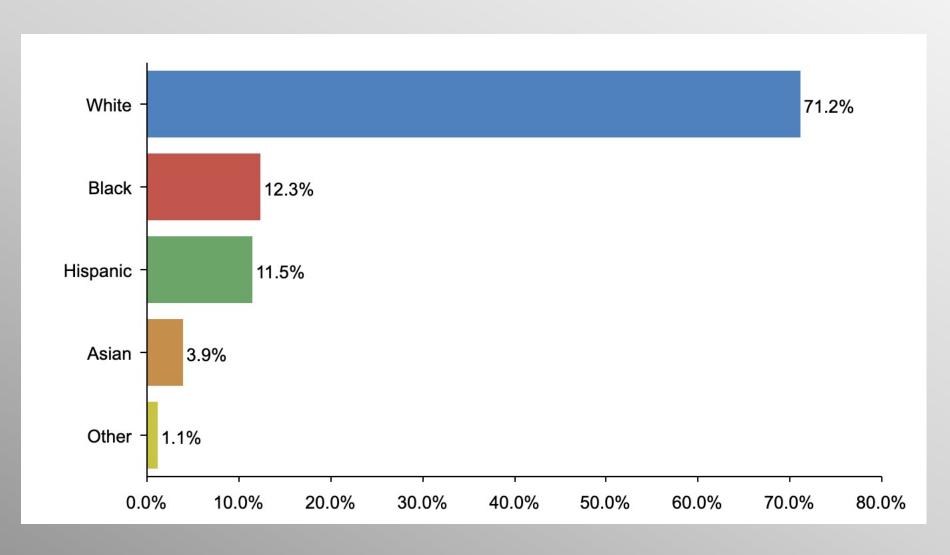




Ethnicity Participation



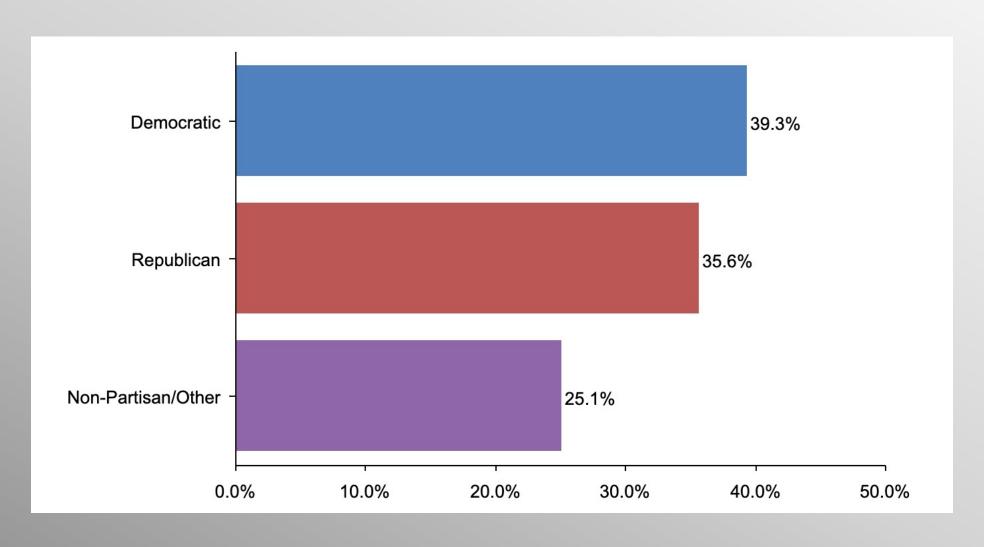




Party Participation



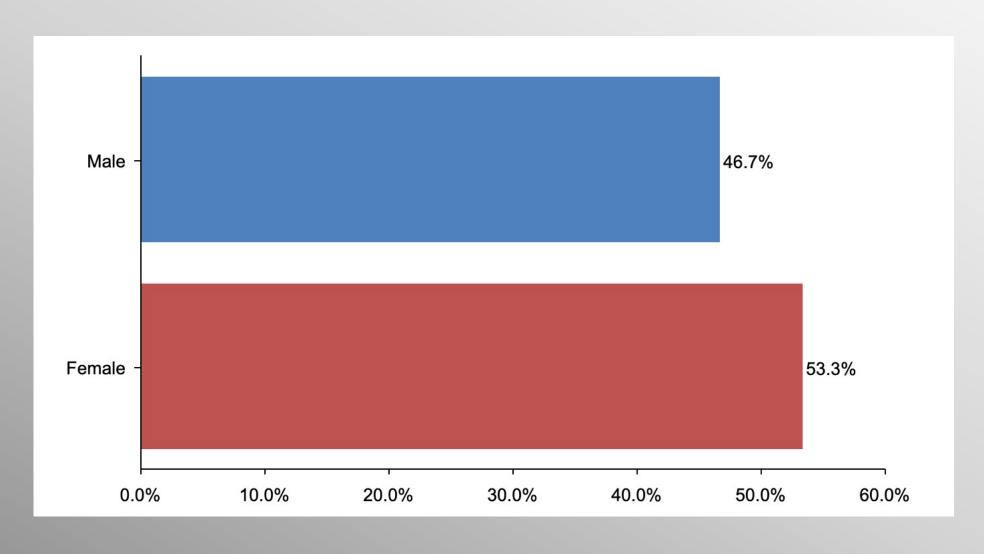




Gender Participation







Party Crosstabs

	Party			
	Democratic	Republican	Non- Partisan/Othe r	
Advancing their own opinions or political agendas Column %	62.7%	90.3%	76.1%	
Finding and reporting the facts Column %	37.3%	9.7%	23.9%	

AgeGender Crosstabs

	Age Group				Gender		
	18-24	25-34	35-44	45-64	65+	Female	Male
Advancing their own opinions or political agendas Column %	72.9%	82.8%	67.1%	77.6%	79.3%	71.8%	81.7%
Finding and reporting the facts	72.9%	82.8%	67.1%	77.0%	79.3%	71.8%	81.7 %
Column %	27.1%	17.2%	32.9%	22.4%	20.7%	28.2%	18.3%

Ethnicity Crosstabs

	Ethnicity				
	Asian	Black	Hispanic	White	Other
Advancing their own opinions or political agendas					
Column %	100.0%	56.4%	72.2%	79.1%	70.1%
Finding and reporting the facts					
Column %	0.0%	43.6%	27.8%	20.9%	29.9%