

The Lesson of Trafalgar:

Superior strategy, innovative tactics, and bold leadership can prevail even over larger numbers and greater resources.

Nationwide Issues Survey

December 2021

info@trf-grp.com thetrafalgargroup.org

- f The Trafalgar Group
- @trafalgar_group

Partnered with:



Nationwide Survey





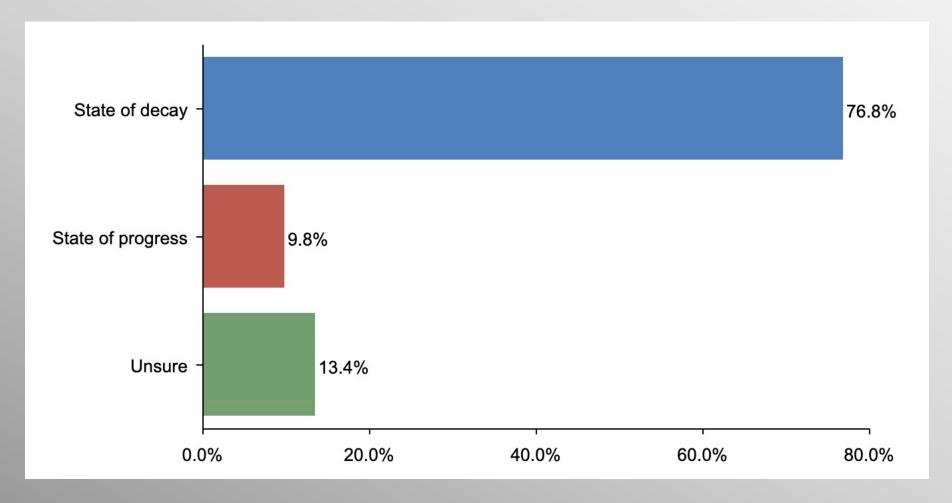
- Conducted 12/17/21 12/21/21
- 1076 Respondents
- Likely General Election Voters
- Response Rate: 1.45%
- Margin of Error: 2.99%
- Confidence: 95%
- Response Distribution: 50%
- Methodology: TheTrafalgarGroup.org/Polling-Methodology



American Society



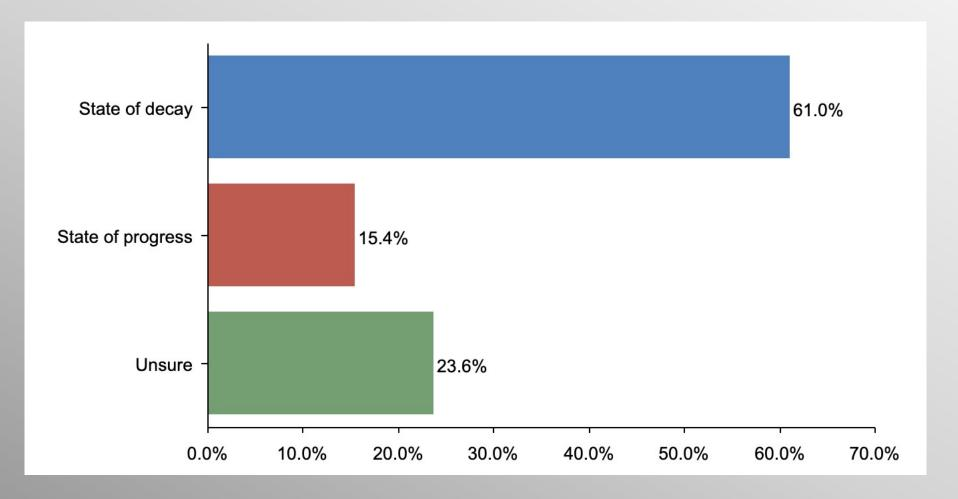




American Society (Democrats)



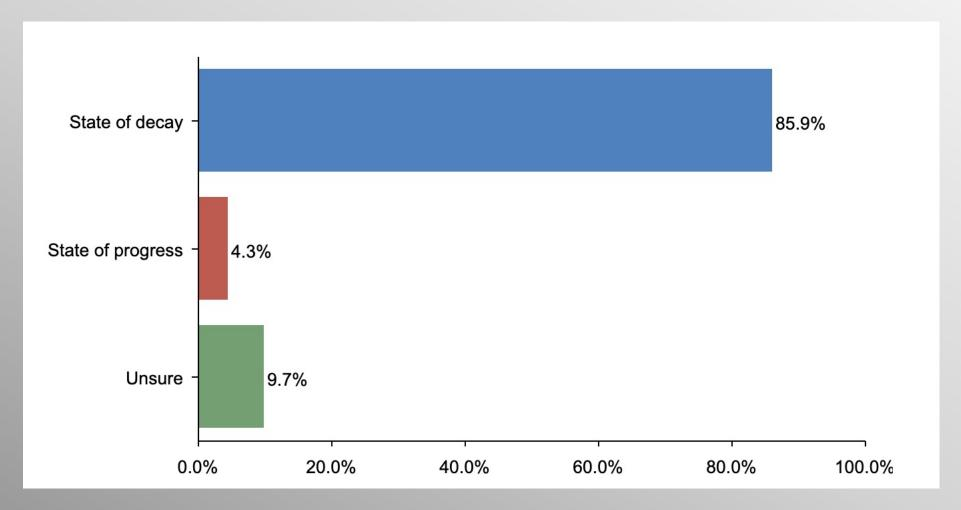




American Society (GOP)



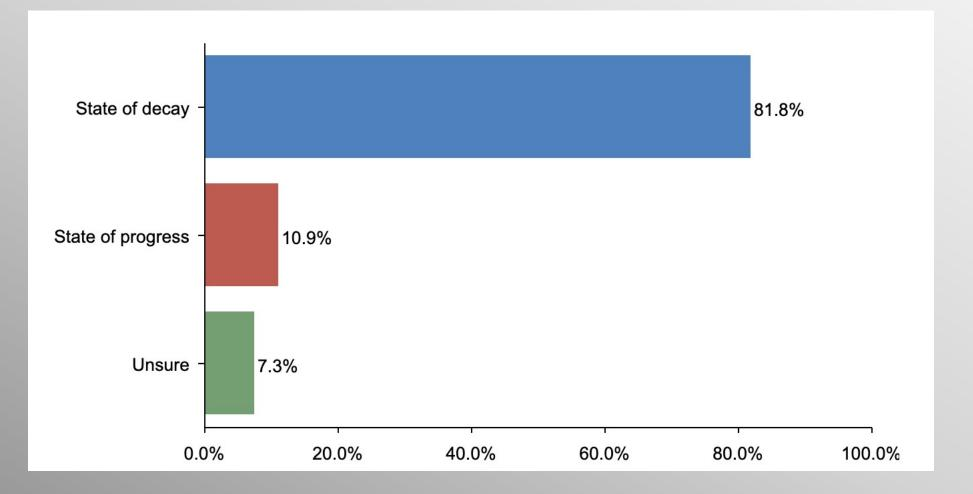




American Society (No Party/Other)



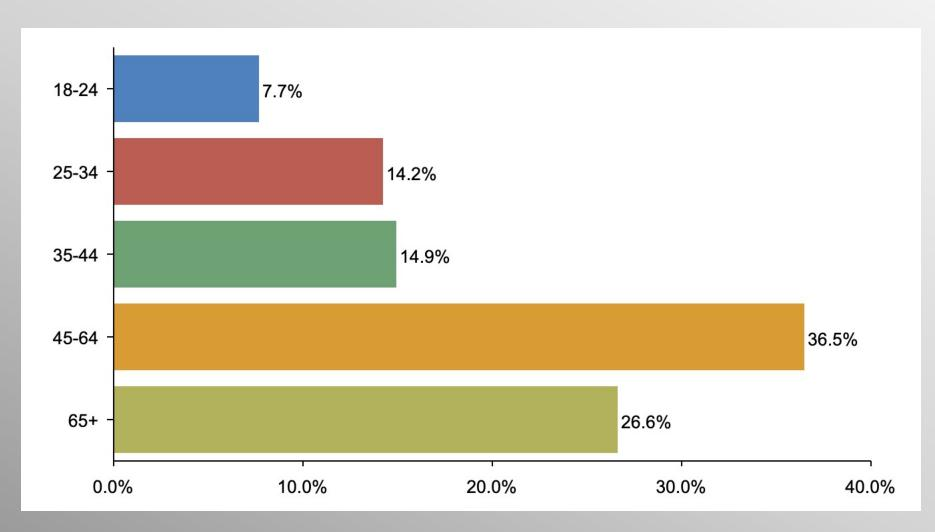




Age Participation



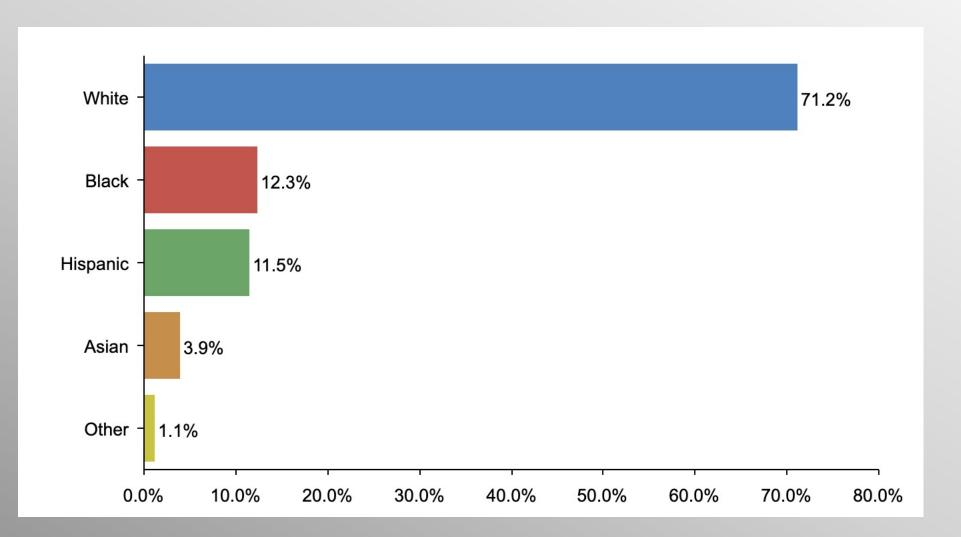




Ethnicity Participation



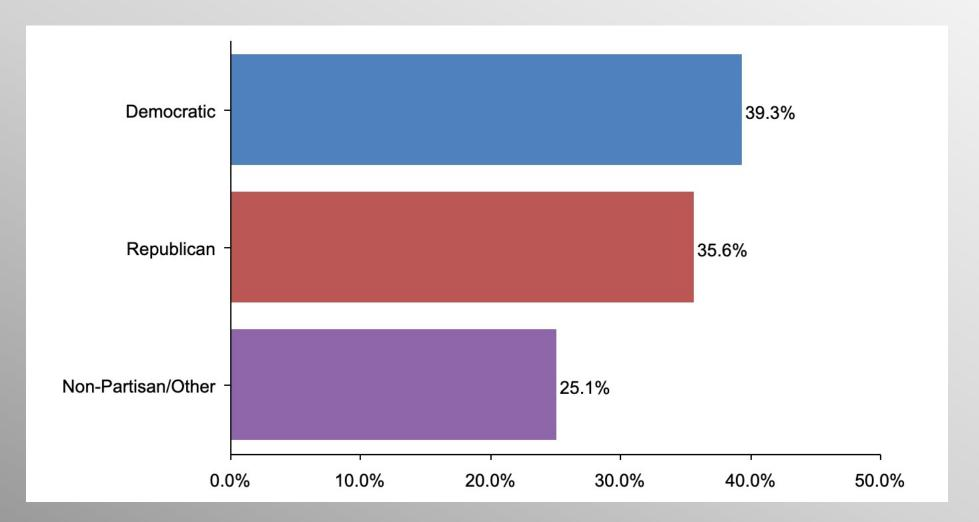




Party Participation



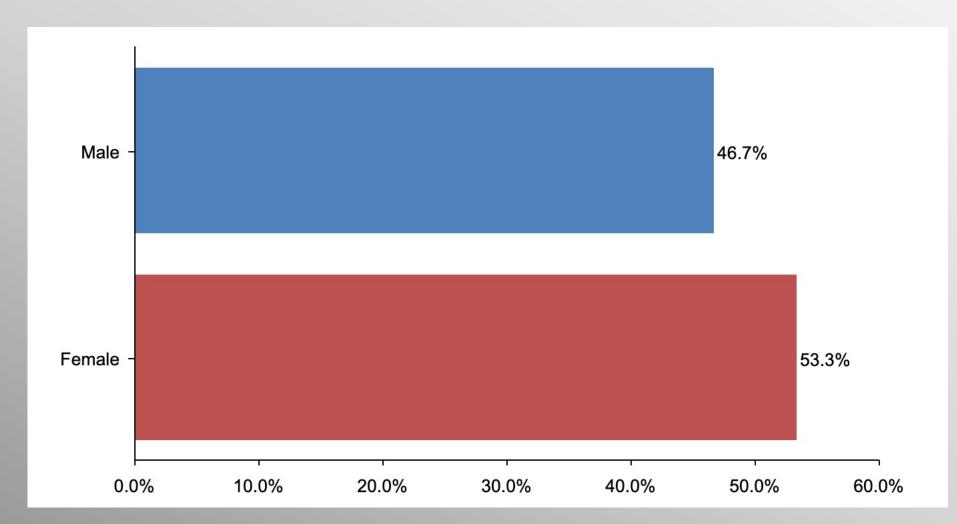




Gender Participation







Party Crosstab

	Party		
	Democratic	Republican	Non-Partisan/ Other
State of decay Column %	61.0%	85.9%	81.8%
State of progress Column %	15.4%	4.3%	10.9%
Unsure Column %	23.6%	9.7%	7.3%

AgeGender Crosstab

	Age Range				Gender		
	18-24	25-34	35-44	45-64	65+	Female	Male
State of decay Column %	81.6%	69.9%	71.1%	77.7%	80.0%	73.9%	79.9%
State of progress Column %	9.0%	9.9%	11.2%	8.5%	11.5%	9.7%	9.9%
Unsure Column %	9.4%	20.2%	17.7%	13.8%	8.5%	16.4%	10.2%

Ethnicity Crosstab

	Ethnicity				
	Asian	Black	Hispanic	White	Other
State of decay Column %	74.9%	66.4%	68.7%	79.5%	76.2%
State of progress Column %	25.1%	8.9%	16.5%	8.6%	7.6%
Unsure					
Column %	0.0%	24.7%	14.8%	11.9%	16.2%