

The Lesson of Trafalgar:

Superior strategy, innovative tactics, and bold leadership can prevail even over larger numbers and greater resources.

Nationwide Issues Survey

May 2022

info@trf-grp.com thetrafalgargroup.org f The Trafalgar Group

@trafalgar_group

Partnered with:



Nationwide Survey





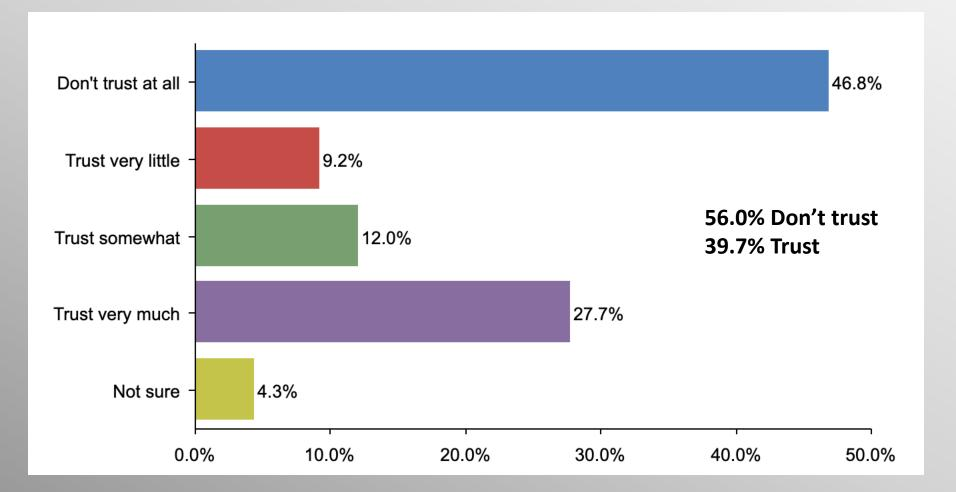
- Conducted 05/25/22 05/29/22
- 1091 Respondents
- Likely General Election Voters
- Response Rate: 1.45%
- Margin of Error: 2.9%
- Confidence: 95%
- Response Distribution: 50%
- Methodology: TheTrafalgarGroup.org/Polling-Methodology



Monkeypox



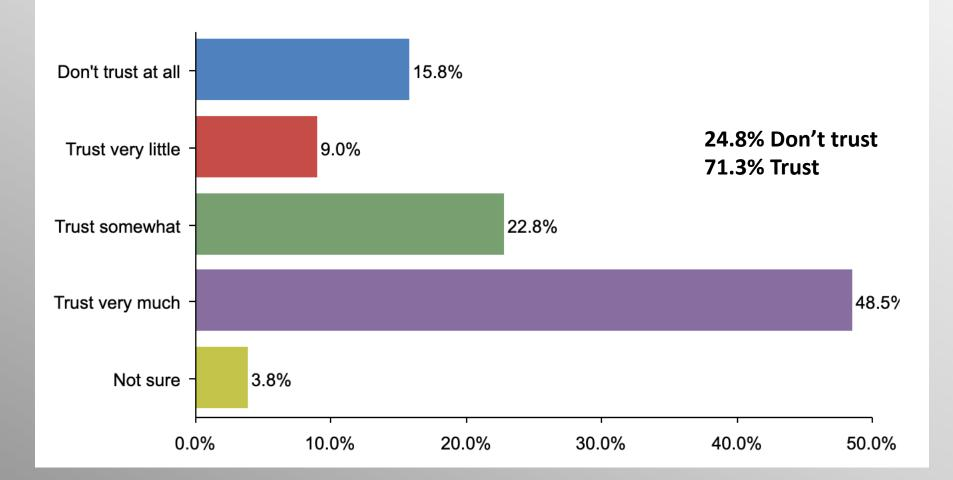




Monkeypox (Democrat)



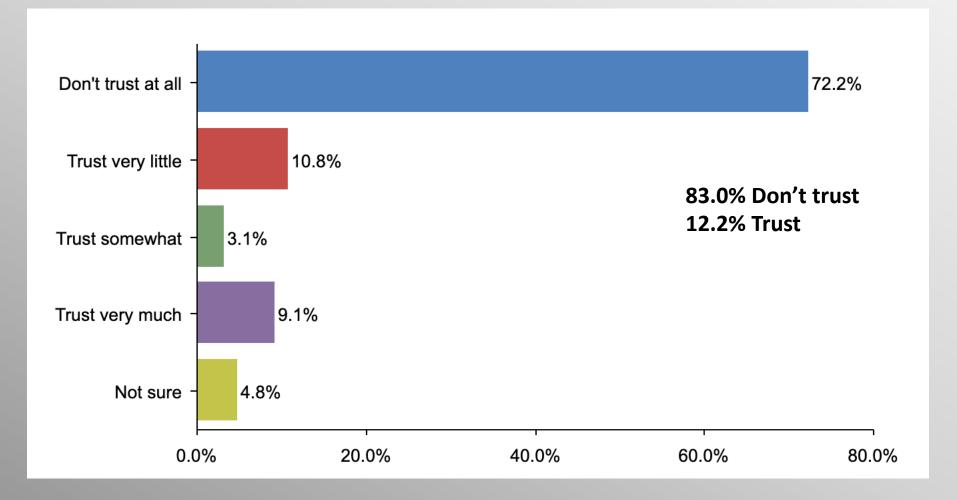
CONVENTION of STATES ACTION



Monkeypox (GOP)



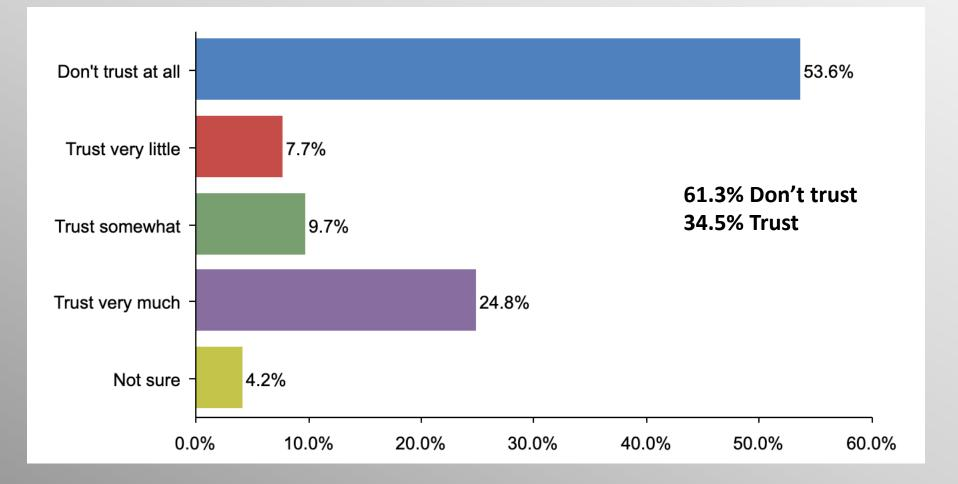




Monkeypox (No Party/Other)



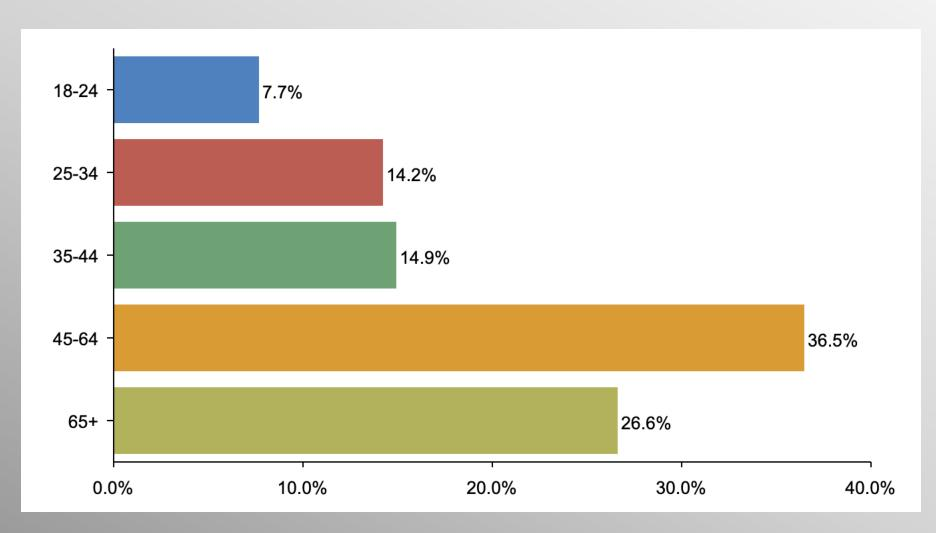




Age Participation



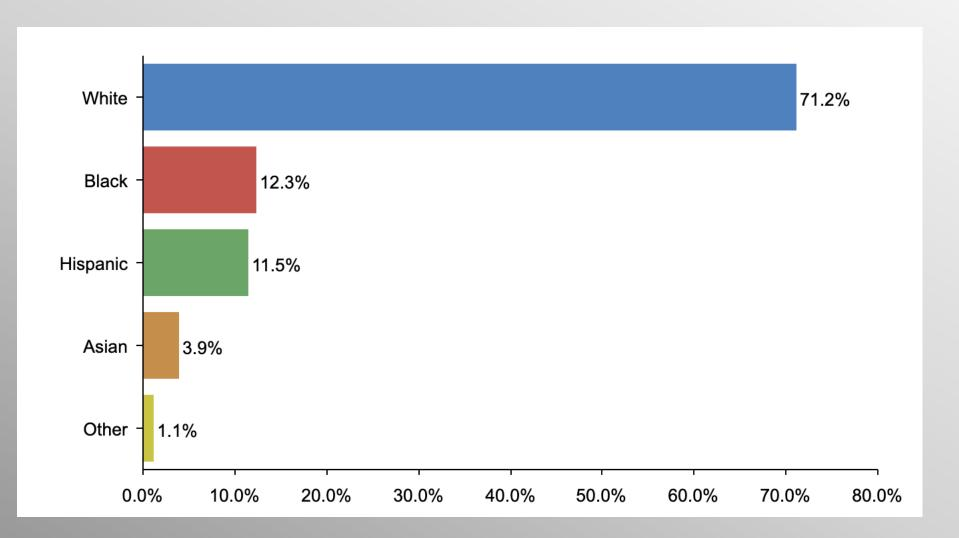




Ethnicity Participation



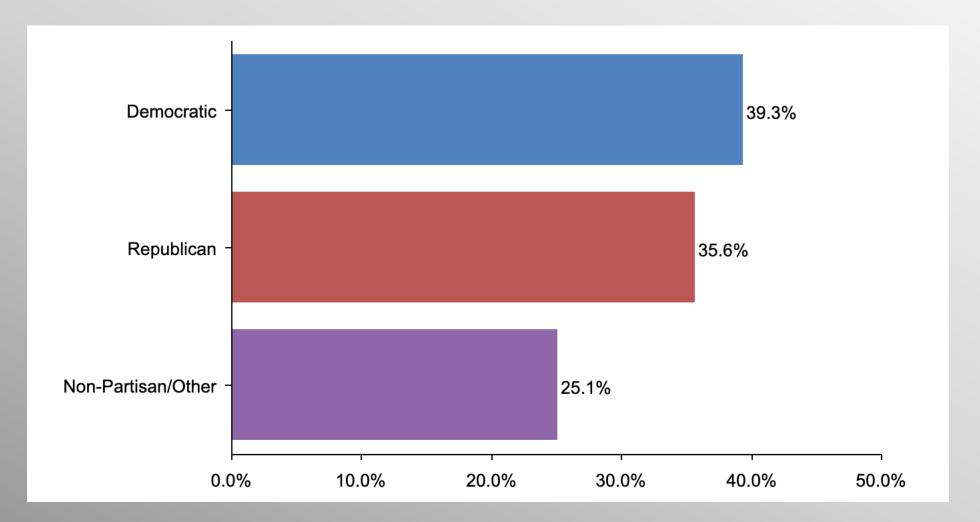




Party Participation



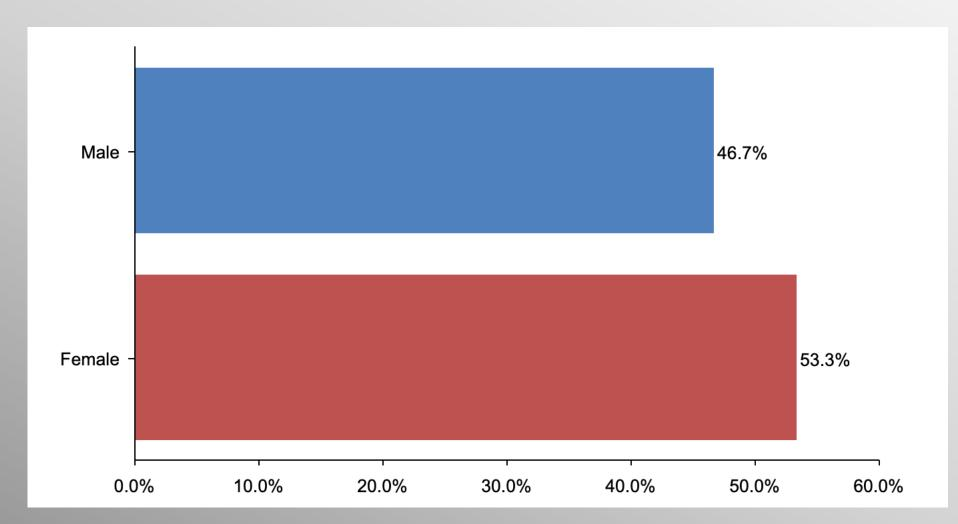




Gender Participation







	Party						
	Total	Democrat	No Party/Other	Republican			
Don't trust at all Column %	46.8%	15.8%	53.6%	72.2%			
Trust very little Column %	9.2%	9.0%	7.7%	10.8%			
Trust somewhat Column %	12.0%	22.8%	9.7%	3.1%			
Trust very much Column %	27.7%	48.5%	24.8%	9.1%			
Not sure Column %	4.3%	3.8%	4.2%	4.8%			

COSA May #2 AgeGender Crosstabs

	Age Group				Gender				
	Total	18-24	25-34	35-44	45-64	65+	Total	Female	Male
Don't trust at all Column %	46.8%	48.5%	25.3%	65.5%	50.5%	43.7%	46.8%	43.0%	51.1%
Trust very little Column %	9.2%	0.0%	8.2%	11.5%	11.0%	8.0%	9.2%	11.1%	7.1%
Trust somewhat Column %	12.0%	12.7%	39.1%	0.0%	7.1%	9.8%	12.0%	14.3%	9.5%
Trust very much Column %	27.7%	38.8%	21.5%	19.2%	27.1%	33.9%	27.7%	26.1%	29.4%
Not sure Column %	4.3%	0.0%	5.8%	3.8%	4.2%	4.6%	4.3%	5.5%	2.9%

COSA May #2 Ethnicity Crosstabs

	Ethnicity						
	Total	Asian	Black	Hispanic	Other	White	
Don't trust at all Column %	46.8%	40.9%	20.5%	37.4%	56.8%	52.2%	
Trust very little Column %	9.2%	17.5%	2.0%	6.1%	6.8%	10.3%	
Trust somewhat Column %	12.0%	10.8%	42.4%	5.5%	12.0%	8.4%	
Trust very much Column %	27.7%	26.7%	35.2%	38.1%	14.0%	25.4%	
Not sure Column %	4.3%	4.1%	0.0%	12.9%	10.4%	3.7%	