

The Lesson of Trafalgar:

Superior strategy, innovative tactics, and bold leadership can prevail even over larger numbers and greater resources.

Nationwide Issues Survey

August 2022

info@trf-grp.com thetrafalgargroup.org f The Trafalgar Group

Partnered with:



Nationwide Survey





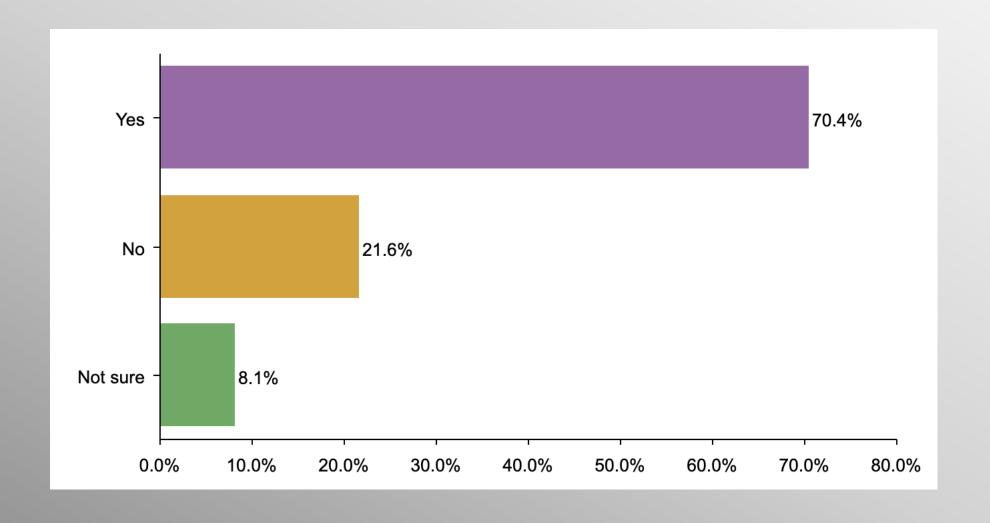
- Conducted 08/09/22 08/10/22
- 1095 Respondents
- Likely General Election Voters
- Response Rate: 1.46%
- Margin of Error: 2.9%
- Confidence: 95%
- Response Distribution: 50%
- Methodology: TheTrafalgarGroup.org/Polling-Methodology



FBI Raid - 2022 Motivation



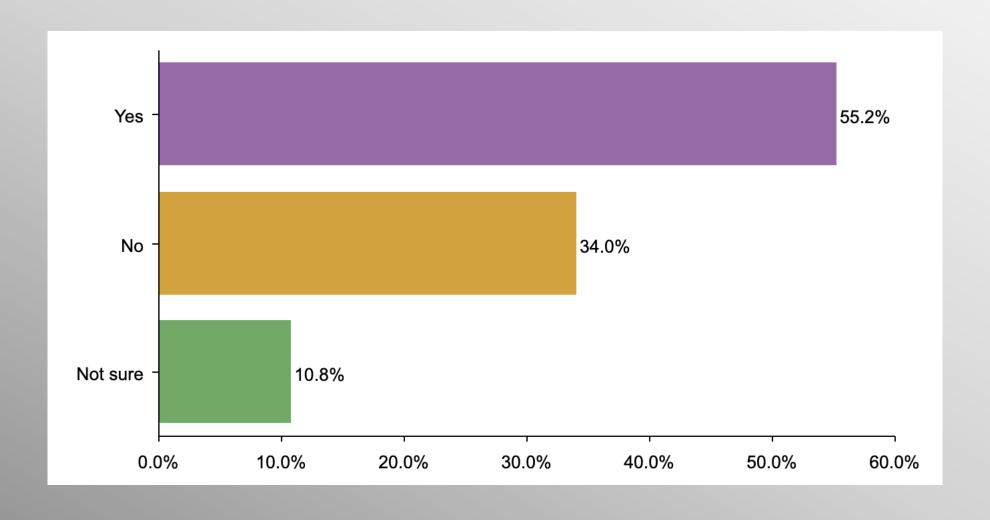




FBI Raid - 2022 Motivation (Democrat)



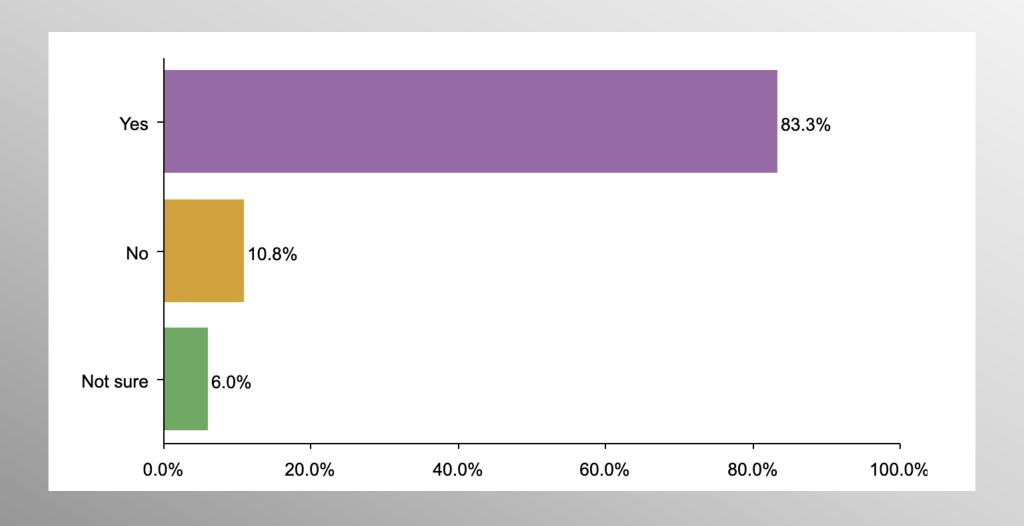




FBI Raid - 2022 Motivation (GOP)



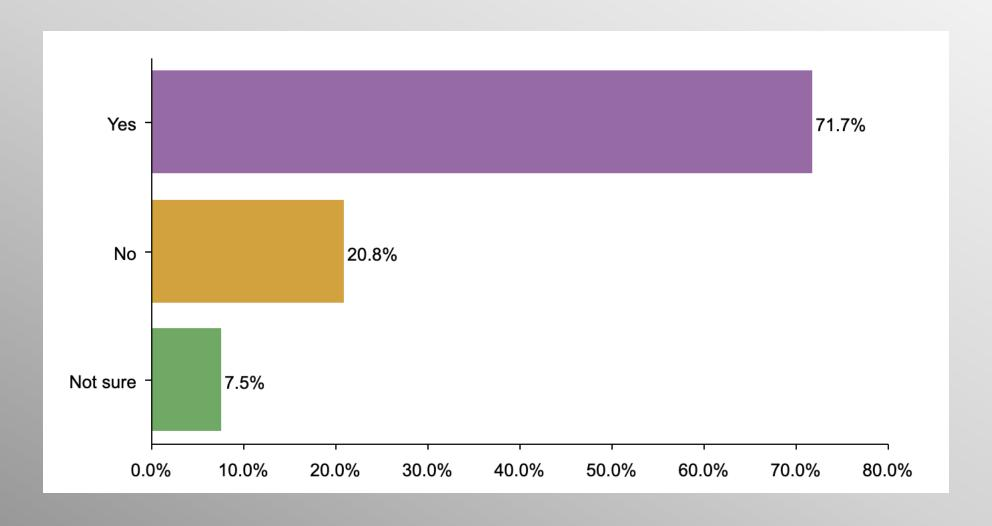




FBI Raid - 2022 Motivation (No Party/Other)



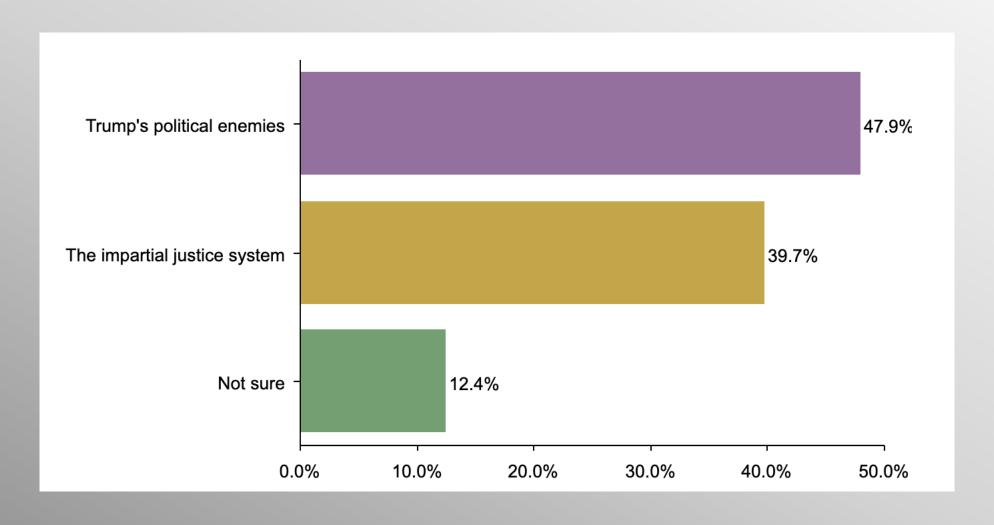




Behind FBI Raid



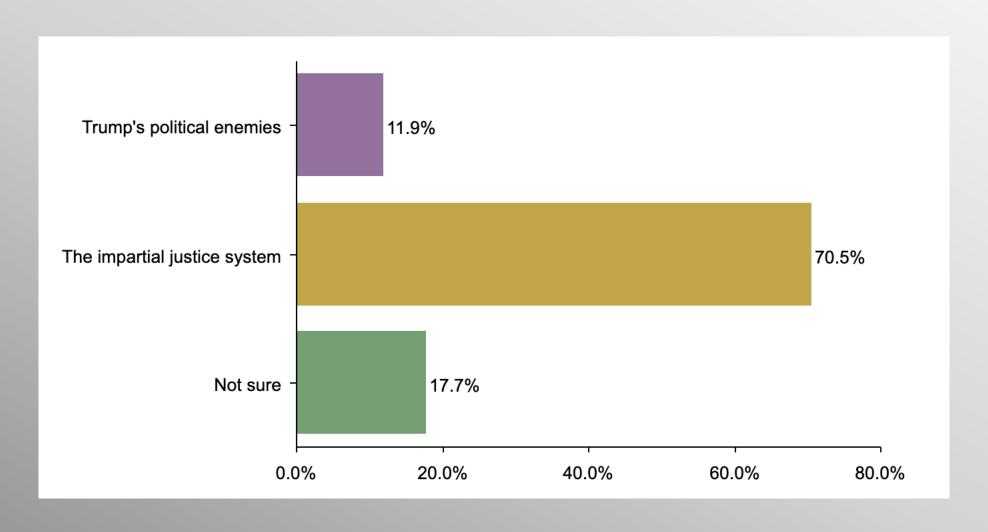




Behind FBI Raid (Democrat)



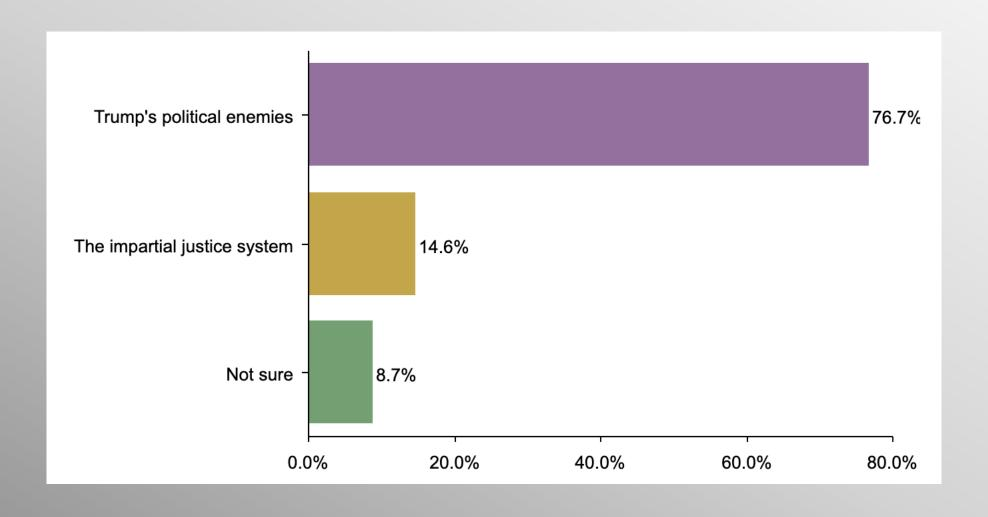




Behind FBI Raid (GOP)



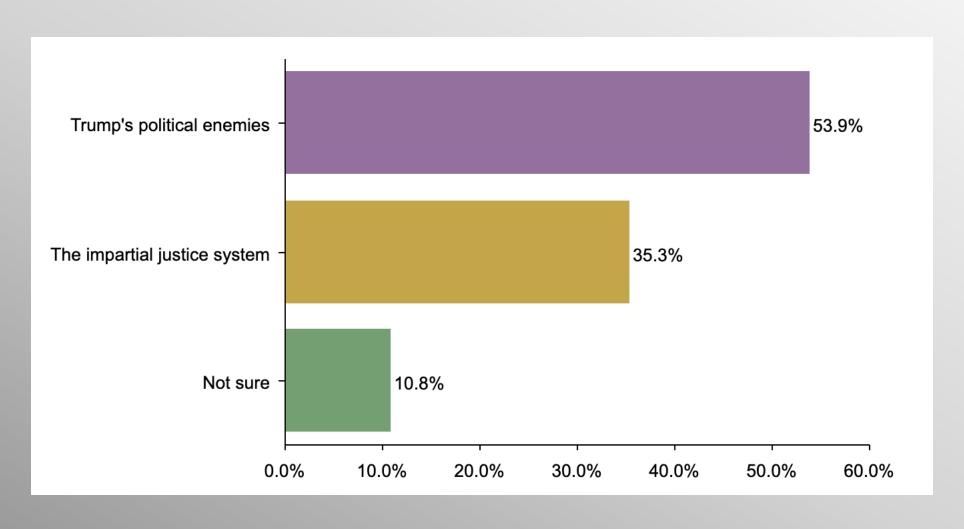




Behind FBI Raid (No Party/Other)



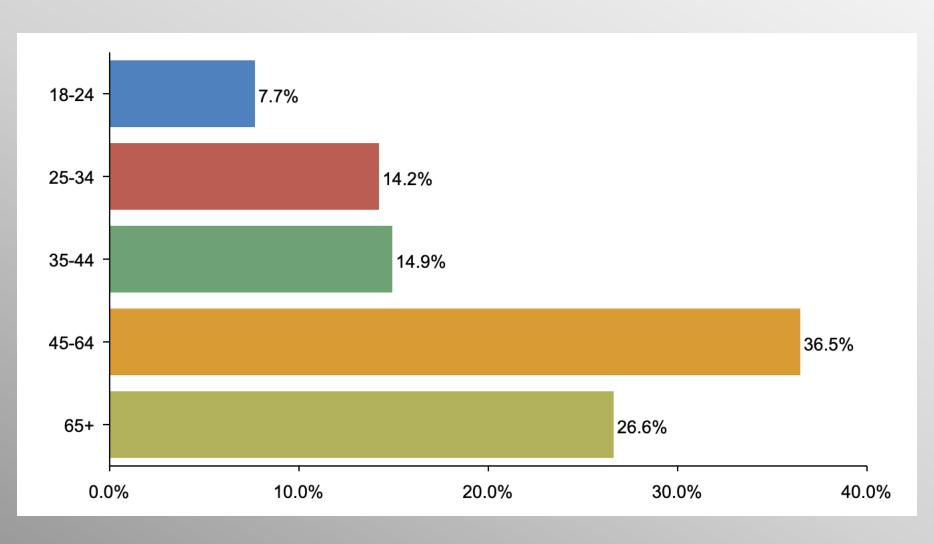




Age Participation



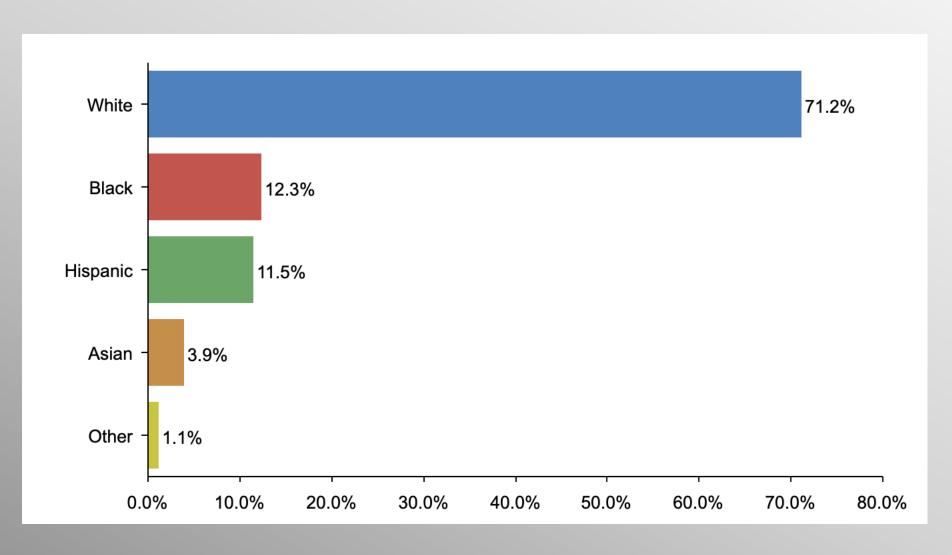




Ethnicity Participation



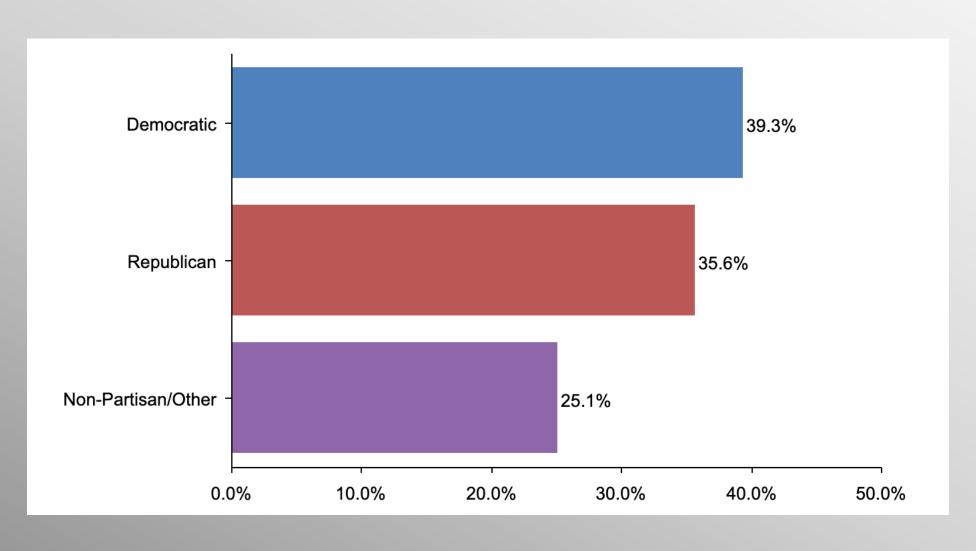




Party Participation



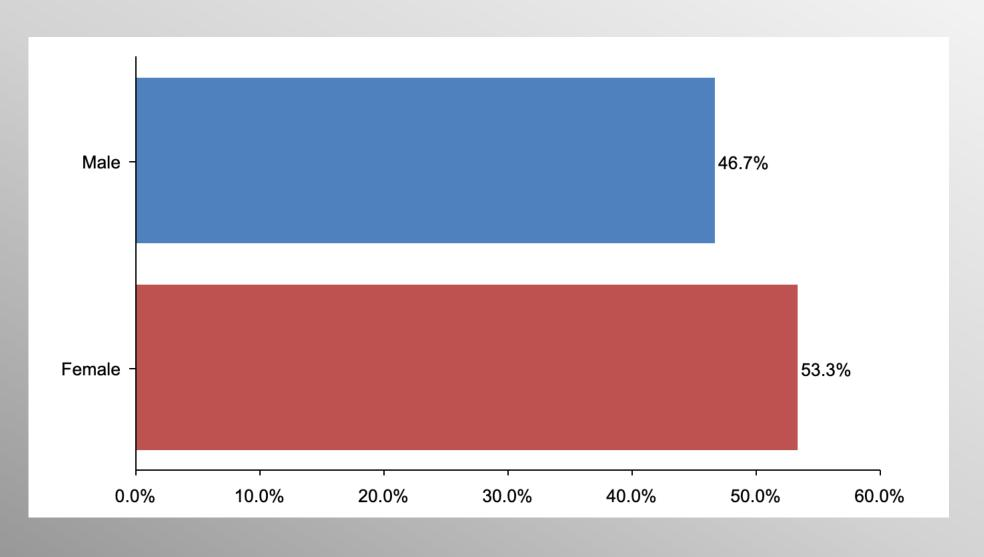




Gender Participation







COSA Aug #1 Party Crosstabs

	Party						
	Total Democrat No Party/Other						
Yes							
Column %	70.4%	55.2%	71.7%	83.3%			
No							
Column %	21.6%	34.0%	20.8%	10.8%			
Not sure							
Column %	8.1%	10.8%	7.5%	6.0%			

COSA Aug #1 Party Crosstabs

	Party						
	Total	Democrat	No Party/Other	Republican			
Trump's political enemies							
Column %	47.9%	11.9%	53.9%	76.7%			
The impartial justice system							
Column %	39.7%	70.5%	35.3%	14.6%			
Not sure							
Column %	12.4%	17.7%	10.8%	8.7%			

COSA Aug #1 AgeGender Crosstabs

	Age Group						Gender		
	Total	18-24	25-34	35-44	45-64	65+	Total	Female	Male
Yes									
Column %	70.4%	59.8%	63.6%	54.9%	76.4%	76.8%	70.4%	77.6%	62.1%
No									
Column %	21.6%	17.8%	27.7%	36.4%	17.1%	17.7%	21.6%	14.5%	29.6%
Not sure									
Column %	8.1%	22.5%	8.7%	8.7%	6.4%	5.6%	8.1%	7.9%	8.3%

COSA Aug #1 AgeGender Crosstabs

	Age Group						Gender		
	Total	18-24	25-34	35-44	45-64	65+	Total	Female	Male
Trump's political enemies Column %	47.9%	48.6%	41.7%	50.6%	48.3%	48.1%	47.9%	48.5%	47.2%
The impartial justice system Column %	39.7%	37.0%	32.7%	36.7%	40.0%	45.0%	39.7%	38.5%	41.2%
Not sure Column %	12.4%	14.4%	25.7%	12.8%	11.7%	6.9%	12.4%	13.0%	11.7%

COSA Aug #1 Ethnicity Crosstabs

	Ethnicity							
	Total	Asian	Black	Hispanic	Other	White		
Yes Column %	70.4%	53.4%	73.7%	80.0%	78.0%	69.0%		
No Column %	21.6%	17.3%	21.6%	10.9%	14.9%	23.6%		
Not sure Column %	8.1%	29.3%	4.7%	9.1%	7.1%	7.3%		

COSA Aug #1 Ethnicity Crosstabs

	Ethnicity						
	Total	Asian	Black	Hispanic	Other	White	
Trump's political enemies Column %	47.9%	46.3%	45.4%	69.9%	52.9%	44.7%	
The impartial justice system Column %	39.7%	41.7%	43.3%	18.8%	39.3%	42.4%	
Not sure Column %	12.4%	12.0%	11.4%	11.3%	7.8%	12.9%	