

The Lesson of Trafalgar:

Superior strategy, innovative tactics, and bold leadership can prevail even over larger numbers and greater resources.

Nationwide Issues Survey

February 2023

info@trf-grp.com thetrafalgargroup.org f The Trafalgar Group

y @trafalgar_group

Partnered with:



Nationwide Survey





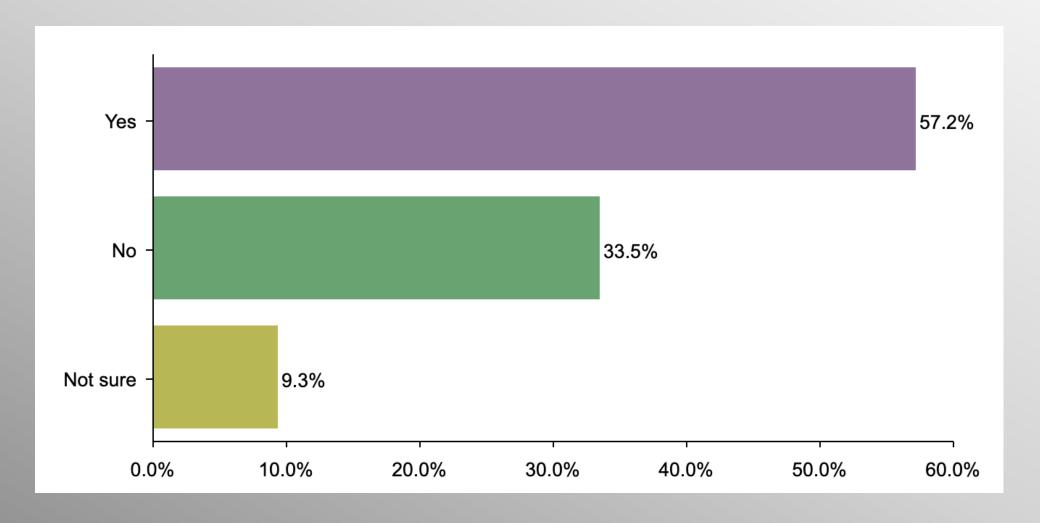
- Conducted 02/22/23 02/26/23
- 1082 Respondents
- Likely General Election Voters
- Response Rate: 1.44%
- Margin of Error: 2.9%
- Confidence: 95%
- Response Distribution: 50%
- Methodology: TheTrafalgarGroup.org/Polling-Methodology



Biden/China



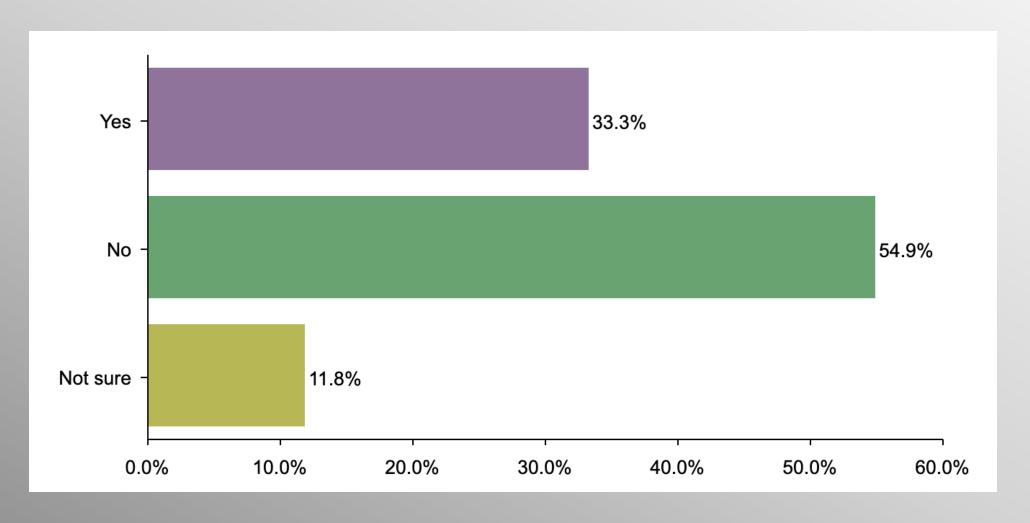




Biden/China (Democrat)



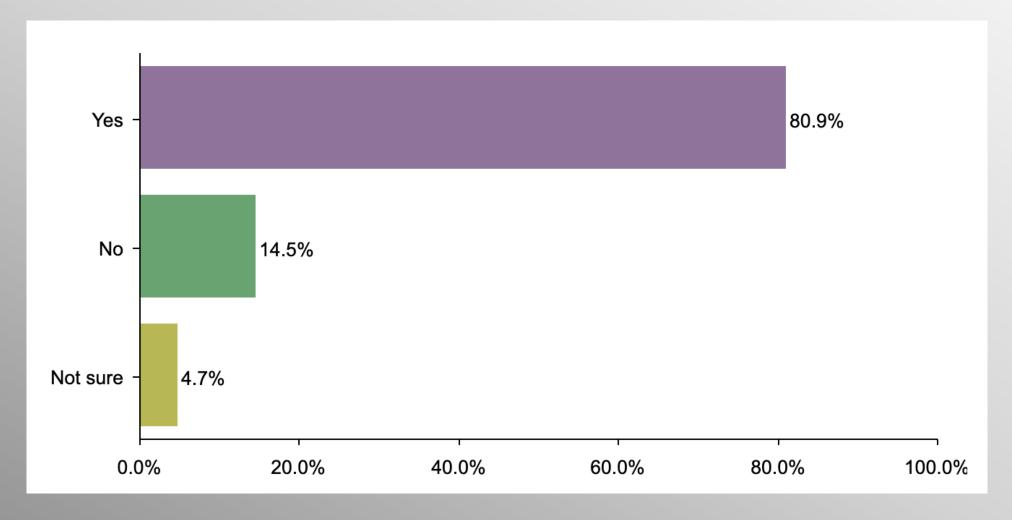




Biden/China (GOP)



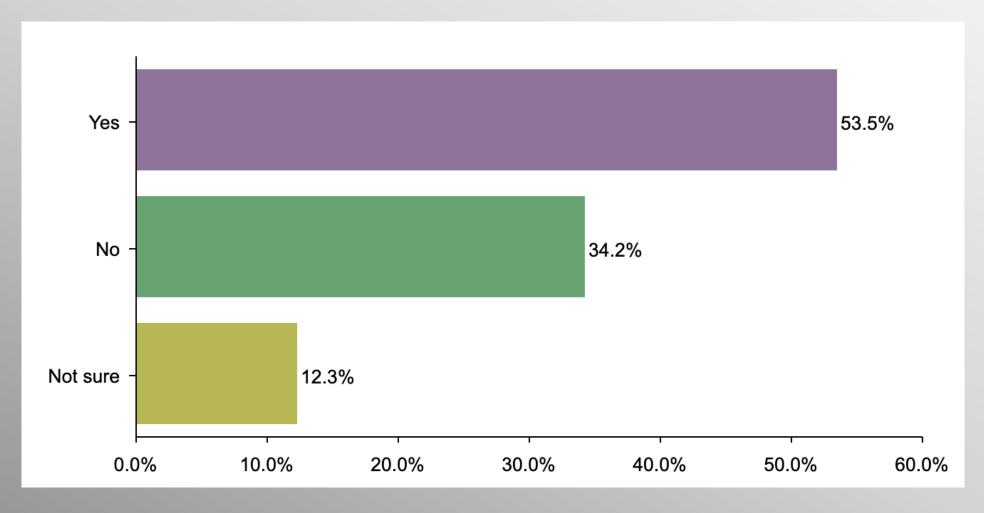




Biden/China (No Party/Other)



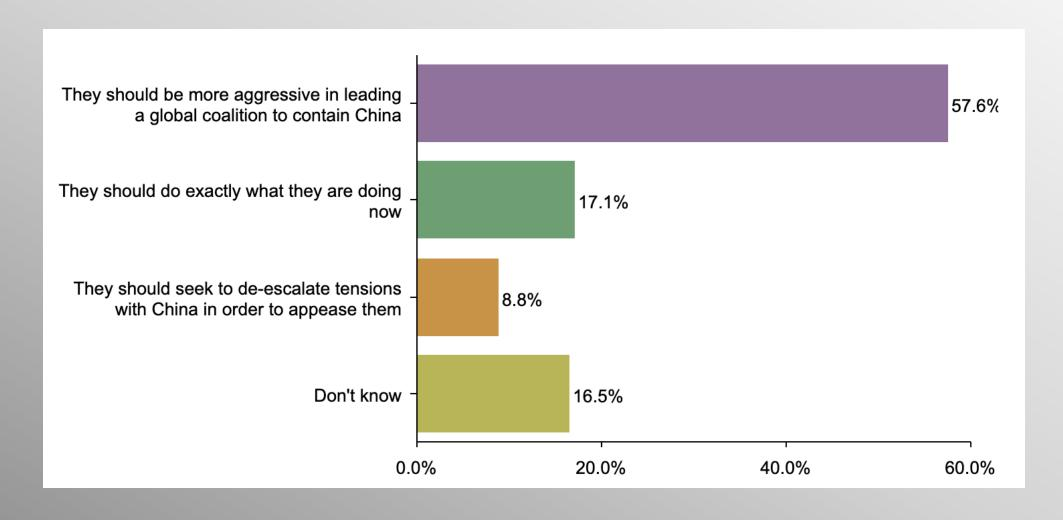




China/US Tensions



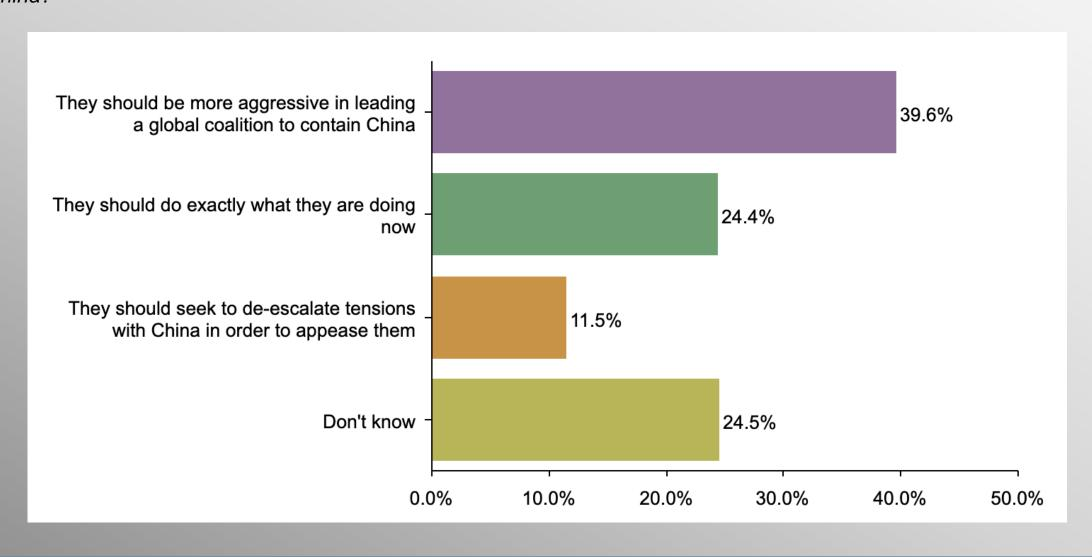




China/US Tensions (Democrat)



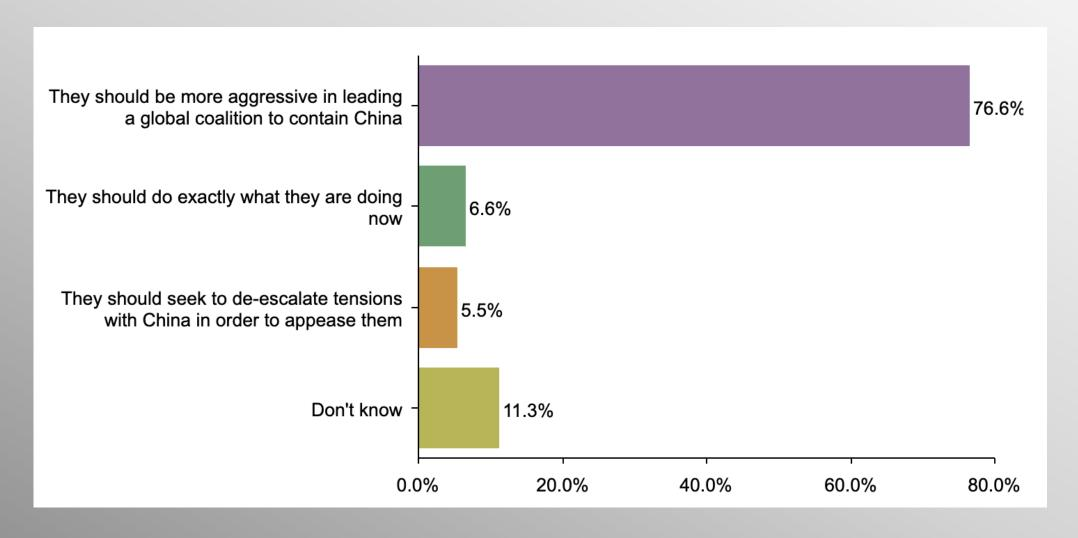




China/US Tensions (GOP)



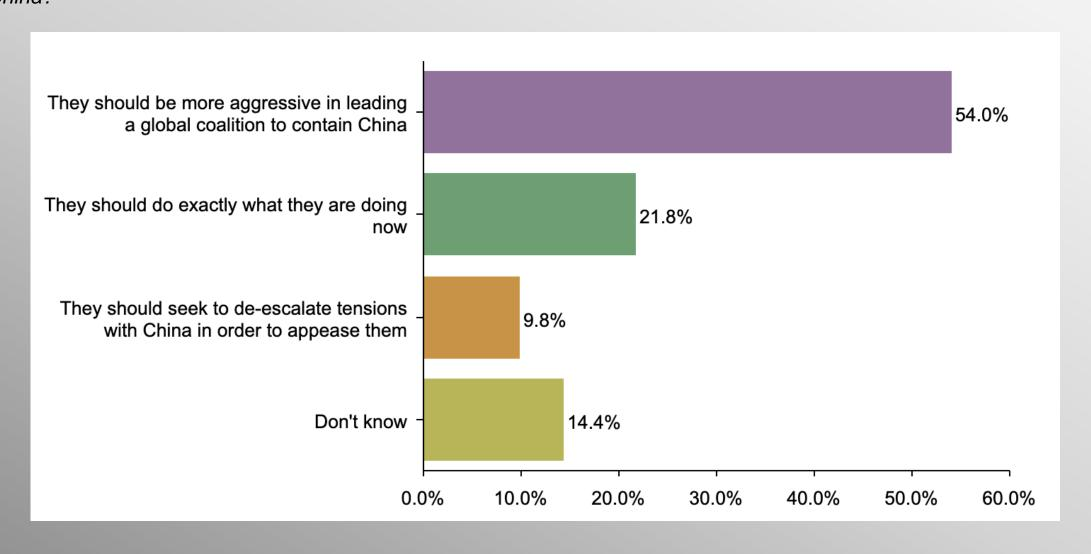




China/US Tensions (No Party/Other)



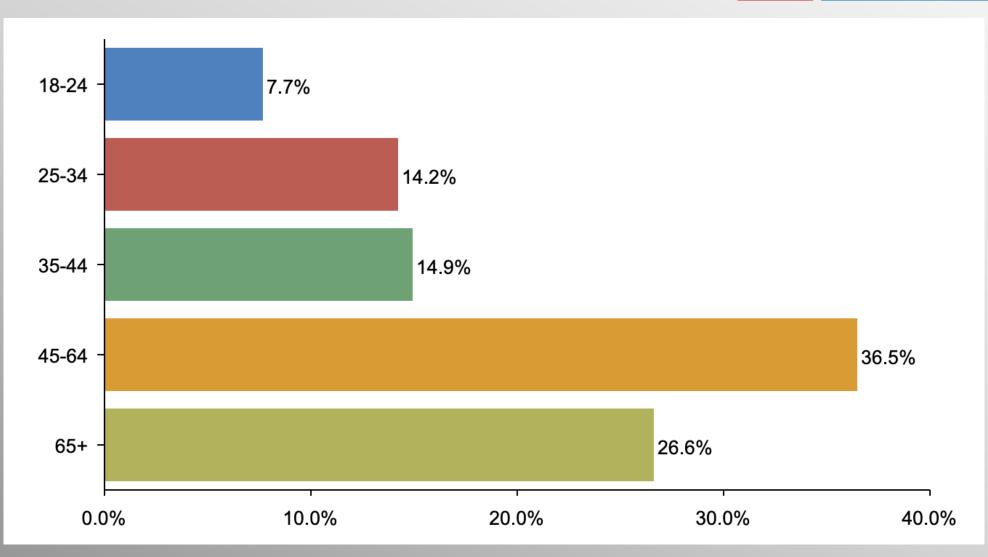




Age Participation



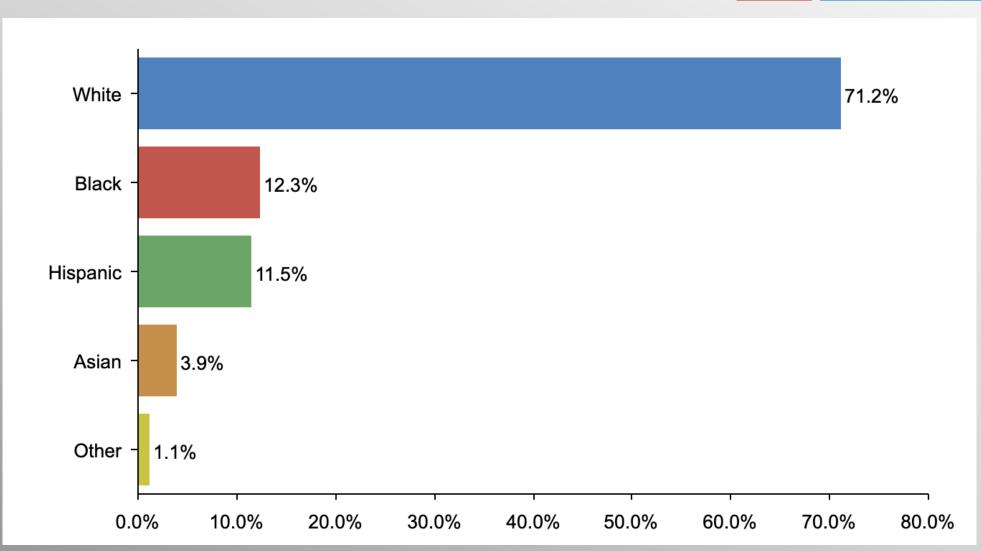




Ethnicity Participation



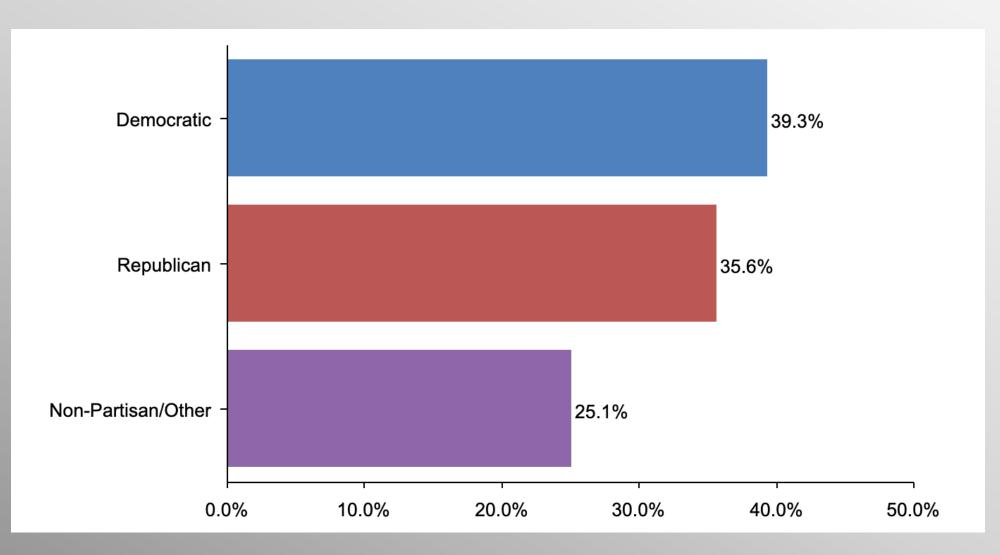




Party Participation



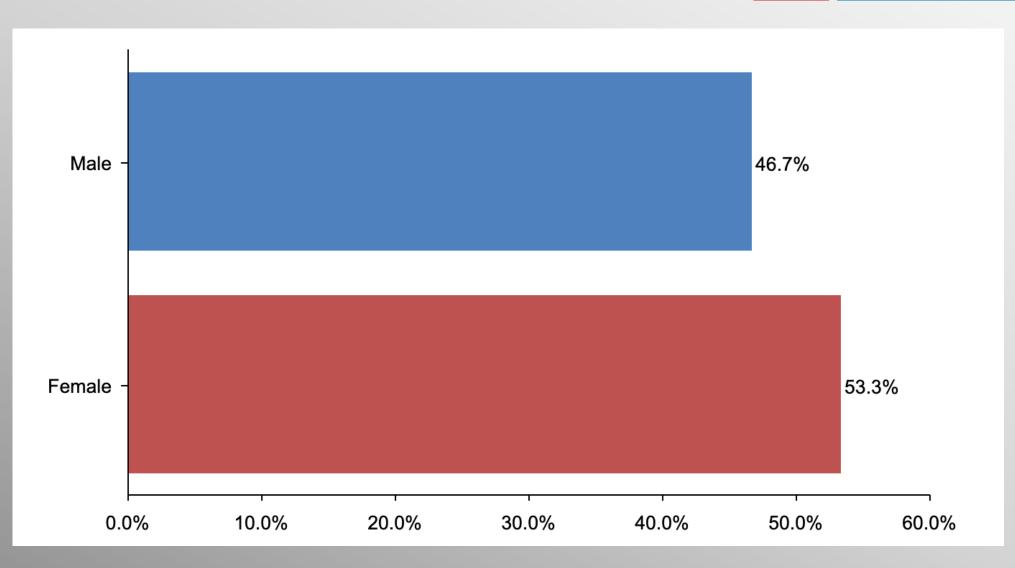




Gender Participation







Party Crosstabs

	Party						
	Total Democrat No Party/Other						
Yes							
Column %	57.2%	33.3%	53.5%	80.9%			
No							
Column %	33.5%	54.9%	34.2%	14.5%			
Not sure							
Column %	9.3%	11.8%	12.3%	4.7%			

AgeGender Crosstabs

	Age						Gender			
	Total	18-24	25-34	35-44	45-64	65+	Total	Female	Male	
Yes Column %	57.2%	60.3%	43.4%	63.3%	58.0%	55.5%	57.2%	56.8%	57.7%	
No Column %	33.5%	30.8%	49.4%	24.5%	31.8%	37.9%	33.5%	31.3%	36.0%	
Not sure Column %	9.3%	8.9%	7.2%	12.1%	10.2%	6.6%	9.3%	11.9%	6.4%	

Ethnicity Crosstabs

	Ethnicity								
	Total	Asian	Black	Hispanic	Other	White			
Yes Column %	57.2%	46.5%	60.6%	69.5%	58.8%	55.6%			
No Column %	33.5%	35.1%	23.2%	30.5%	25.7%	35.6%			
Not sure Column %	9.3%	18.4%	16.2%	0.0%	15.5%	8.8%			

Party Crosstabs

	Party					
	Total	Democrat	No Party/Other	Republican		
They should be more aggressive in leading a global coalition to contain China Column %	57.6%	39.6%	54.0%	76.6%		
Column %	57.6%	39.6%	54.0%	76.6%		
They should do exactly what they are doing now						
Column %	17.1%	24.4%	21.8%	6.6%		
They should seek to de-escalate tensions with China in order to appease them Column %	8.8%	11.5%	9.8%	5.5%		
Don't know	16.5%	24.5%	14.4%	11.3%		
Column %	10.5%	24.5%	14.4%	11.5%		

AgeGender Crosstabs

	Age					Gender			
	Total	18-24	25-34	35-44	45-64	65+	Total	Female	Male
They should be more aggressive in leading a global coalition to contain China									
Column %	57.6%	39.1%	47.3%	56.0%	64.3%	57.6%	57.6%	55.6%	59.7%
They should do exactly what they are doing now Column %	17.1%	0.0%	19.2%	9.6%	18.7%	24.1%	17.1%	16.6%	17.6%
They should seek to de-escalate tensions with China in order to appease them Column %	8,8%	15.8%	11.3%	15.3%	5.7%	6.1%	8.8%	8.5%	9.1%
Don't know Column %	16.5%	45.2%	22.2%	19.2%	11.3%	12.2%	16.5%	19.3%	13.5%

Ethnicity Crosstabs

	Ethnicity							
	Total	Asian	Black	Hispanic	Other	White		
They should be more aggressive in leading a global coalition to contain China Column %	57.6%	51.0%	58.2%	35.6%	48.6%	60.9%		
	37.070	31.0%	30.2%	33.0%	40.070	00.570		
They should do exactly what they are doing now Column %	17.1%	26.5%	15.4%	4.8%	17.3%	18.4%		
They should seek to de-escalate tensions with China in order to appease them Column %	8.8%	4.2%	21.1%	15.5%	4.8%	6.3%		
Don't know Column %	16.5%	18.3%	5.3%	44.1%	29.4%	14.4%		