

The Lesson of Trafalgar:

Superior strategy, innovative tactics, and bold leadership can prevail even over larger numbers and greater resources.

Nationwide Issues Survey

March 2023

info@trf-grp.com thetrafalgargroup.org f The Trafalgar Group

Partnered with:



Nationwide Survey





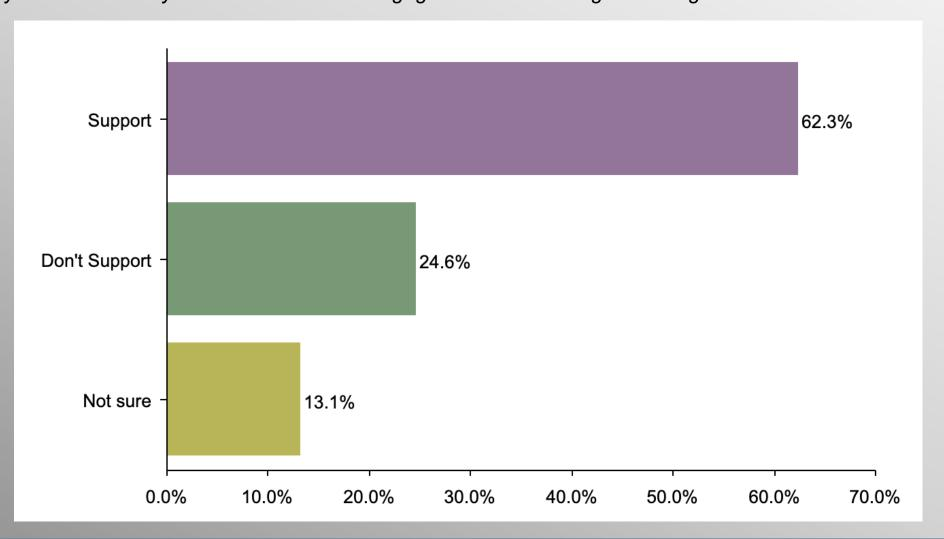
- Conducted 03/20/23 03/22/23
- 1081 Respondents
- Likely General Election Voters
- Response Rate: 1.44%
- Margin of Error: 2.9%
- Confidence: 95%
- Response Distribution: 50%
- Methodology: TheTrafalgarGroup.org/Polling-Methodology



Texas Border Proposal



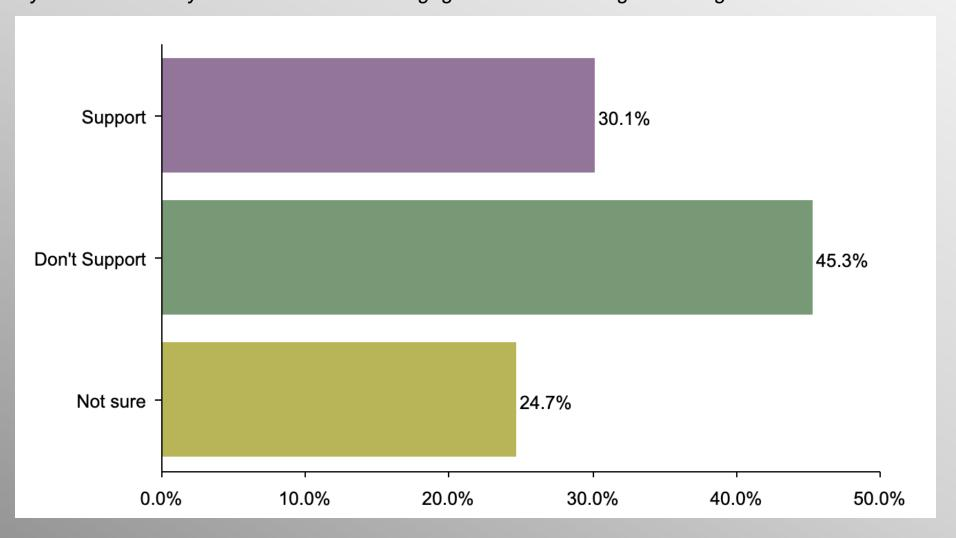




Texas Border Proposal (Democrat)



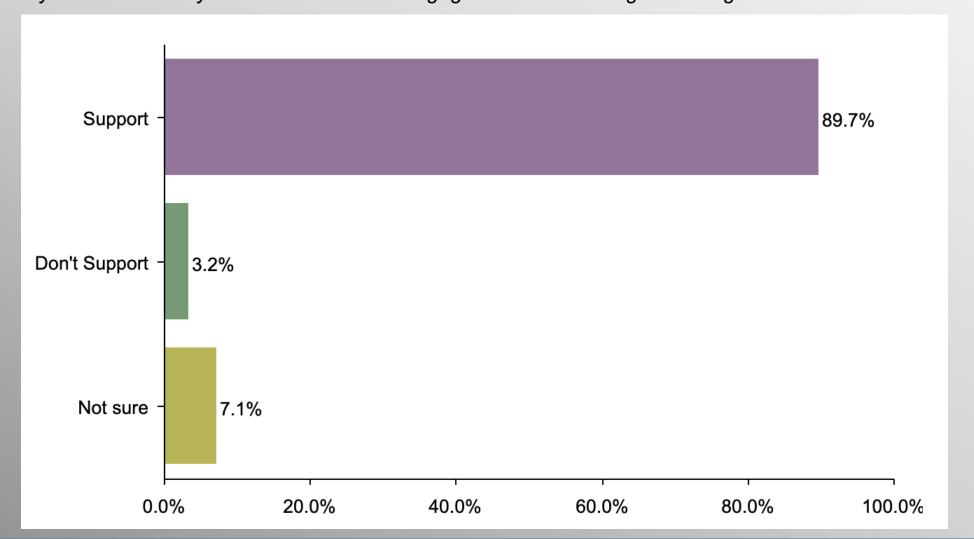




Texas Border Proposal (GOP)



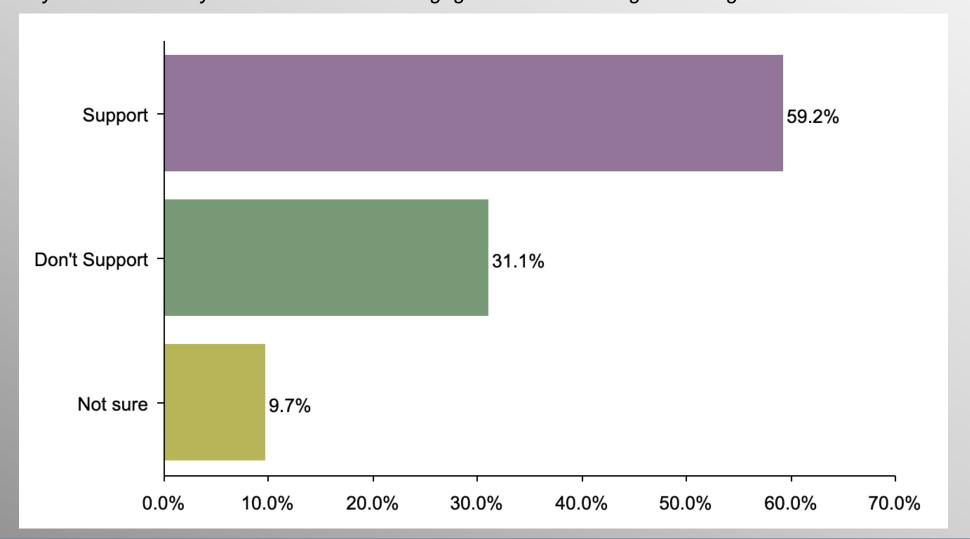




Texas Border Proposal (No Party/Other)



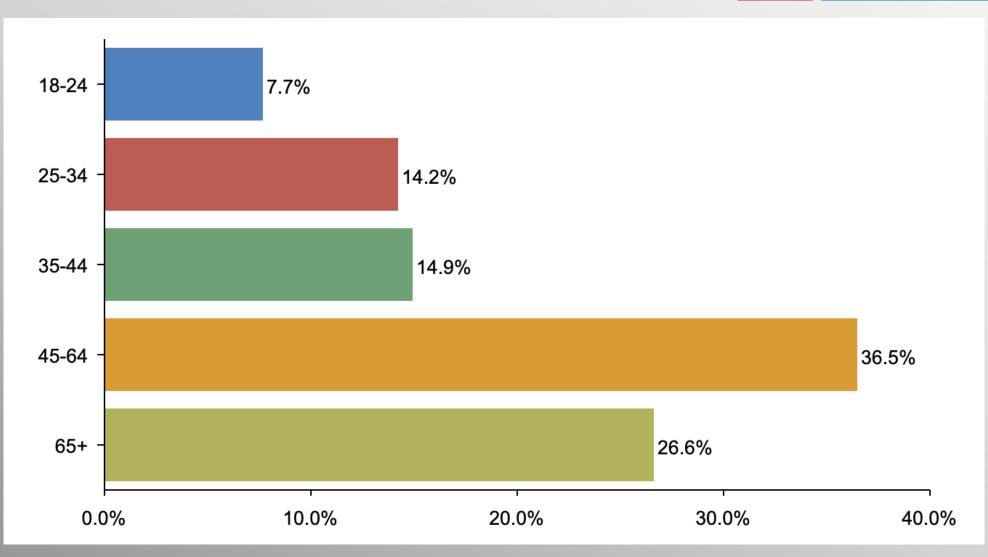




Age Participation



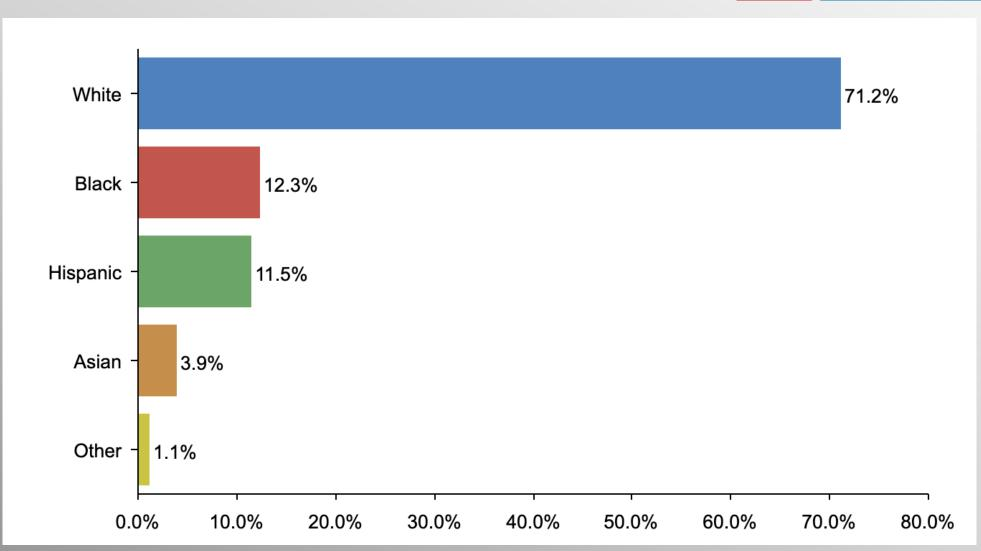




Ethnicity Participation



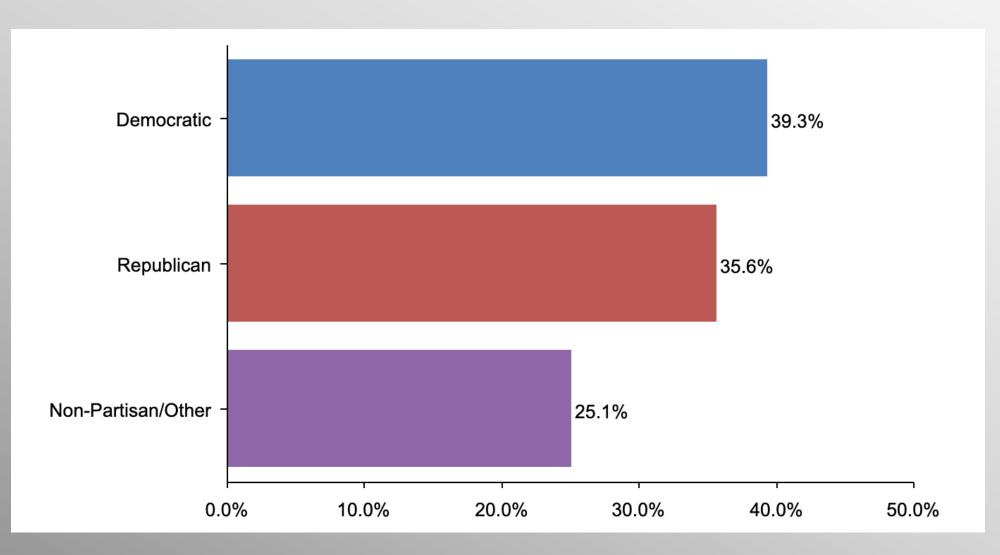




Party Participation



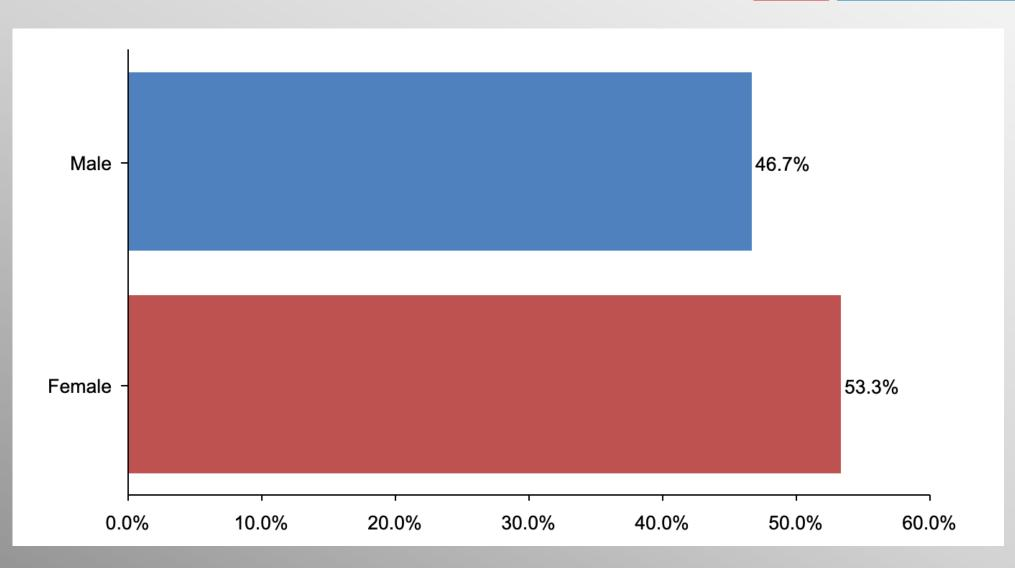




Gender Participation







Party Crosstab

	Party					
	Total	Democrat	No Party/Other	Republican		
Support	(2.20/	20.10/	F0 20/	80.70/		
Column % Don't Support	62.3%	30.1%	59.2%	89.7%		
Column %	24.6%	45.3%	31.1%	3.2%		
Not sure Column %	13.1%	24.7%	9.7%	7.1%		

AgeGender Crosstab

	Age				Gender				
	Total	18-24	25-34	35-44	45-64	65+	Total	Female	Male
Support Column %	62.3%	53.9%	43.8%	49.2%	67.6%	64.2%	62.3%	58.1%	66.5%
Don't Support Column %	24.6%	40.1%	49.8%	26.3%	20.9%	23.0%	24.6%	24.8%	24.4%
Not sure Column %	13.1%	5.9%	6.4%	24.5%	11.5%	12.8%	13.1%	17.2%	9.1%

Ethnicity Crosstab

	Ethnicity							
	Total	Asian	Black	Hispanic	Other	White		
Support Column %	62.3%	52.8%	36.9%	62.4%	72.0%	66.6%		
Don't Support Column %	24.6%	35.7%	49.2%	19.6%	19.2%	20.9%		
Not sure Column %	13.1%	11.5%	13.9%	18.0%	8.8%	12.5%		