

The Lesson of Trafalgar:

Superior strategy, innovative tactics, and bold leadership can prevail even over larger numbers and greater resources.

Nationwide Issues Survey

March 2023

info@trf-grp.com thetrafalgargroup.org f The Trafalgar Group

Partnered with:



Nationwide Survey





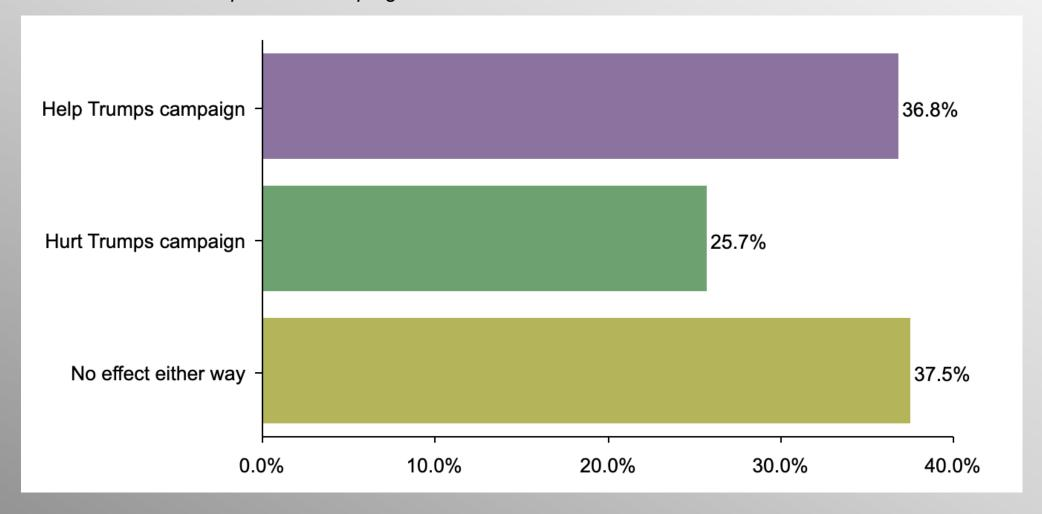
- Conducted 03/20/23 03/22/23
- 1081 Respondents
- Likely General Election Voters
- Response Rate: 1.44%
- Margin of Error: 2.9%
- Confidence: 95%
- Response Distribution: 50%
- Methodology: TheTrafalgarGroup.org/Polling-Methodology



Trump Indictment



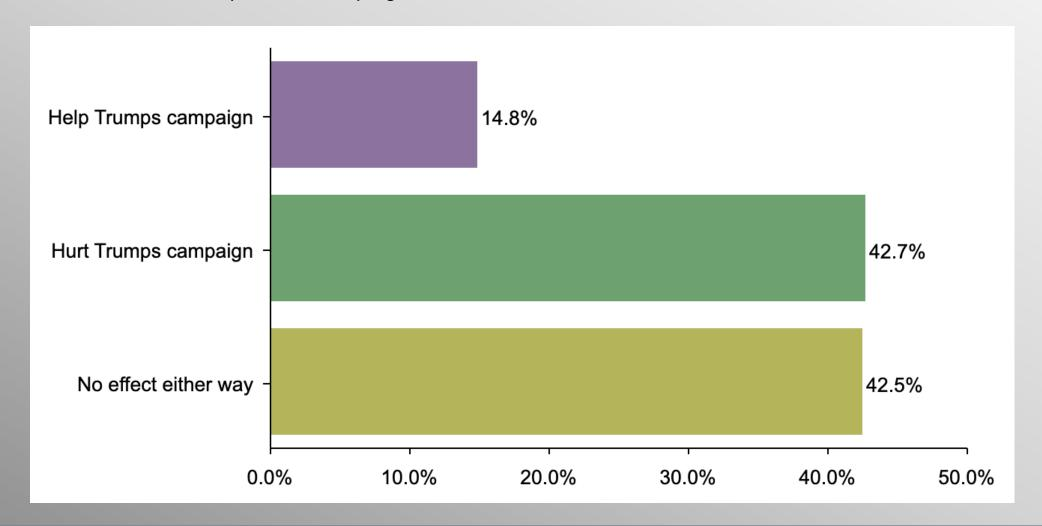




Trump Indictment (Democrat)



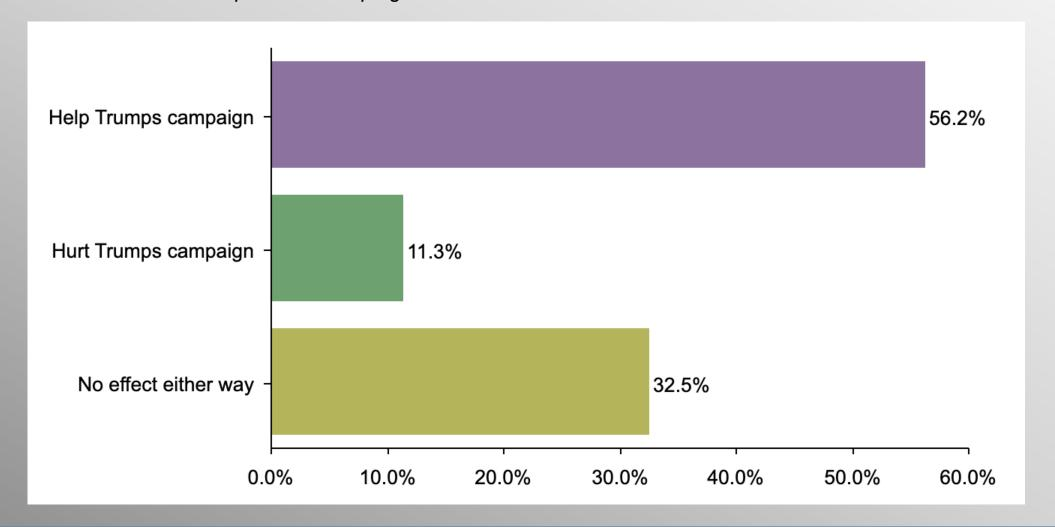




Trump Indictment (GOP)



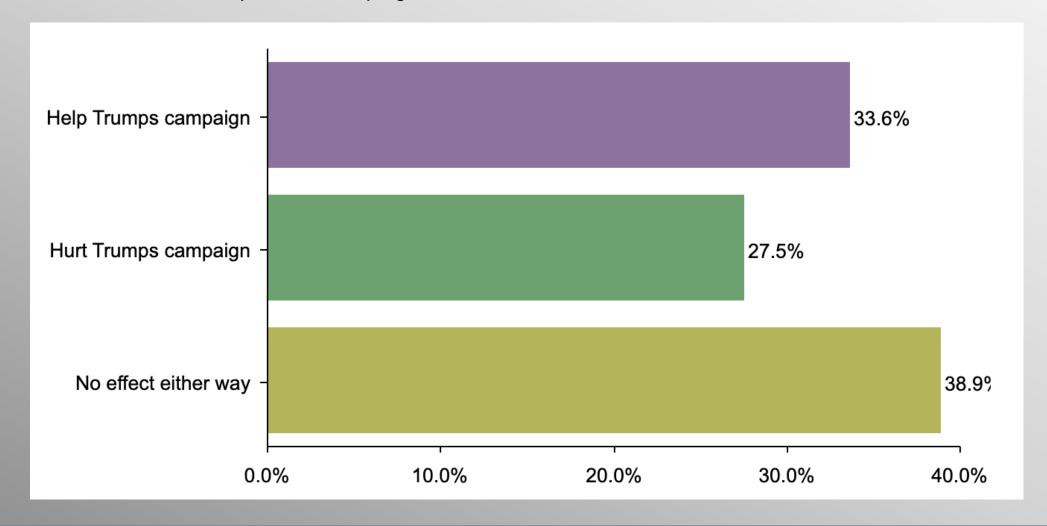




Trump Indictment (No Party/Other)



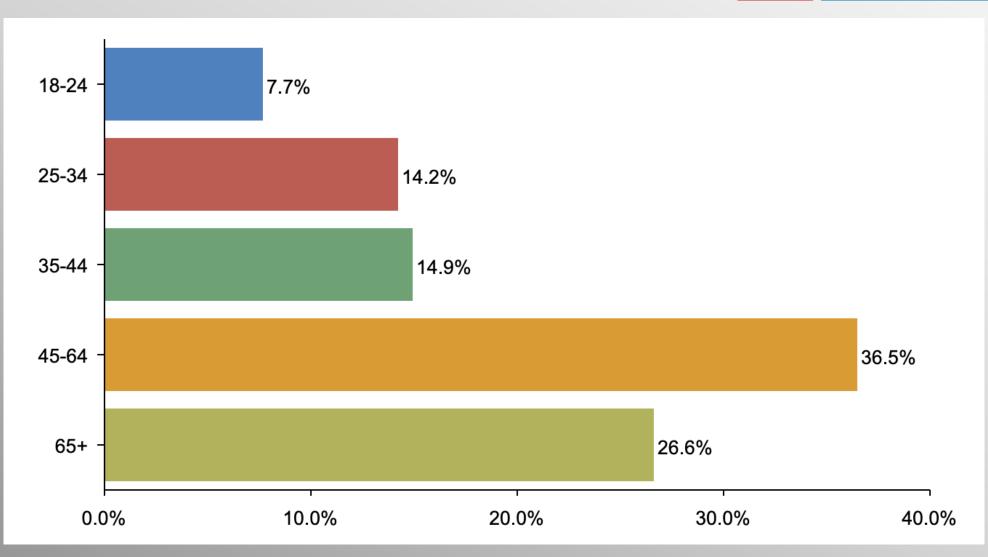




Age Participation



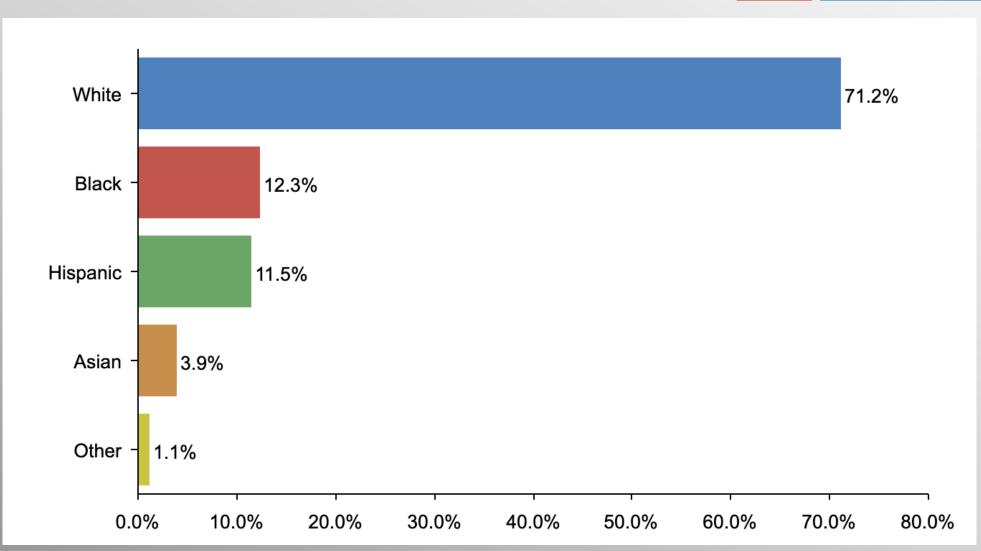




Ethnicity Participation



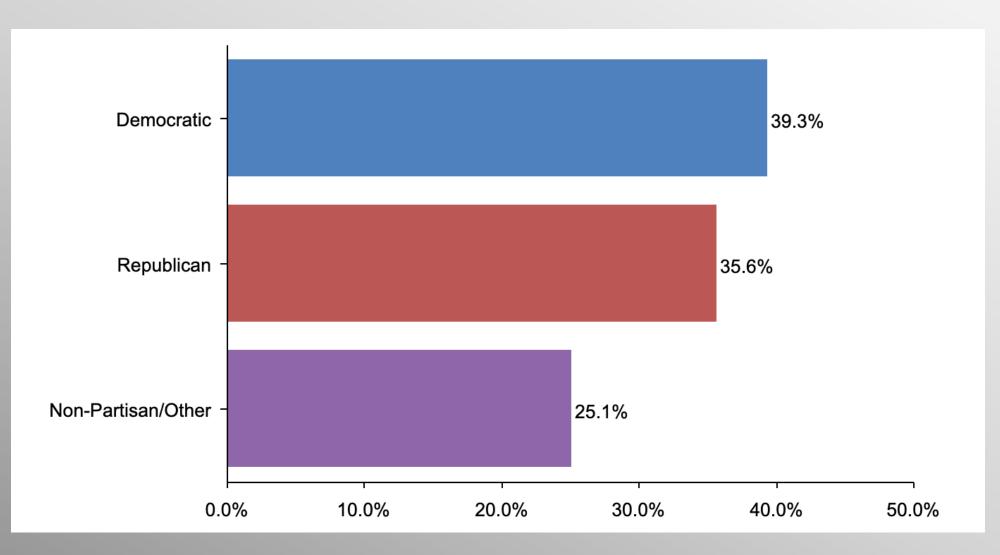




Party Participation



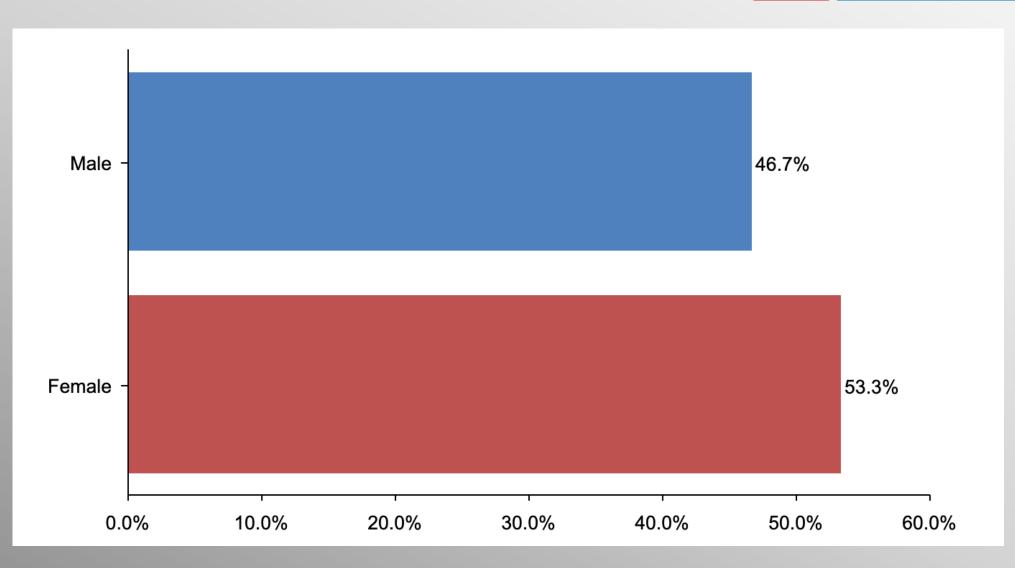




Gender Participation







Party Crosstab

	Party					
	Total	Democrat	No Party/Other	Republican		
Help Trumps campaign Column %	36.8%	14.8%	33.6%	56.2%		
Hurt Trumps campaign Column %	25.7%	42.7%	27.5%	11.3%		
No effect either way Column %	37.5%	42.5%	38.9%	32.5%		

AgeGender Crosstab

	Age				Gender				
	Total	18-24	25-34	35-44	45-64	65+	Total	Female	Male
Help Trumps campaign Column %	36.8%	28.8%	20.4%	18.2%	42.5%	39.5%	36.8%	31.9%	41.6%
Hurt Trumps campaign Column %	25.7%	6.7%	33.3%	34.0%	25.0%	24.4%	25.7%	26.7%	24.8%
No effect either way Column %	37.5%	64.5%	46.2%	47.8%	32.5%	36.1%	37.5%	41.4%	33.7%

Ethnicity Crosstab

	Ethnicity							
	Total	Asian	Black	Hispanic	Other	White		
Help Trumps campaign Column %	36.8%	37.3%	18.6%	42.1%	43.2%	38.8%		
Hurt Trumps campaign Column %	25.7%	20.7%	31.8%	18.3%	28.5%	25.9%		
No effect either way Column %	37.5%	41.9%	49.6%	39.6%	28.3%	35.4%		