

#### **The Lesson of Trafalgar:**

Superior strategy, innovative tactics, and bold leadership can prevail even over larger numbers and greater resources.

# Nationwide Issues Survey

May 2023

info@trf-grp.com thetrafalgargroup.org

- f The Trafalgar Group
- @trafalgar\_group

**Partnered with:** 



## **Nationwide Survey**





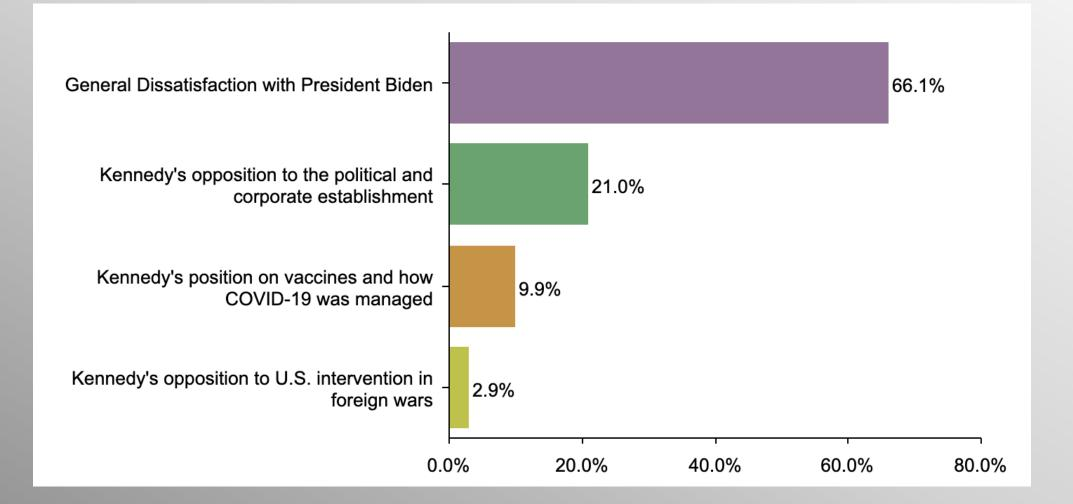
- Conducted 05/09/23 05/12/23
- 1087 Respondents
- Likely General Election Voters
- Response Rate: 1.45%
- Margin of Error: 2.9%
- Confidence: 95%
- Response Distribution: 50%
- Methodology: TheTrafalgarGroup.org/Polling-Methodology



# **RFK Jr. Support**



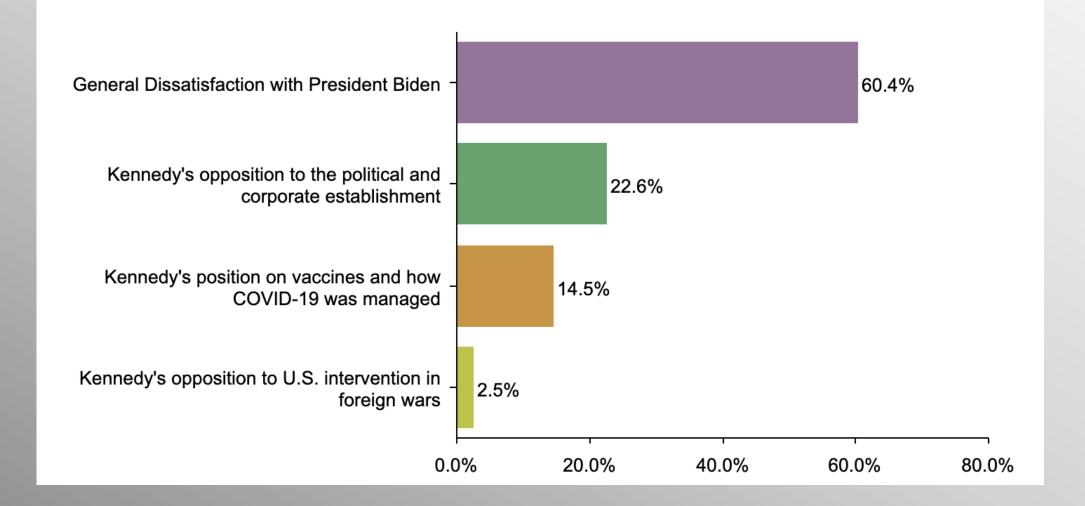




# RFK Jr. Support (Democrat)



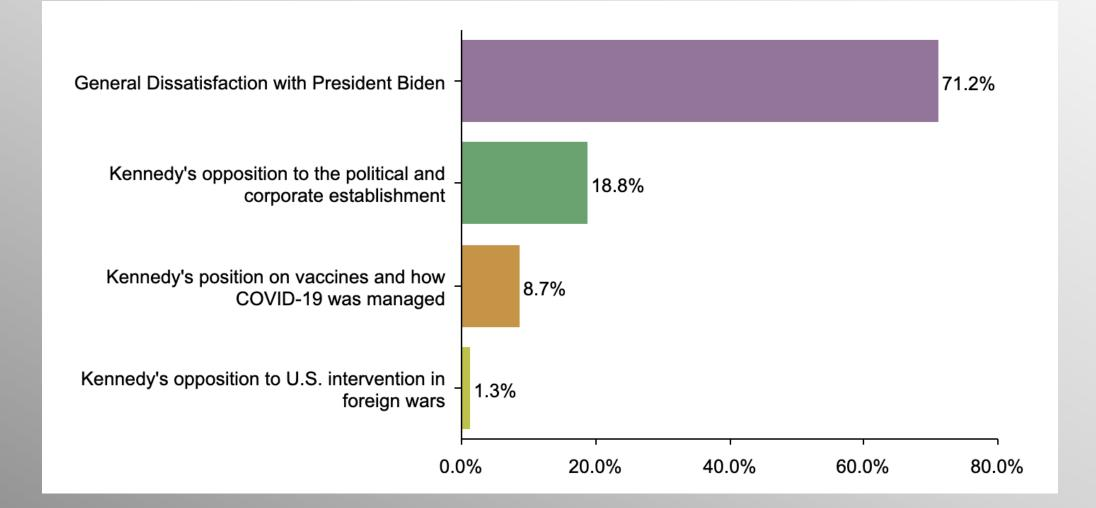




# RFK Jr. Support (GOP)



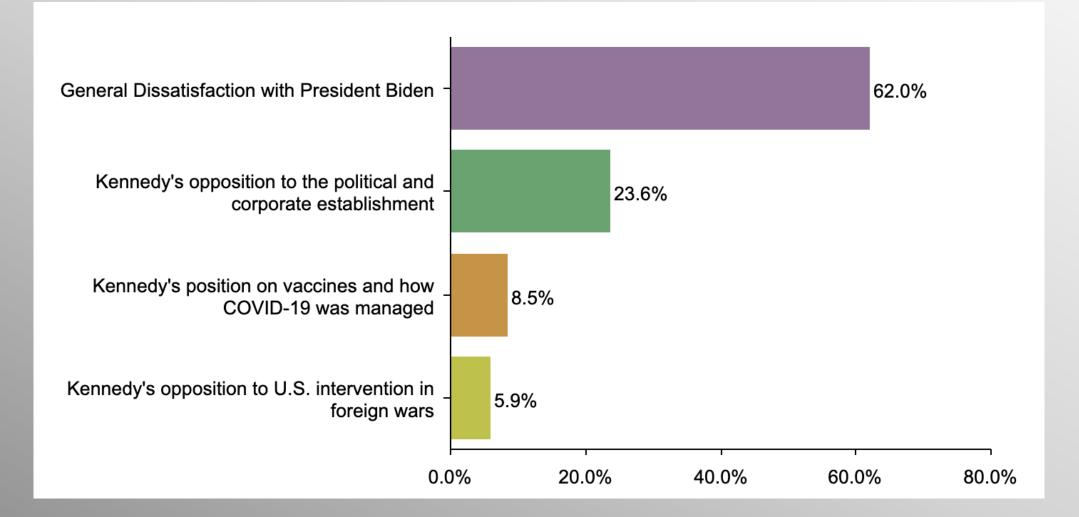




# **RFK Jr. Support (No Party/Other)**



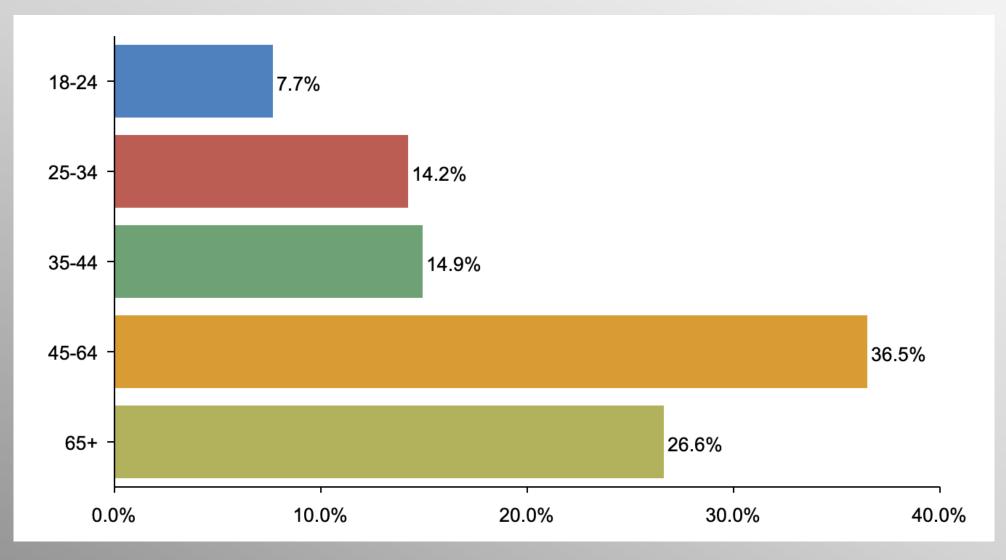




### Age Participation



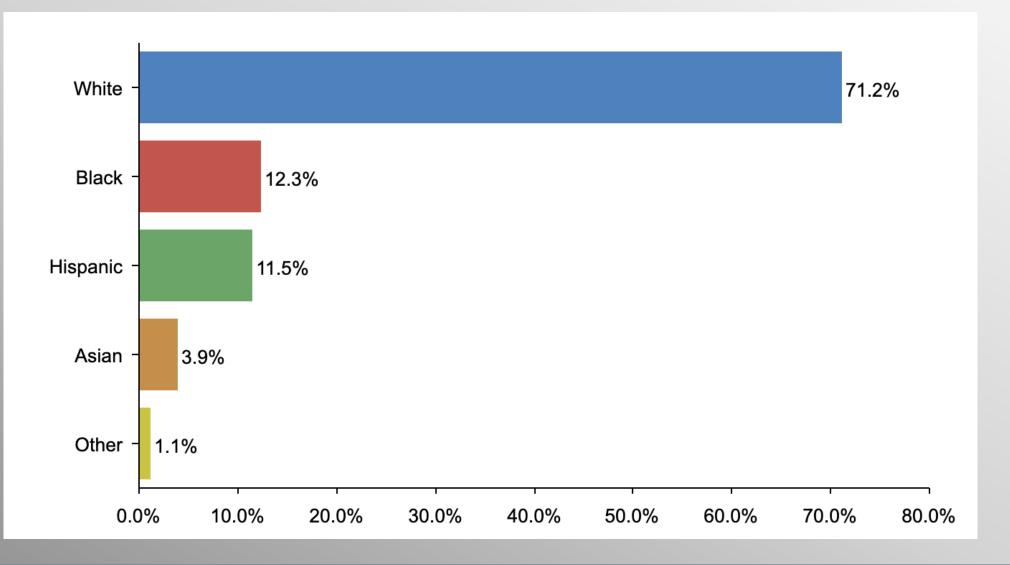




### **Ethnicity Participation**



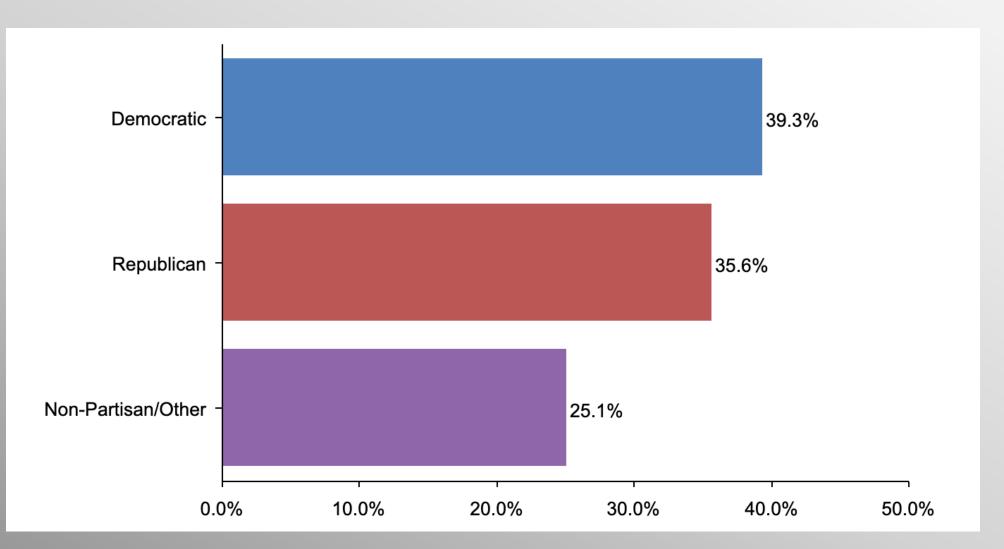




### **Party Participation**



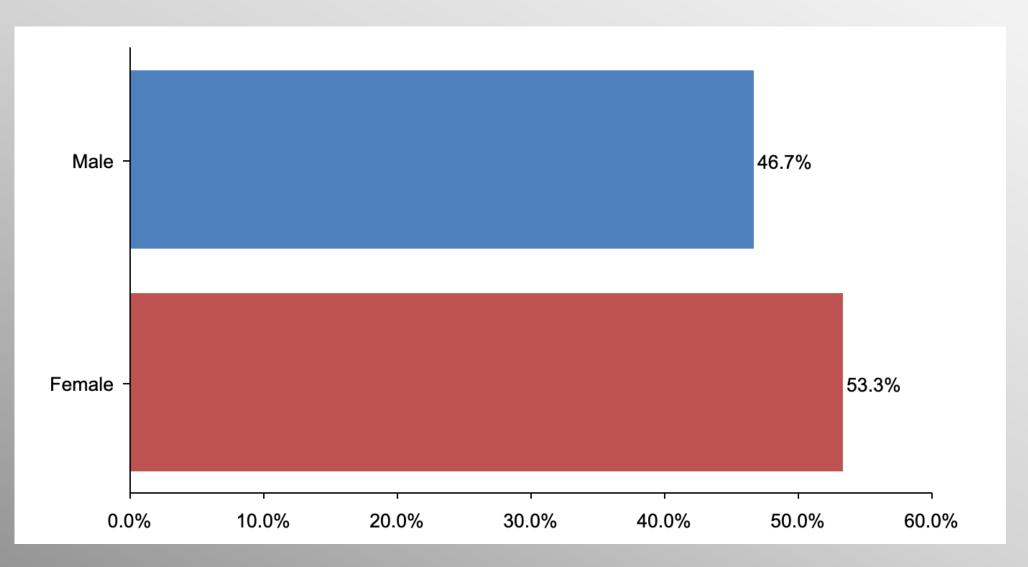




### **Gender Participation**







#### Party Crosstabs

	Party						
	Total	Democrat	No Party/Other	Republican			
General Dissatisfaction with President Biden							
Column %	66.1%	60.4%	62.0%	71.2%			
Kennedy's opposition to the political and corporate establishment							
Column %	21.0%	22.6%	23.6%	18.8%			
Kennedy's opposition to U.S. intervention in foreign wars	2.00/	2.50	5.00/	1.00/			
Column %	2.9%	2.5%	5.9%	1.3%			
Kennedy's position on vaccines and how COVID-19 was managed							
Column %	9.9%	14.5%	8.5%	8.7%			

#### AgeGender Crosstabs

	Age				Gender				
	Total	18-24	25-34	35-44	45-64	65+	Total	Female	Male
General Dissatisfaction with President Biden									
Column %	66.1%	72.9%	64.6%	52.3%	70.9%	67.8%	66.1%	64.9%	67.2%
Kennedy's opposition to the political and corporate establishment Column %	21.0%	0.0%	23.5%	35.9%	18.5%	16.5%	21.0%	21.0%	21.1%
Kennedy's opposition to U.S. intervention in foreign wars Column %	2.9%	0.0%	0.0%	4.6%	2.2%	3.9%	2.9%	4.1%	1.8%
Kennedy's position on vaccines and how COVID-19 was managed Column %	9.9%	27.1%	11.9%	7.1%	8.4%	11.7%	9.9%	10.0%	9.9%

#### Ethnicity Crosstabs

	Ethnicity						
	Total	Asian	Black	Hispanic	White	Other	
General Dissatisfaction with President Biden Column %	66.1%	55.6%	70.3%	58.1%	68.1%	34.5%	
Kennedy's opposition to the political and corporate establishment Column %	21.0%	16.9%	18.1%	35.3%	19.0%	35.6%	
Kennedy's opposition to U.S. intervention in foreign wars Column %	2.9%	0.0%	11.6%	2.7%	2.3%	0.0%	
Kennedy's position on vaccines and how COVID-19 was managed Column %	9.9%	27.5%	0.0%	4.0%	10.7%	29.9%	