

The Lesson of Trafalgar:

Superior strategy, innovative tactics, and bold leadership can prevail even over larger numbers and greater resources.

Nationwide Issues Survey

June 2023

info@trf-grp.com thetrafalgargroup.org f The Trafalgar Group

@trafalgar_group

Partnered with:



Nationwide Survey





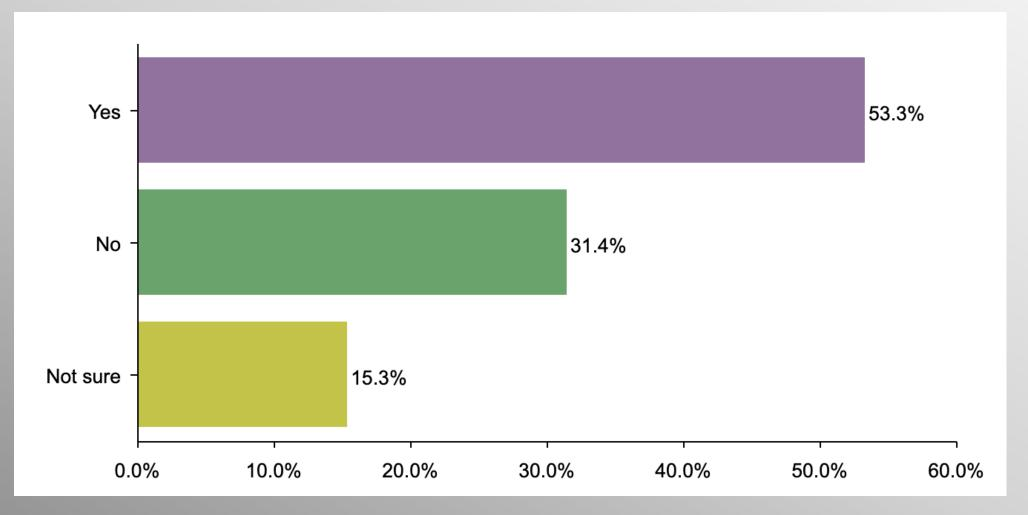
- Conducted 06/05/23 06/09/23
- 1088 Respondents
- Likely General Election Voters
- Response Rate: 1.45%
- Margin of Error: 2.9%
- Confidence: 95%
- Response Distribution: 50%
- Methodology: TheTrafalgarGroup.org/Polling-Methodology



Biden Family



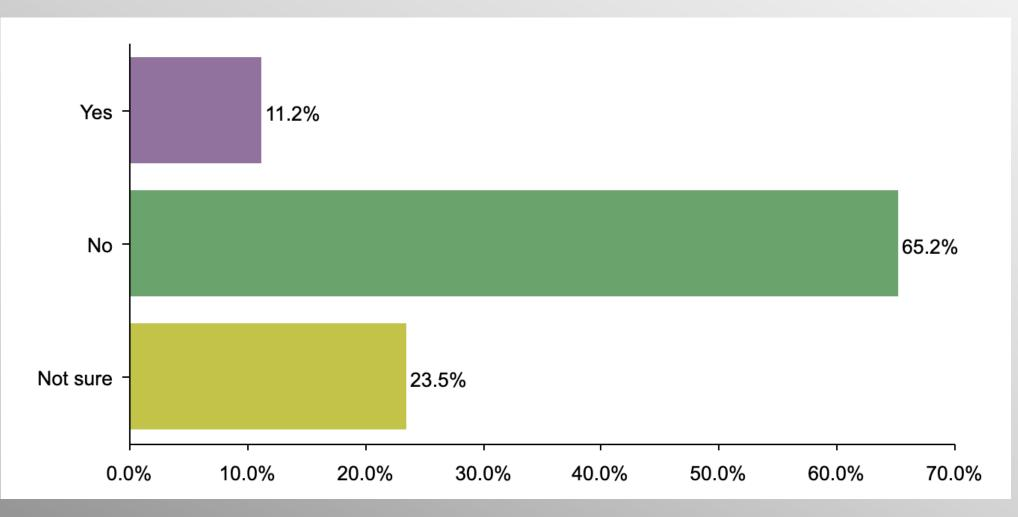
CONVENTION of STATES ACTION



Biden Family (Democrat)



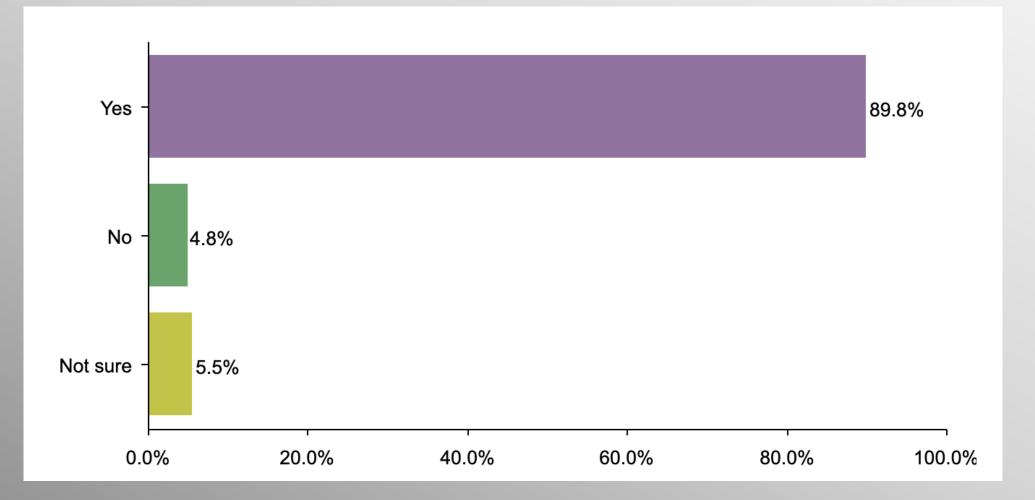
CONVENTION of STATES ACTION



Biden Family (GOP)



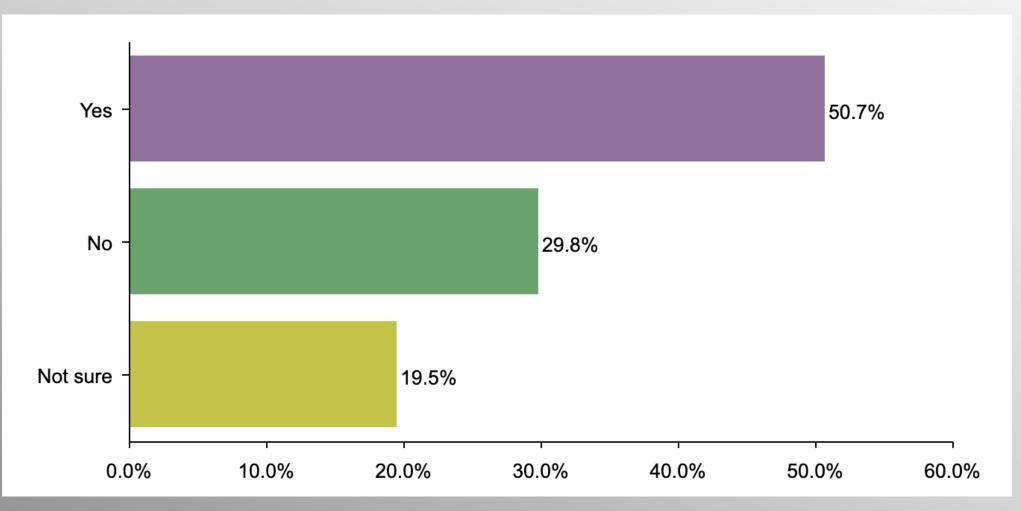
CONVENTION of STATES ACTION



Biden Family (No Party/Other)



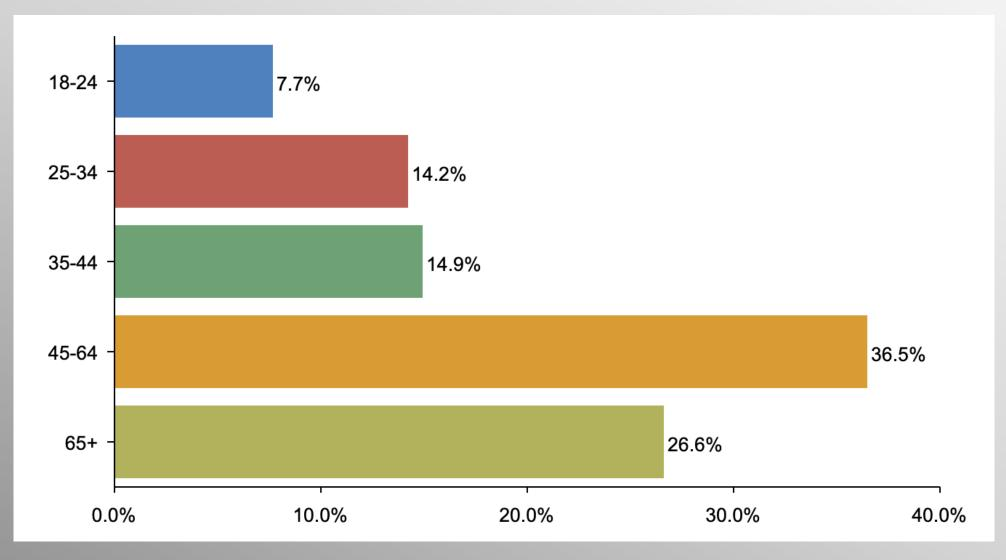
CONVENTION of STATES ACTION



Age Participation



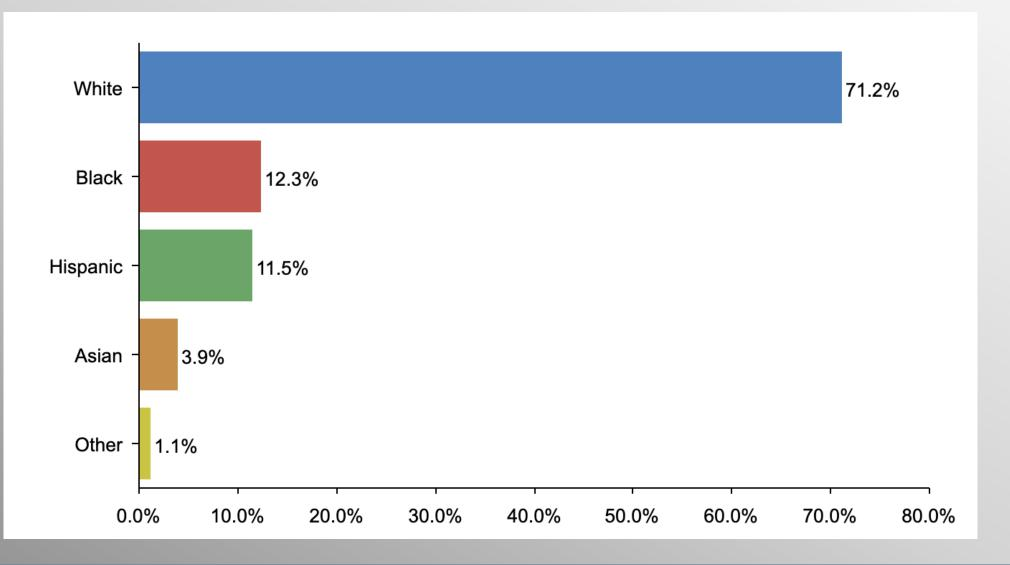




Ethnicity Participation



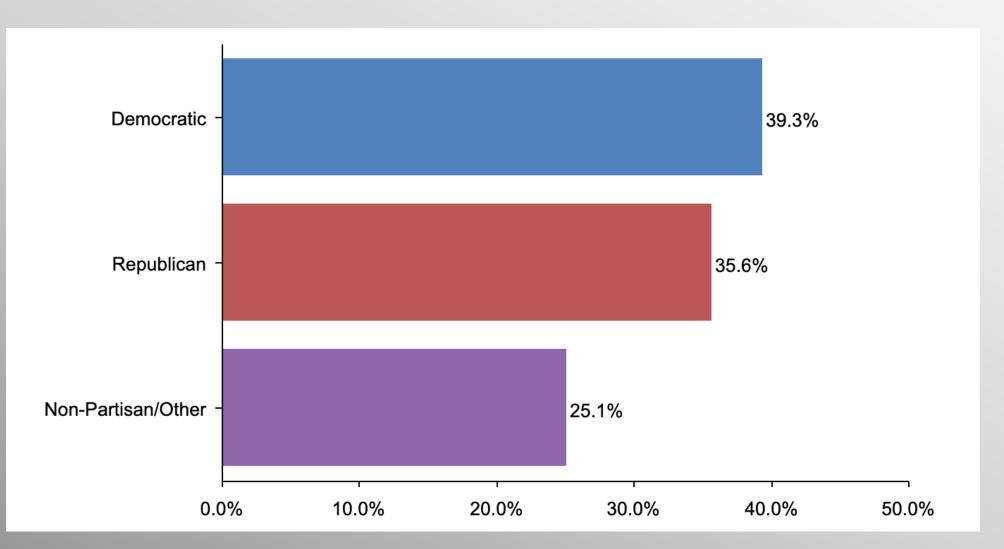




Party Participation



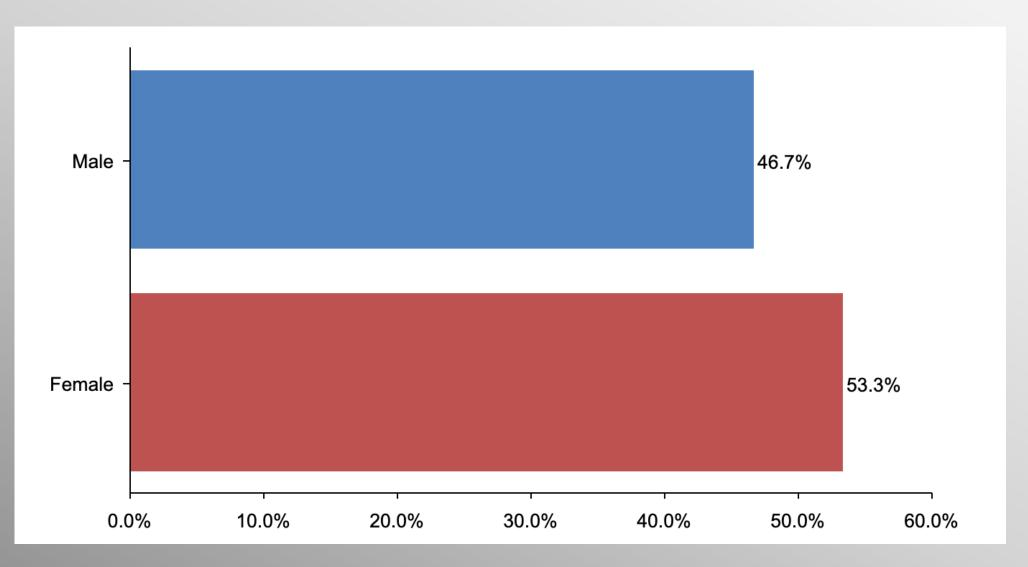




Gender Participation







	Party					
	Total	Republican	Democrat	No Party/Other		
Yes						
Column %	53.3%	89.8%	11.2%	50.7%		
No						
Column %	31.4%	4.8%	65.2%	29.8%		
Not sure						
Column %	15.3%	5.5%	23.5%	19.5%		

	Age				Gender				
	Total	18-24	25-34	35-44	45-64	65+	Total	Female	Male
Yes Column %	53.3%	40.3%	53.9%	38.4%	61.1%	48.7%	53.3%	51.4%	55.4%
No Column %	31.4%	40.6%	27.0%	30.5%	27.2%	38.6%	31.4%	29.9%	32.9%
Not sure Column %	15.3%	19.1%	19.1%	31.1%	11.7%	12.7%	15.3%	18.7%	11.7%

	Ethnicity						
	Total	Asian	Black	Hispanic	Other	White	
Yes Column %	53.3%	61.0%	35.7%	49.3%	61.4%	56.0%	
No Column %	31.4%	24.9%	38.0%	26.5%	28.4%	31.3%	
Not sure Column %	15.3%	14.1%	26.3%	24.2%	10.1%	12.8%	