

The Lesson of Trafalgar:

Superior strategy, innovative tactics, and bold leadership can prevail even over larger numbers and greater resources.

Nationwide Issues Survey

June 2023

info@trf-grp.com thetrafalgargroup.org f The Trafalgar Group

Partnered with:



Nationwide Survey





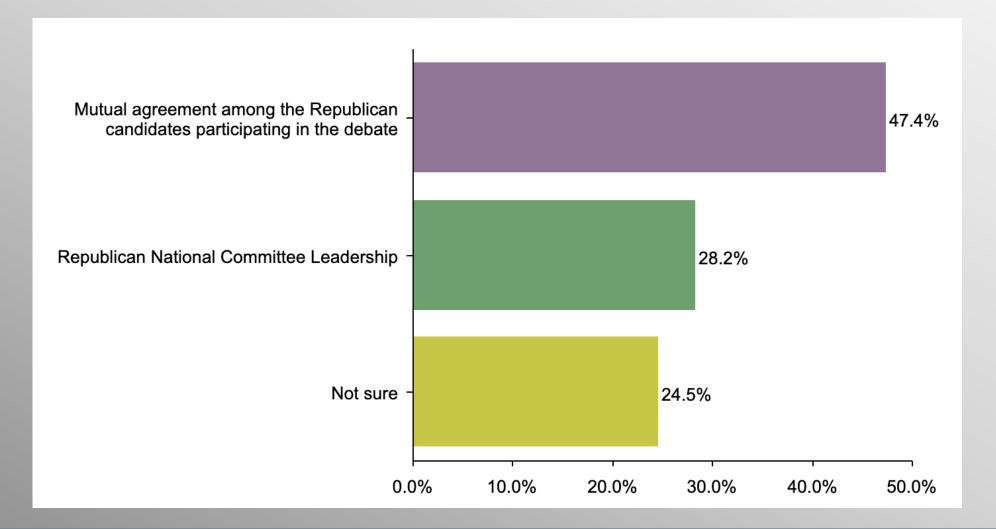
- Conducted 06/05/23 06/09/23
- 1088 Respondents
- Likely General Election Voters
- Response Rate: 1.45%
- Margin of Error: 2.9%
- Confidence: 95%
- Response Distribution: 50%
- Methodology: TheTrafalgarGroup.org/Polling-Methodology



GOP Debates



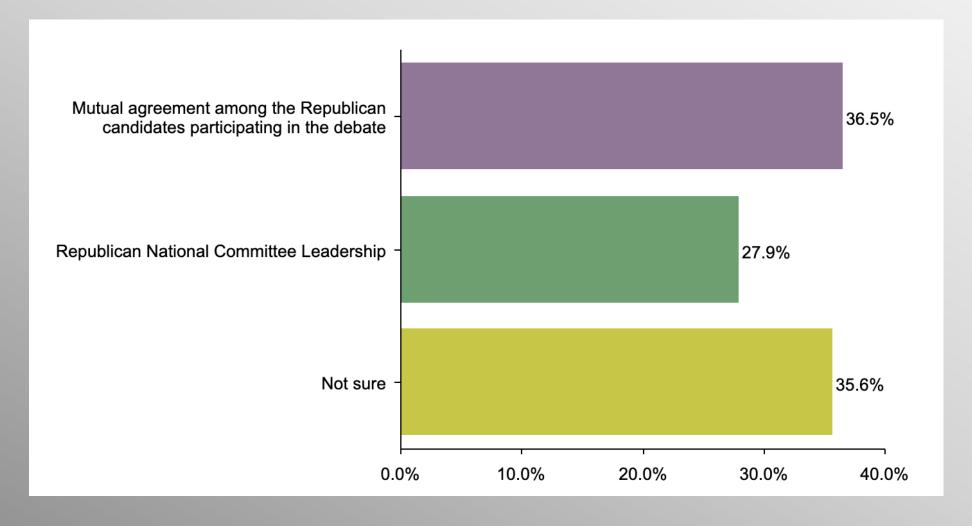




GOP Debates (Democrat)



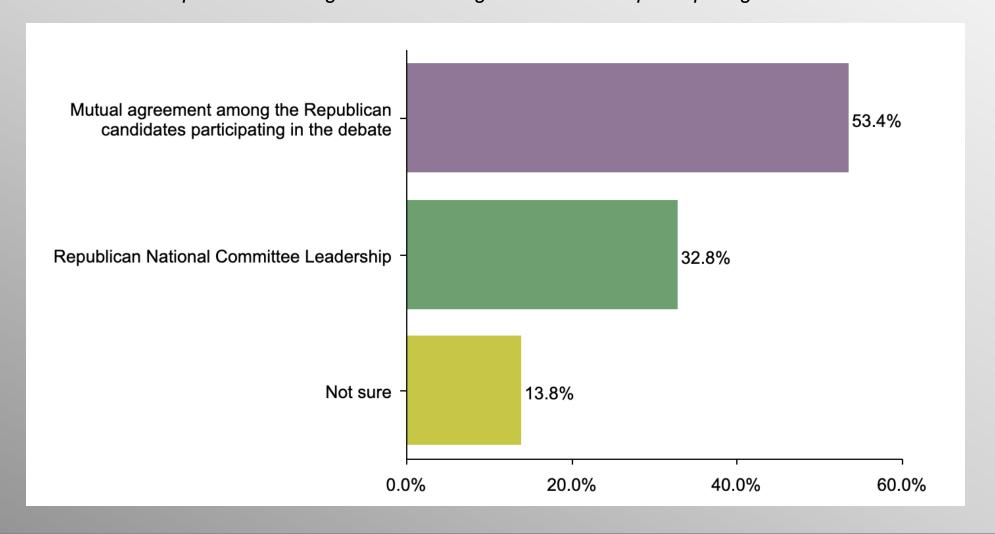




GOP Debates (GOP)



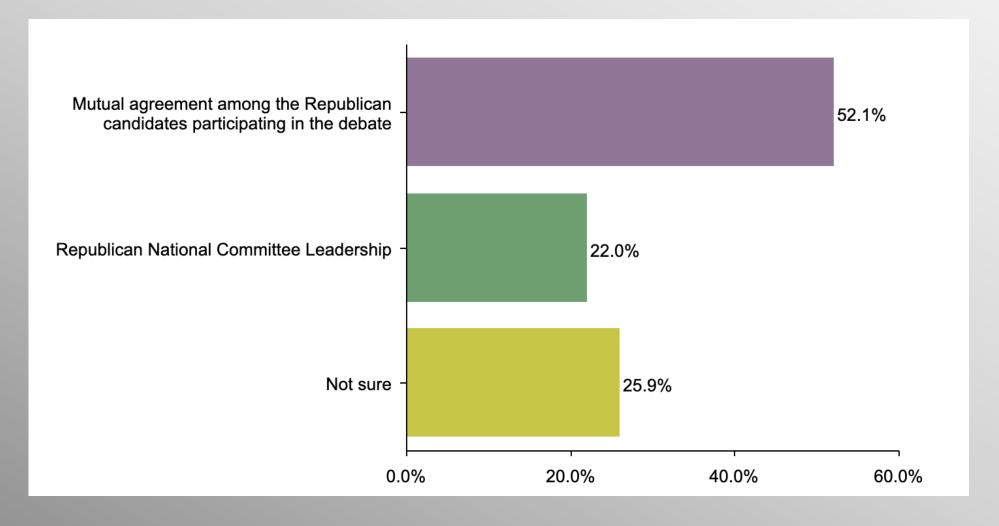




GOP Debates (No Party/Other)



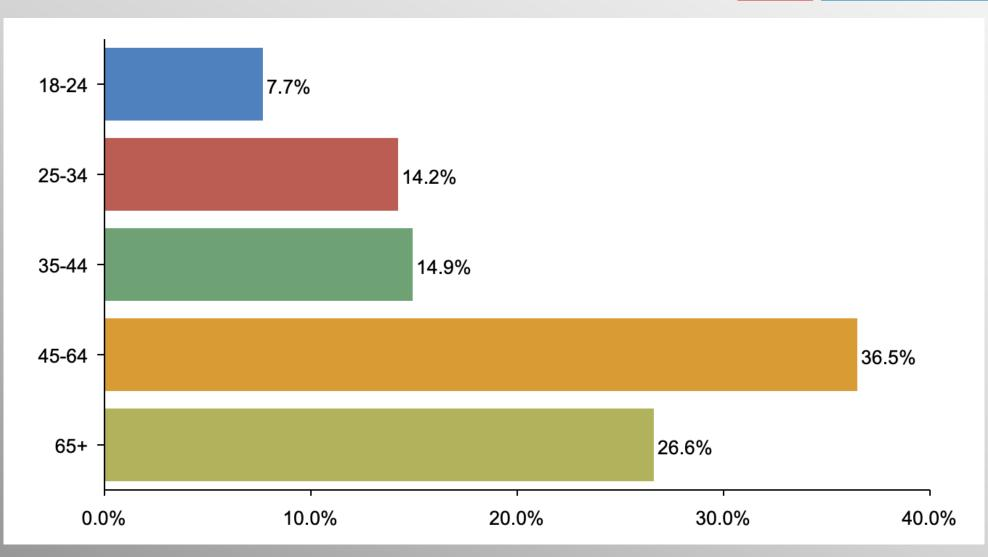




Age Participation



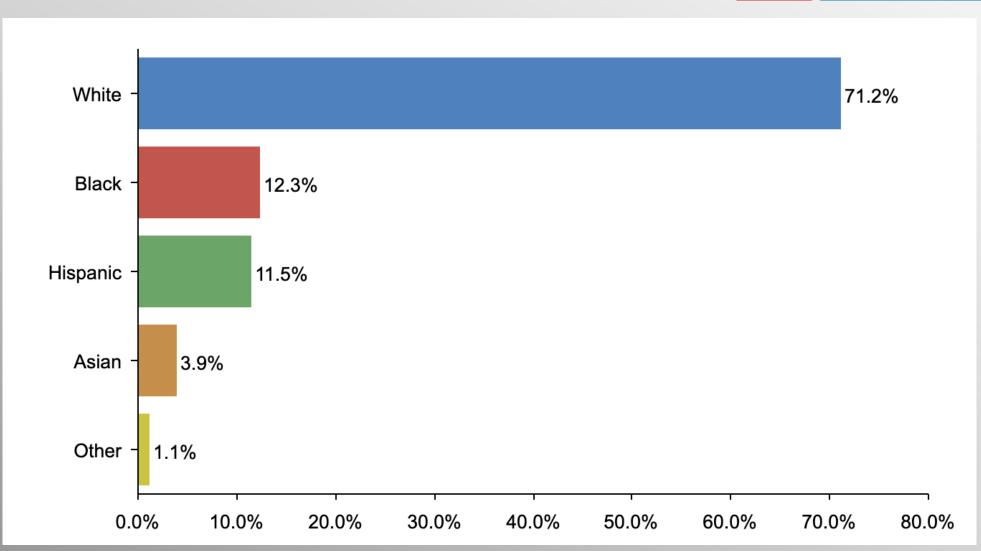




Ethnicity Participation



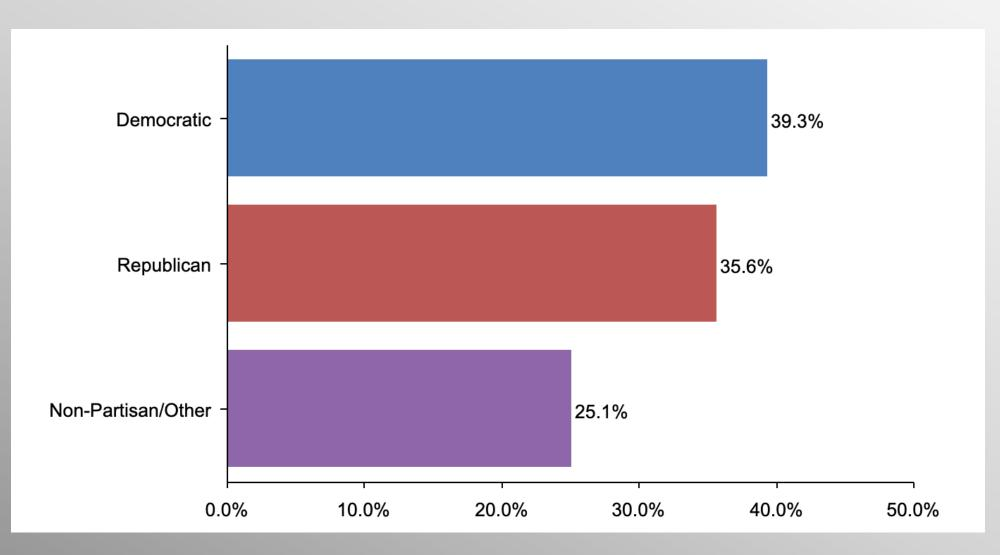




Party Participation



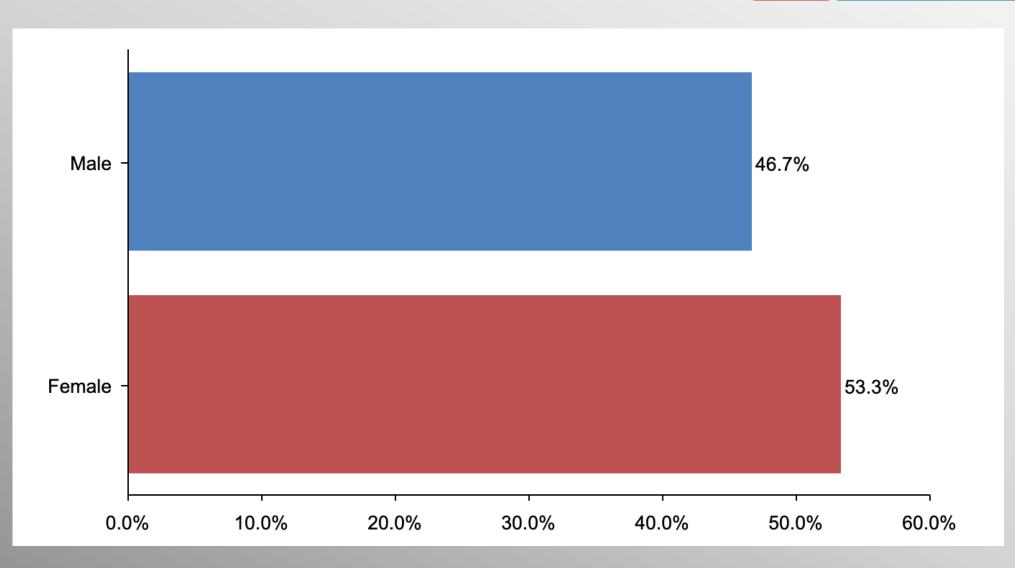




Gender Participation







Party Crosstabs

	Party				
	Total	Republican	Democrat	No Party/Other	
Mutual agreement among the Republican candidates participating in the debate					
Column %	47.4%	53.4%	36.5%	52.1%	
Republican National Committee Leadership Column %	28.2%	32.8%	27.9%	22.0%	
Not sure Column %	24.5%	13.8%	35.6%	25.9%	

AgeGender Crosstabs

	Age				Gender				
	Total	18-24	25-34	35-44	45-64	65+	Total	Female	Male
Mutual agreement among the Republican candidates participating in the debate Column %	47.4%	21.9%	38.6%	37.0%	53.8%	46.9%	47.4%	46.9%	47.9%
Republican National Committee Leadership Column %	28.2%	20.9%	22.9%	32.0%	27.4%	29.7%	28.2%	27.8%	28.6%
Not sure	24.5%	57.2%	38.4%	31.0%	18.9%	23.3%	24.5%	25.3%	23.6%

Ethnicity Crosstabs

	Ethnicity						
	Total	Asian	Black	Hispanic	Other	White	
Mutual agreement among the Republican candidates participating in the debate Column %	47.4%	47.9%	33.4%	47.5%	59.4%	49.3%	
Republican National Committee Leadership Column %	28.2%	31.2%	32.7%	32.5%	17.2%	27.0%	
Not sure Column %	24.5%	20.9%	33.9%	20.0%	23.4%	23.7%	