

### The Lesson of Trafalgar:

Superior strategy, innovative tactics, and bold leadership can prevail even over larger numbers and greater resources.

# Nationwide Issues Survey

**June 2023** 

info@trf-grp.com thetrafalgargroup.org f The Trafalgar Group

**y** @trafalgar\_group

Partnered with:



# **Nationwide Survey**





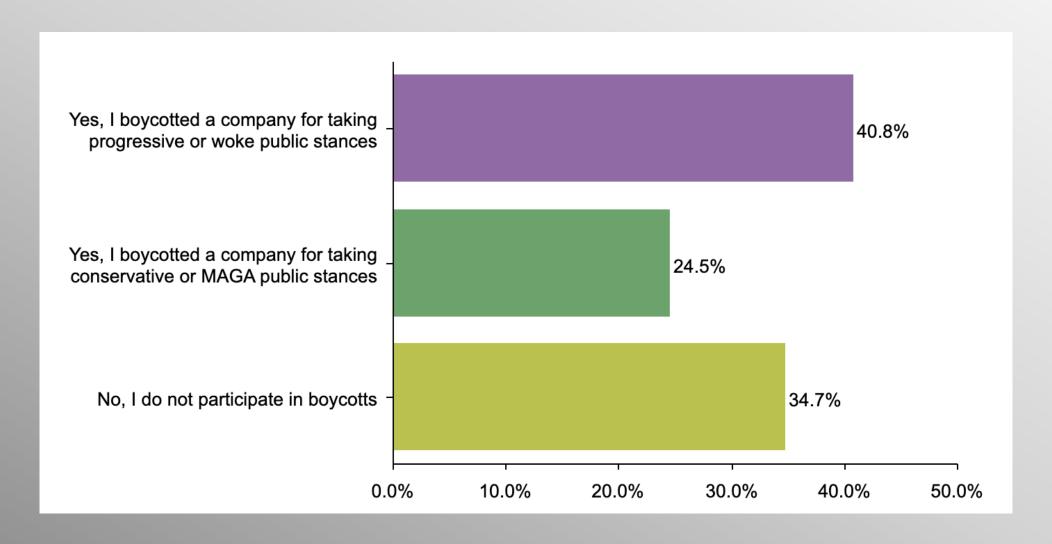
- Conducted 06/05/23 06/09/23
- 1088 Respondents
- Likely General Election Voters
- Response Rate: 1.45%
- Margin of Error: 2.9%
- Confidence: 95%
- Response Distribution: 50%
- Methodology: TheTrafalgarGroup.org/Polling-Methodology



### **Boycotts**



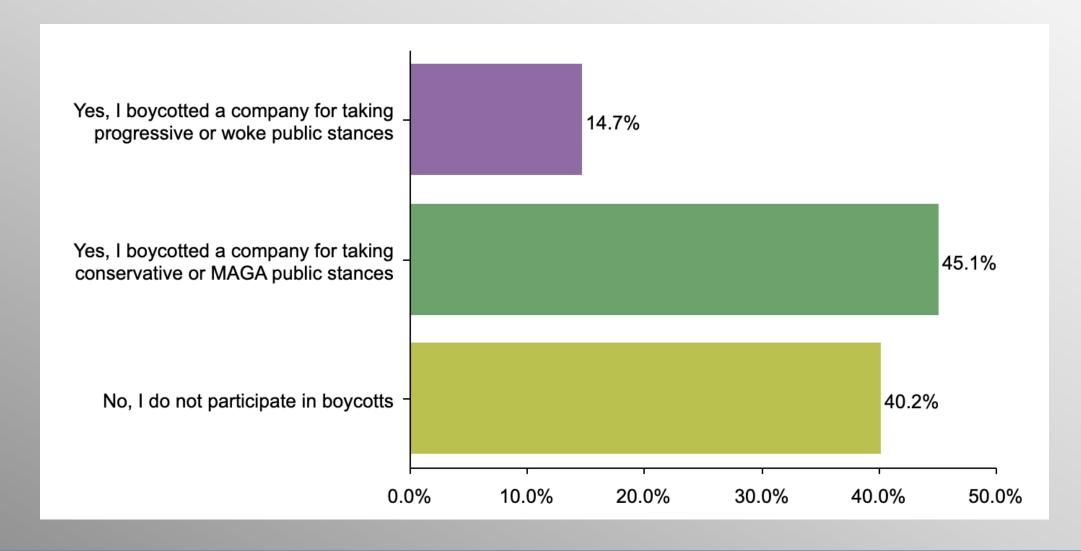




# **Boycotts (Democrat)**



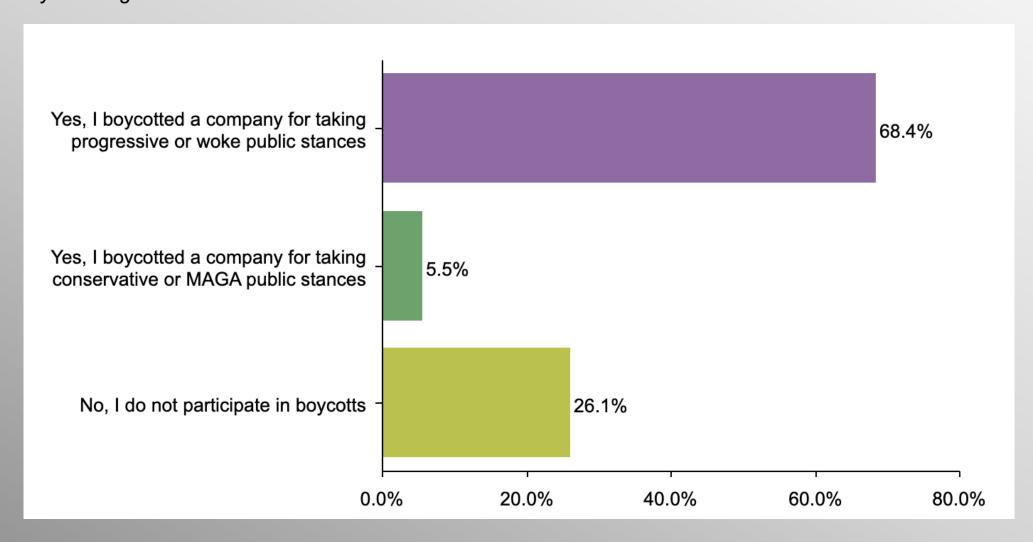




# **Boycotts (GOP)**



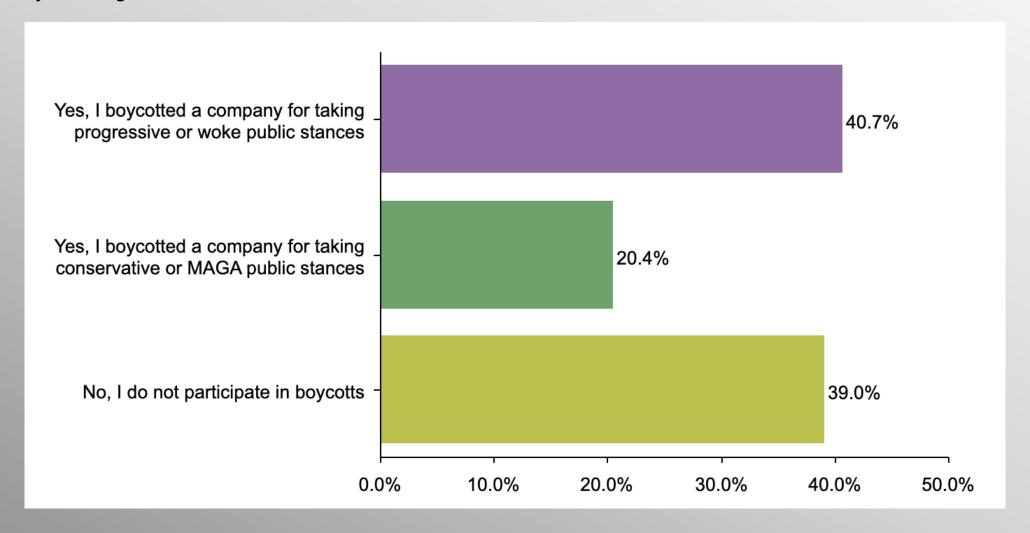




# **Boycotts (No Party/Other)**



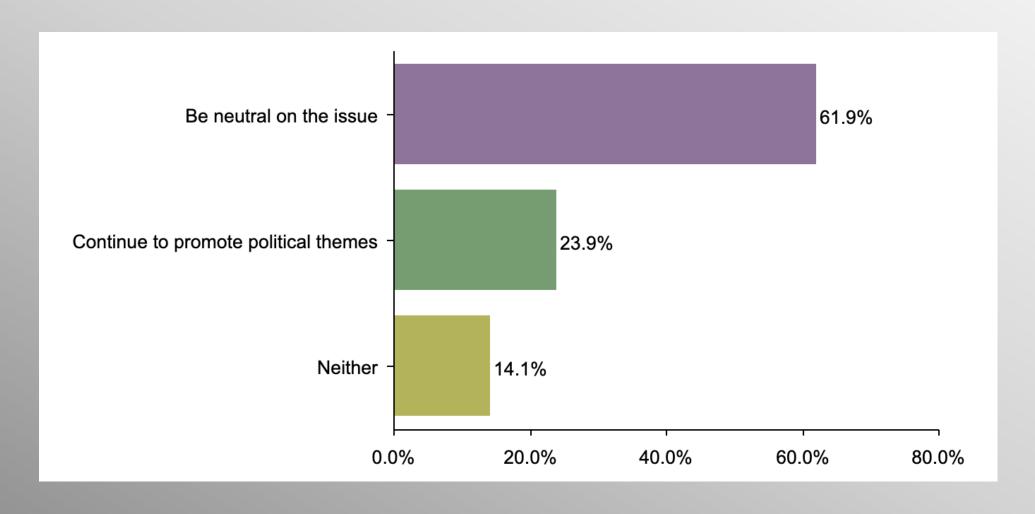




### **Politics in Business**



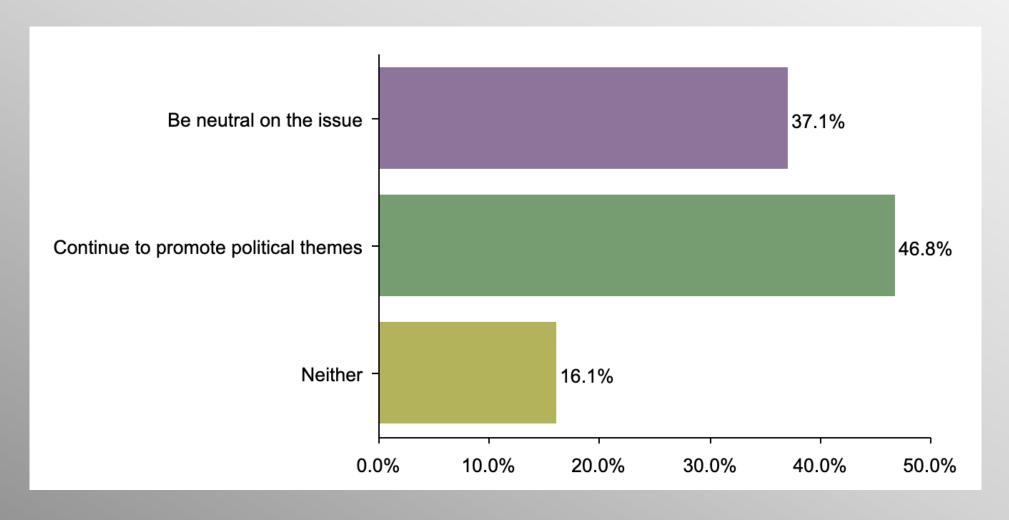




## **Politics in Business (Democrat)**



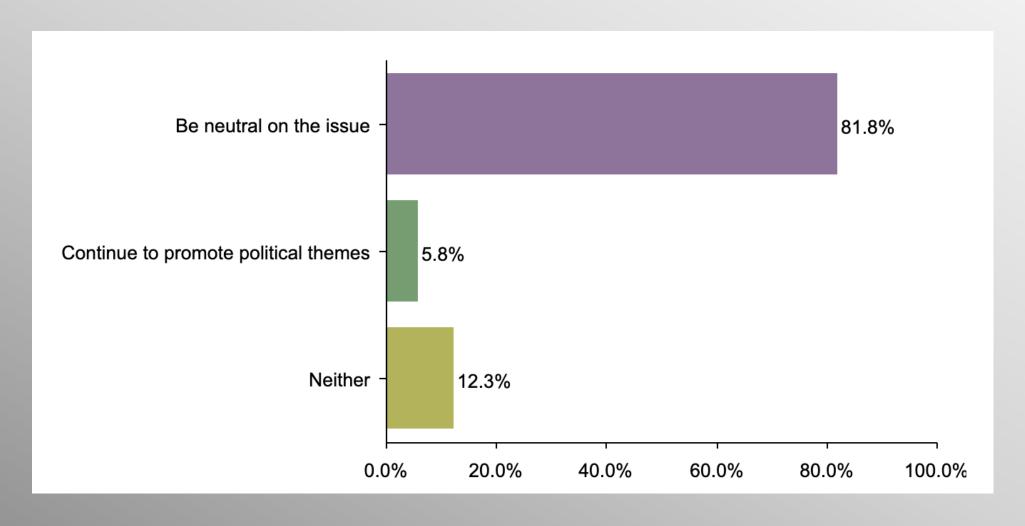




## Politics in Business (GOP)



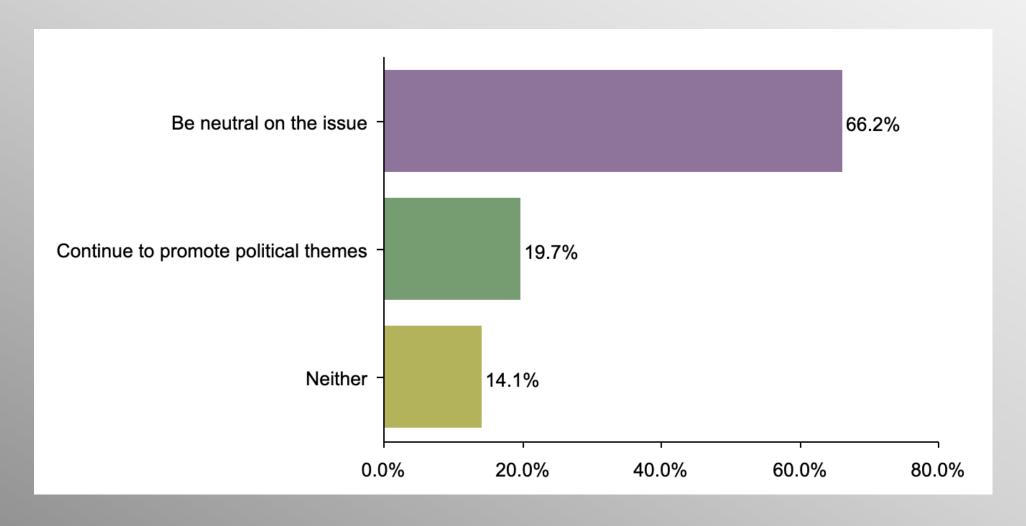




# Politics in Business (No Party/Other)



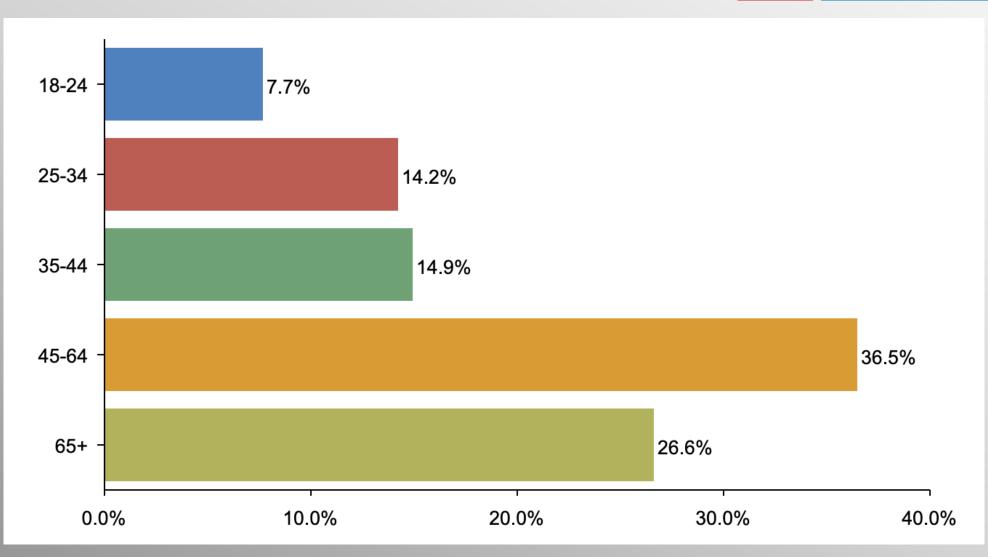




# Age Participation



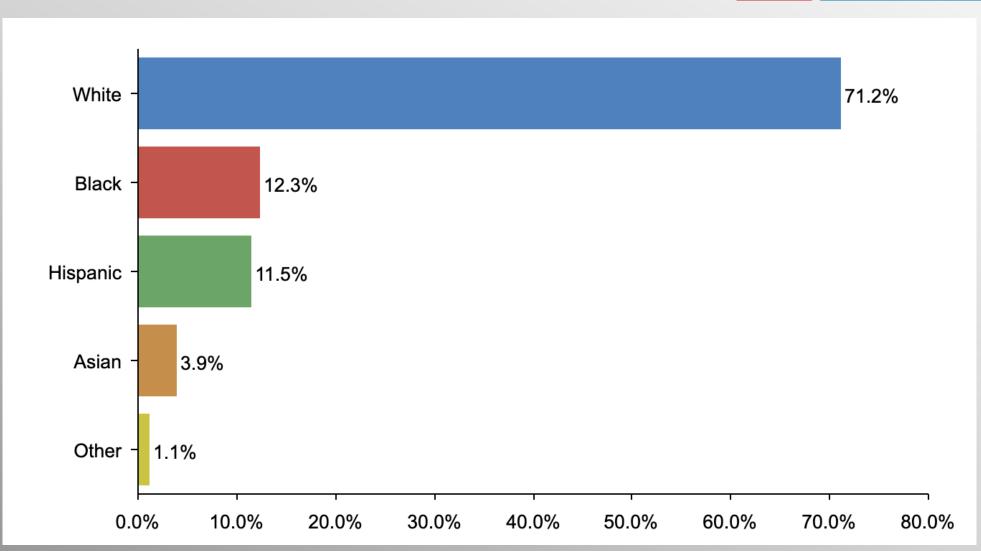




# **Ethnicity Participation**



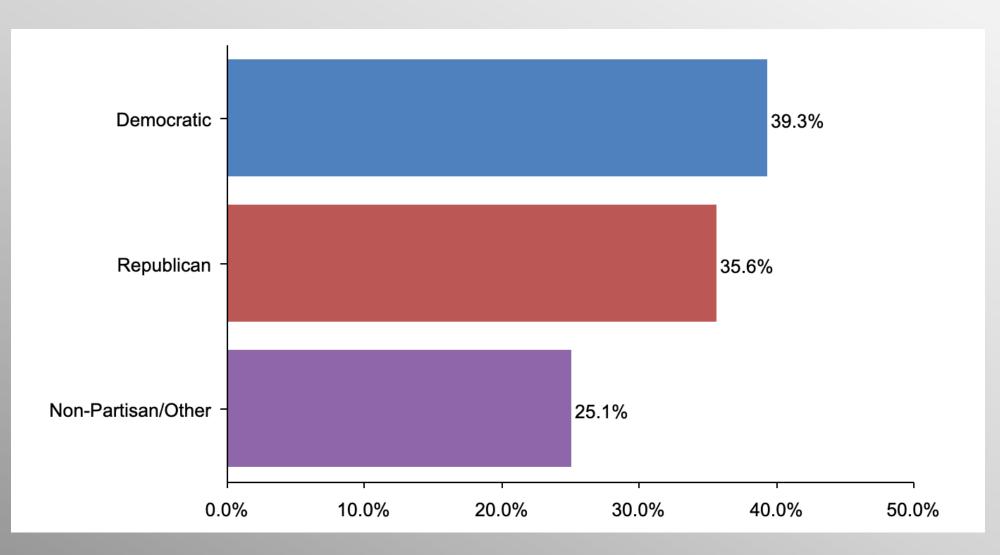




# **Party Participation**



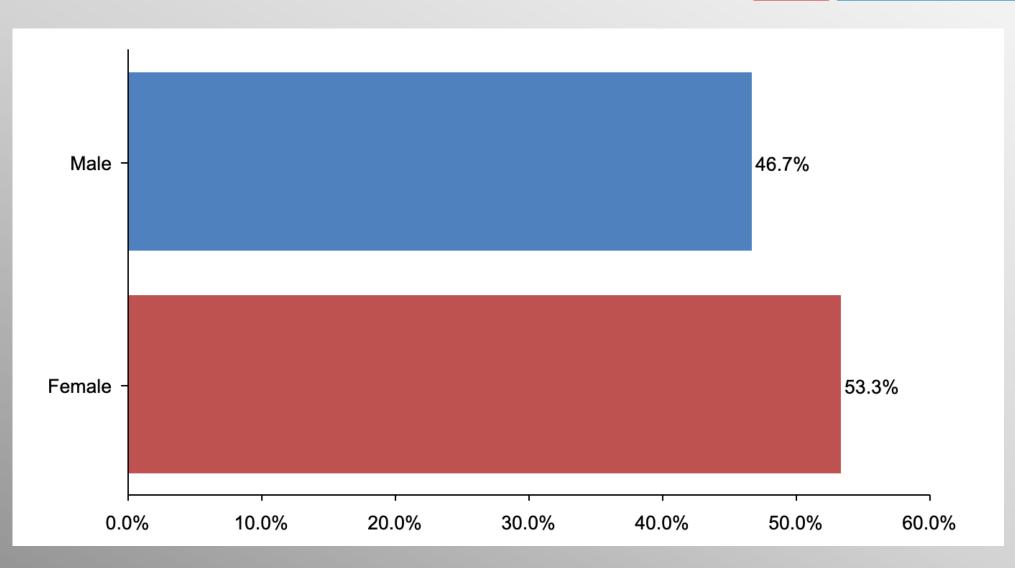




# **Gender Participation**







### Party Crosstabs

	Party						
	Total	No Party/Other					
Yes, I boycotted a company for taking progressive or woke public stances							
Column %	40.8%	68.4%	14.7%	40.7%			
Yes, I boycotted a company for taking conservative or MAGA public stances							
Column %	24.5%	5.5%	45.1%	20.4%			
No, I do not participate in boycotts							
Column %	34.7%	26.1%	40.2%	39.0%			

#### Party Crosstabs

	Party						
	Total Republican Democrat No Part						
Continue to promote political themes							
Column %	23.9%	5.8%	46.8%	19.7%			
Be neutral on the issue							
Column %	61.9%	81.8%	37.1%	66.2%			
Neither							
Column %	14.1%	12.3%	16.1%	14.1%			

### AgeGender Crosstabs

	Age						Gender		
	Total	18-24	25-34	35-44	45-64	65+	Total	Female	Male
Yes, I boycotted a company for taking progressive or woke public stances Column %	40.8%	45.8%	28.2%	33.7%	48.6%	37.3%	40.8%	38.7%	43.2%
Yes, I boycotted a company for taking conservative or MAGA public stances  Column %	24.5%	26.9%	32.0%	24.1%	19.0%	29.3%	24.5%	24.5%	24.5%
No, I do not participate in boycotts Column %	34.7%	27.3%	39.8%	42.2%	32.4%	33.5%	34.7%	36.7%	32.3%

#### AgeGender Crosstabs

	Age						Gender		
	Total	18-24	25-34	35-44	45-64	65+	Total	Female	Male
Continue to promote political themes Column %	23.9%	45.0%	30.2%	20.8%	21.5%	25.3%	23.9%	25.0%	22.9%
<b>Be neutral on the issue</b> Column %	61.9%	49.2%	45.2%	60.1%	68.4%	59.9%	61.9%	62.5%	61.3%
<b>Neither</b> Column %	14.1%	5.8%	24.6%	19.1%	10.1%	14.7%	14.1%	12.5%	15.8%

### Ethnicity Crosstabs

	Ethnicity							
	Total	Asian	Black	Hispanic	Other	White		
Yes, I boycotted a company for taking progressive or woke public stances  Column %	40.8%	23.7%	26.4%	41.9%	46.5%	44.0%		
Yes, I boycotted a company for taking conservative or MAGA public stances  Column %	24.5%	38.5%	22.9%	18.4%	27.2%	25.0%		
No, I do not participate in boycotts Column %	34.7%	37.8%	50.8%	39.7%	26.4%	31.0%		

#### **Ethnicity Crosstabs**

	Ethnicity								
	Total	Asian	Black	Hispanic	Other	White			
Continue to promote political themes Column %	23.9%	25.4%	30.1%	20.3%	19.4%	23.5%			
Be neutral on the issue Column %	61.9%	65.9%	42.9%	61.6%	68.3%	64.7%			
<b>Neither</b> Column %	14.1%	8.7%	27.0%	18.1%	12.3%	11.9%			