

The Lesson of Trafalgar:

Superior strategy, innovative tactics, and bold leadership can prevail even over larger numbers and greater resources.

Nationwide Issues Survey

June 2023

info@trf-grp.com thetrafalgargroup.org f The Trafalgar Group

Partnered with:



Nationwide Survey





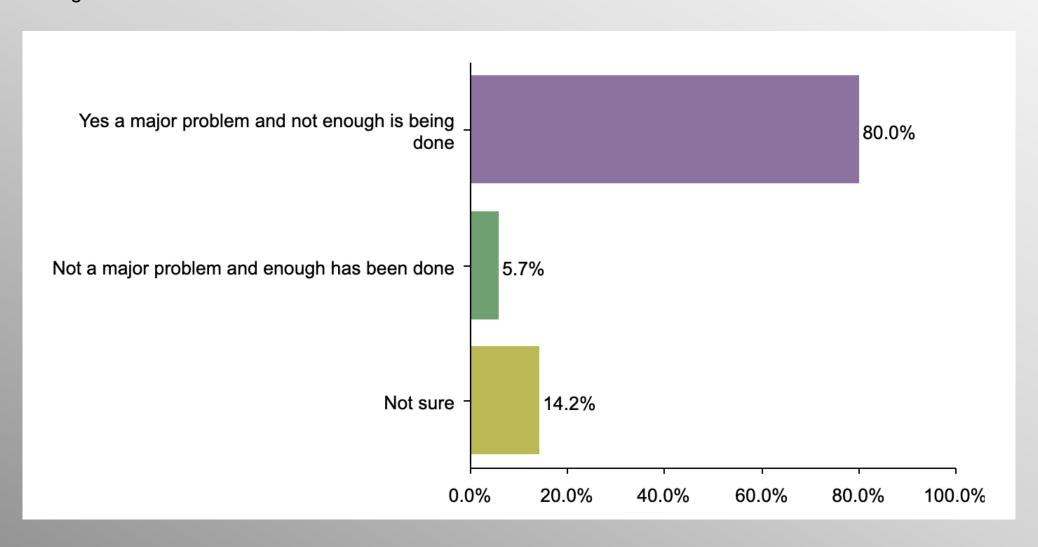
- Conducted 06/05/23 06/09/23
- 1088 Respondents
- Likely General Election Voters
- Response Rate: 1.45%
- Margin of Error: 2.9%
- Confidence: 95%
- Response Distribution: 50%
- Methodology: TheTrafalgarGroup.org/Polling-Methodology



Human Trafficking



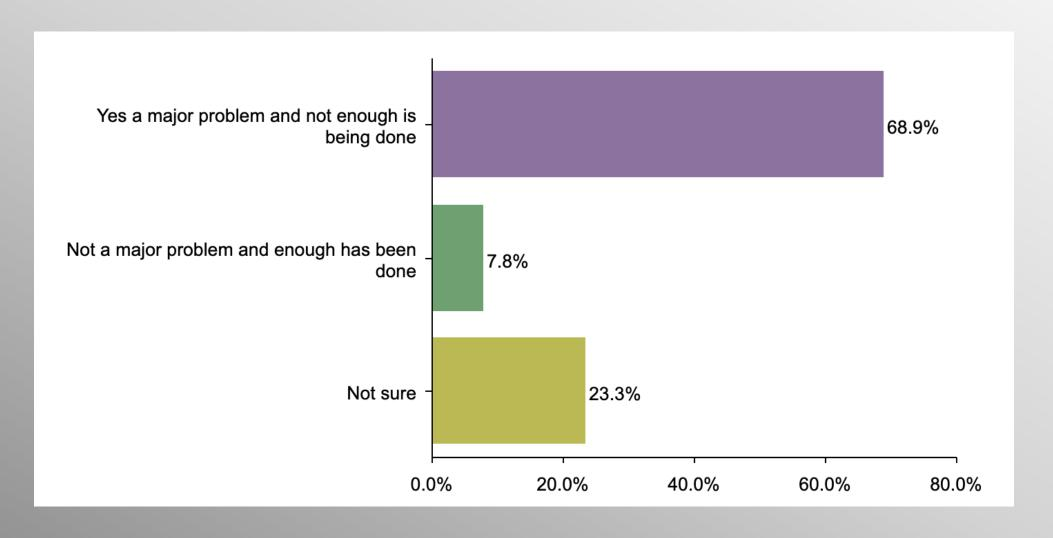




Human Trafficking (Democrat)



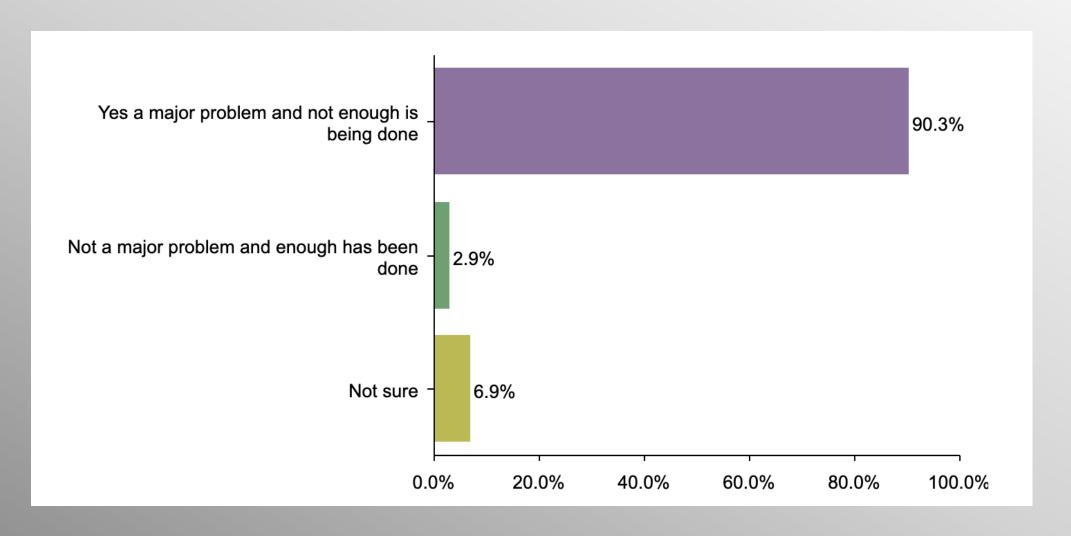




Human Trafficking (GOP)



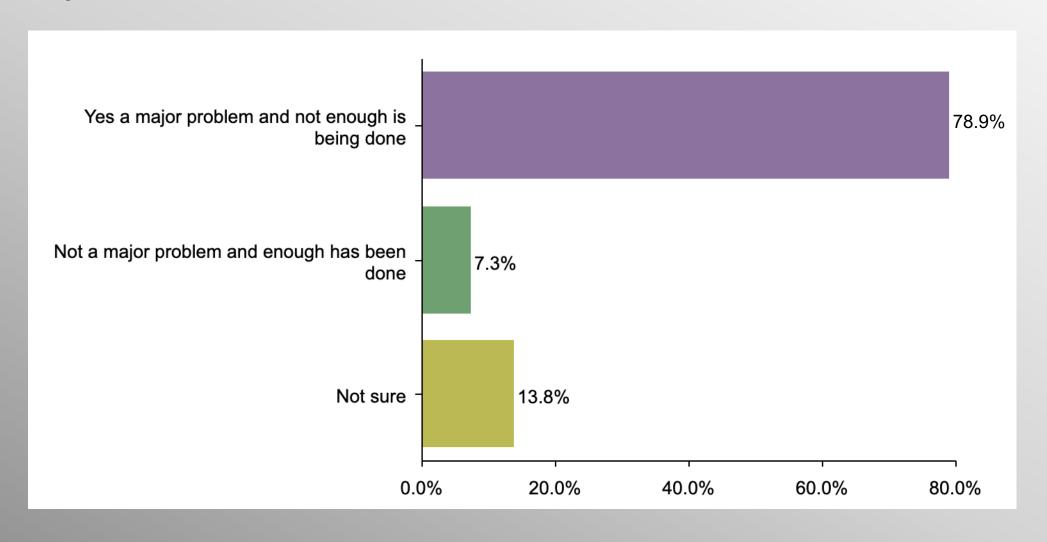




Human Trafficking (No Party/Other)



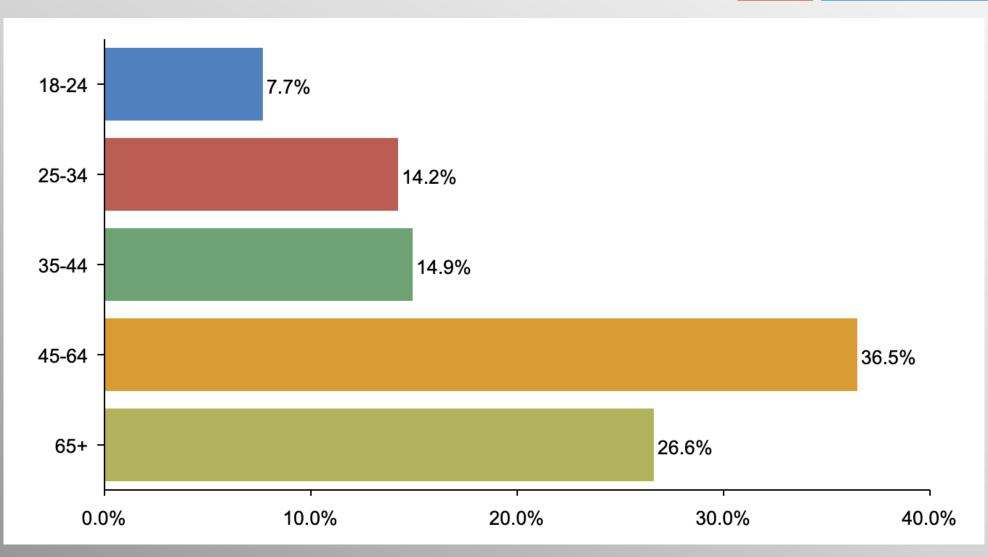




Age Participation



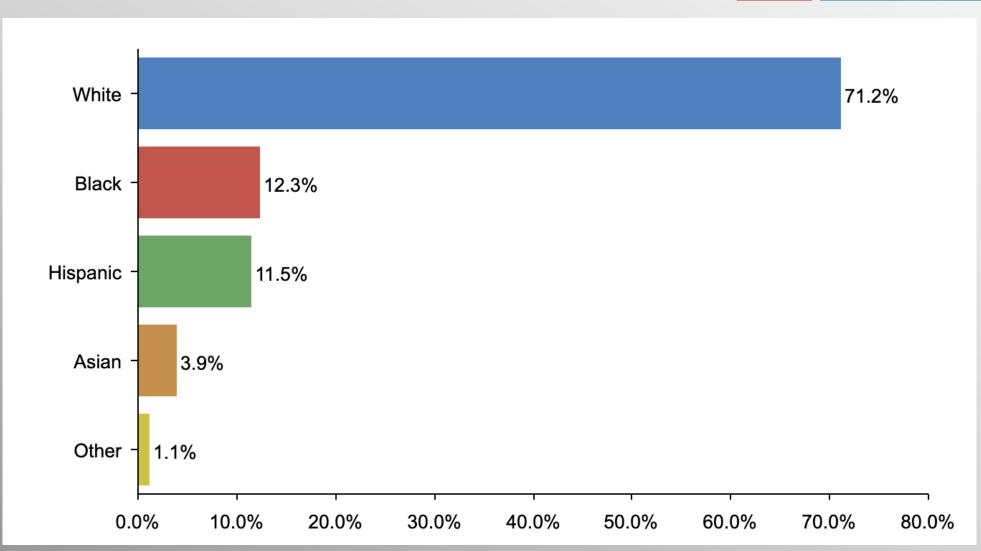




Ethnicity Participation



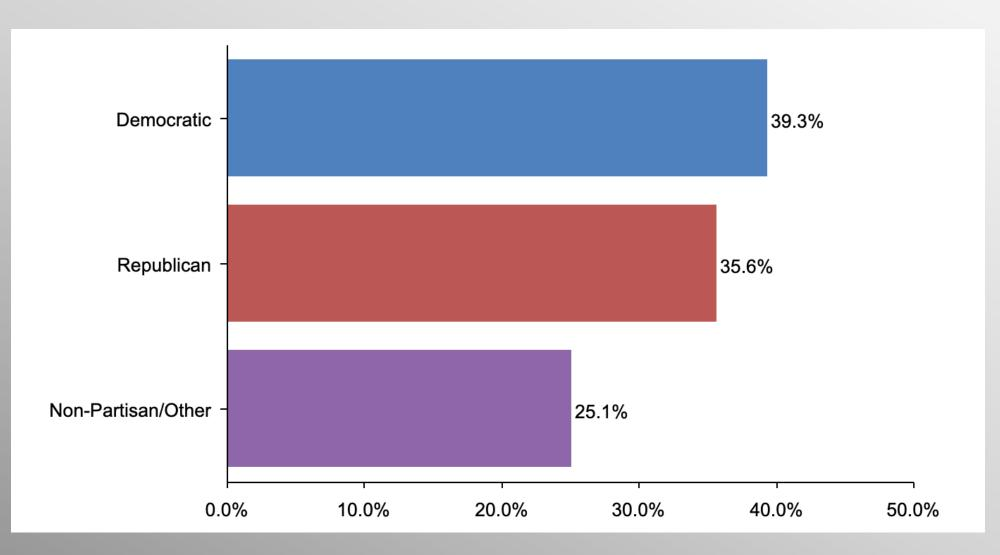




Party Participation



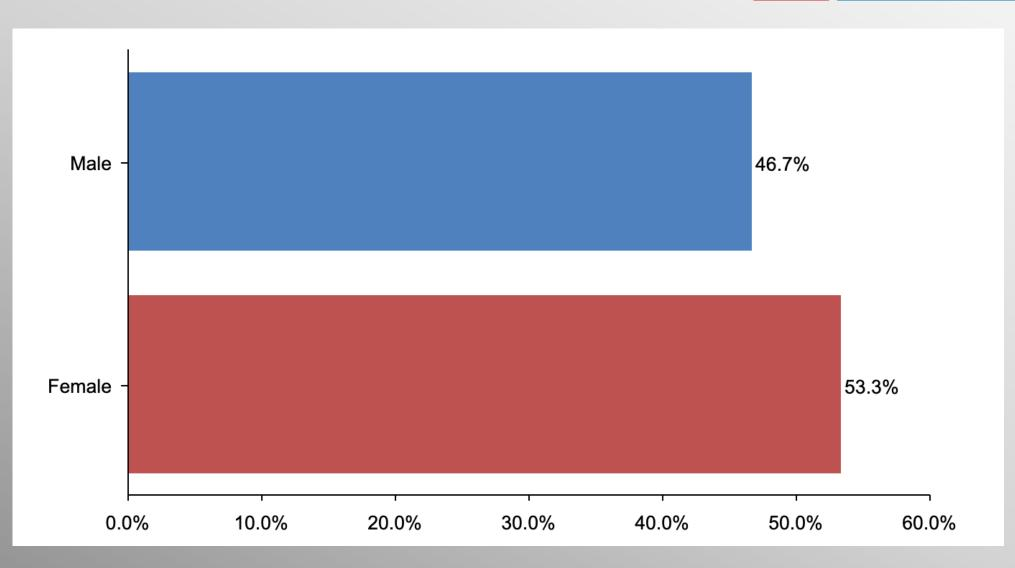




Gender Participation







Party Crosstabs

	Party					
	Total	Republican	Democrat	No Party/Other		
Yes a major problem and not enough is being done Column %	80.0%	90.3%	68.9%	78.9%		
Not a major problem and enough has been done						
Column %	5.7%	2.9%	7.8%	7.3%		
Not sure Column %	14.2%	6.9%	23.3%	13.8%		

AgeGender Crosstabs

	Age				Gender				
	Total	18-24	25-34	35-44	45-64	65+	Total	Female	Male
Yes a major problem and not enough is being done Column %	80.0%	94.8%	80.6%	80.2%	80.7%	77.7%	80.0%	87.4%	72.3%
Not a major problem and enough has been done Column %	5.7%	0.0%	5.5%	5.2%	6.4%	5.5%	5.7%	3.2%	8.4%
Not sure Column %	14.2%	5.2%	13.9%	14.7%	12.9%	16.8%	14.2%	9.3%	19.4%

Ethnicity Crosstabs

	Ethnicity							
	Total	Asian	Black	Hispanic	Other	White		
Yes a major problem and not enough is being done Column %	80.0%	79.3%	82.4%	75.9%	85.1%	80.1%		
Not a major problem and enough has been done Column %	5.7%	10.0%	8.4%	7.7%	0.0%	5.0%		
Not sure Column %	14.2%	10.8%	9.2%	16.4%	14.9%	14.9%		