

The Lesson of Trafalgar:

Superior strategy, innovative tactics, and bold leadership can prevail even over larger numbers and greater resources.

info@trf-grp.com thetrafalgargroup.org The Trafalgar Group

Iowa GOP Presidential Caucus Tracking Poll

January 2024

In partnership with:



IA GOP Caucus Survey





- Conducted 01/12/24 01/14/23
- 1092 Respondents
- Likely GOP Presidential Caucus Voters
- Response Rate: 2.18%
- Margin of Error: 2.9%
- Confidence: 95%
- Response Distribution: 50%
- Methodology: TheTrafalgarGroup.org/Polling-Methodology

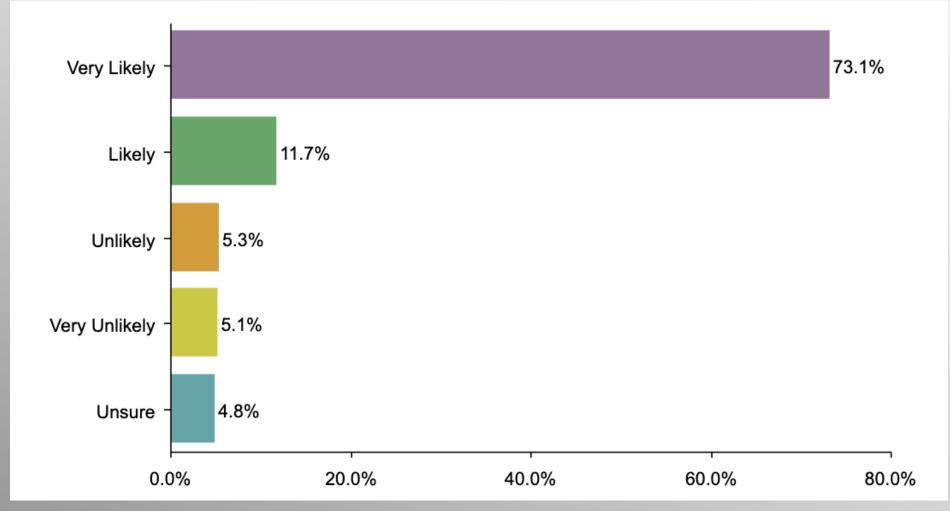


GOP Pres Caucus Voting Likelihood



How likely are you to vote in the 2024 Republican Caucus?? (Note: Starting list only comprised of likely GOP Caucus Voters)



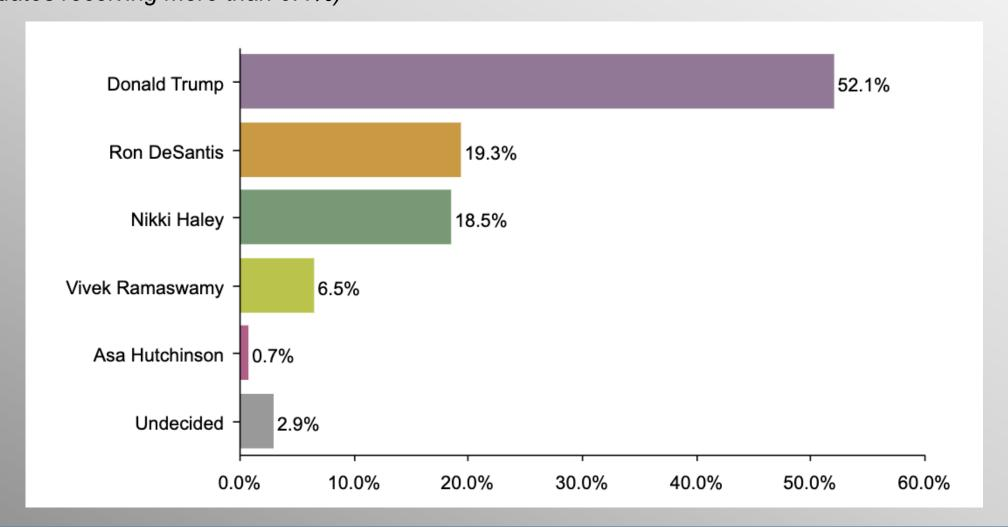


IA GOP Caucus Ballot



If the 2024 Republican Caucus were tomorrow, who would you most likely support for President? (People who answered they are likely to vote, only includes candidates receiving more than 0.4%)

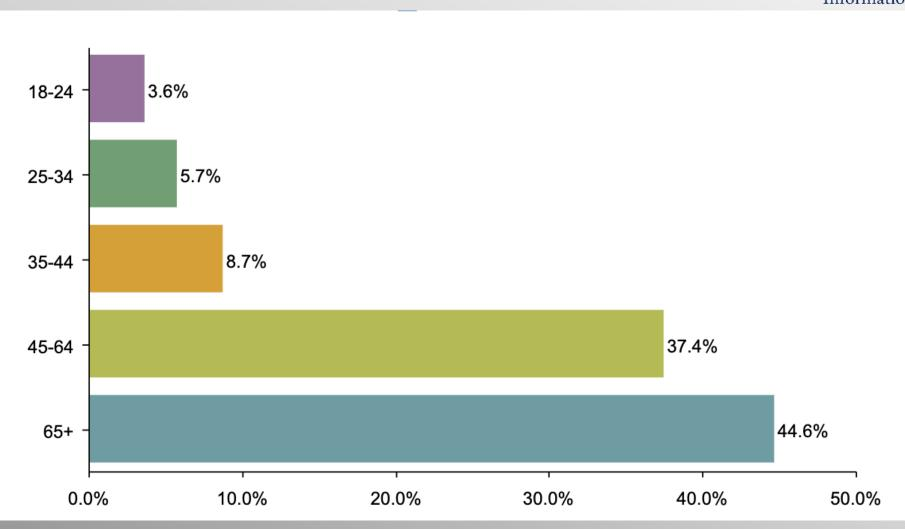




Age Participation



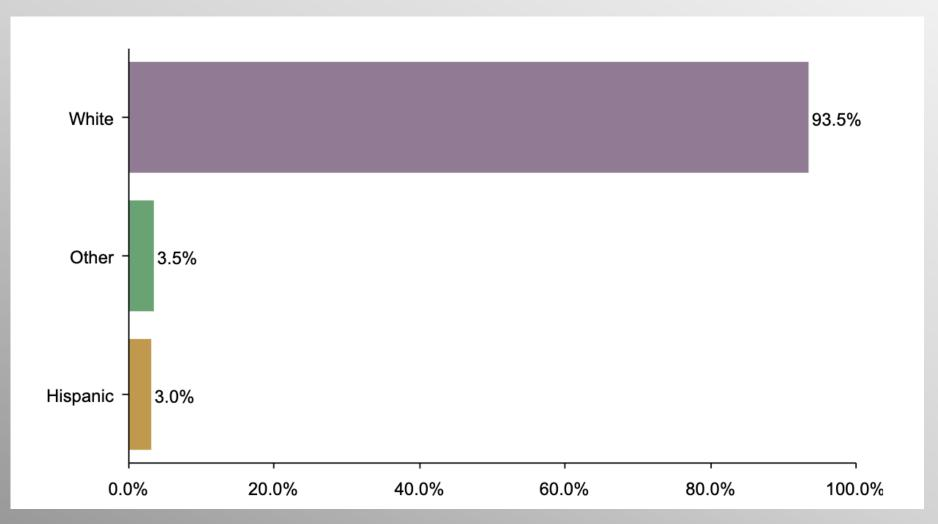




Ethnicity Participation







Gender Participation





